

global communications and power at the speed of light...


# ANNUAL REPORT AND PROXY











2005

#### TO OUR SHAREHOLDERS:

#### Fiscal 2005 was a successful and productive growth year for EMCORE.

We significantly exceeded our revenue objectives, expanding the business by more than 37% over last year. We also continued our efforts to streamline operations and focus on bottom-line profitability. As a result, we attained our goal of dramatically improving gross margins, and achieved positive cash flows from operations in the September 30 fiscal quarter. We expect these growth trends to continue in Fiscal 2006, as accelerating demand for our products has increased year-end sales backlog by 40% to over \$40 million.

Through the careful combination of profitable growth, selective acquisitions, and effective cost management, we expect to continue the positive trends of Fiscal 2005.

#### **Enabling Communications At Every Level**

EMCORE's leading-edge technologies enable video, voice, and data communications over every modern transmission modality: copper, hybrid fiber/coax (HFC), fiber, satellite, and wireless. By leveraging our broad compound semiconductor expertise to provide cost-effective components and subsystems, we are focused on six key markets:

- High-speed Fiber Optics for Telephony and Internet Networks
- High-speed Fiber Optics for Large Enterprise Data Communications, Super Computing, and Storage Area Networks
- Next-generation Cable TV and Fiber-to-the-Premise "Triple Play" Networks
- Satellite Communications, in Space and on the Ground
- Advanced Transistors and Amplifiers Used in High-Bandwidth Wireless Communications Systems, such as WiMAX and Wi-Fi Internet access and 3G mobile handsets and PDA devices
- Solid State Lighting for Specialty and Commercial Illumination

Through our GELcore joint venture, EMCORE also plays a vital role in providing next-generation High-Brightness LED products and solutions to the general and specialty illumination markets.

#### Fiscal 2005 Financial Results and Other Major Events

EMCORE's consolidated revenues in Fiscal 2005 were \$127.6 million, an increase of 37% over the prior year. Gross profit increased to \$20.9 million in Fiscal 2005, an 8 percentage point improvement over Fiscal 2004. And our cash and marketable securities as of September 30 was \$40.2 million, increasing \$4 million in the fourth quarter.

Given a strong emphasis on cost controls and operational efficiencies, we were able to reduce operating expenses as a percentage of revenue to 33% in Fiscal 2005 (down from 49% in Fiscal 2004 and 64% in Fiscal 2003). Indeed, such expenses declined on a real basis by nearly \$3 million over the prior year.

Looking across the Company, we continued our leadership of the 10G Ethernet space, acquired JDSU's CATV business and privately-held Phasebridge to expand our premier positions in CATV and Specialty

fiber products, and launched our next-generation FTTP triplexer product. We also won several major satellite programs, and increased our 3G wireless and base station materials sales by over 50%.

In September 2005, we entered into a \$20 million Non-Recourse Receivables Purchase Agreement, and in November 2005, we exchanged \$14.4 million (or 91%) of our remaining May 2006 Convertible Notes for \$16.6 million of newly issued May 2011 Convertible Notes. These transactions preserve our cash reserves for other productive uses and improve our cash management.

#### Strategic Goals for Fiscal 2006

Our primary objectives for the coming year are: to achieve positive operating income by the middle of Fiscal 2006 and positive net income by the end of Fiscal 2006; to extend our satellite photovoltaics technology to terrestrial solar power markets; to continue our successful growth in digital fiber optics products and technologies; and to expand our defense and government markets activities across all operating segments.

We are operationally focused on driving profitable revenue growth based on our existing product lines, developing or acquiring next-generation technologies and high-margin products for our strategic markets, and continuing our business optimization efforts to manage costs and enhance productivity. While achieving 20-30% annual top-line growth, we will target reductions of over \$10 million in COGS through material cost reductions, overseas contract manufacturing labor, and product design improvements.

We are well positioned in each of our core product markets, and foresee continued improvement in fundamentals across all segments. Our success will be recognized by enhancing product margins and maintaining operational discipline during this strong expansion period.

Sincerely yours,

Thomas Russell, Ph.D Chairman

Reuben F. Richards, Jr. CEO and President

Sento 7 Foland I



# **UNITED STATES** SECURITIES AND EXCHANGE COMMISSION

Washington, D.C. 20549

# FORM 10-K

# **☒** ANNUAL REPORT PURSUANT TO SECTION 13 OR 15(d) OF THE SECURITIES EXCHANGE ACT OF 1934

For the fiscal year ended: September 30, 2005

# □ TRANSITION REPORT PURSUANT TO SECTION 13 OR 15(d) OF THE SECURITIES EXCHANGE ACT OF 1934

For the transition period from \_\_\_\_\_ to \_

Commission File Number: 0-22175



# **EMCORE** Corporation

(Exact name of registrant as specified in its charter)

#### **NEW JERSEY**

22-2746503

(State or other jurisdiction of incorporation or organization)

(I.R.S. Employer Identification No.)

#### 145 Belmont Drive, Somerset, NJ 08873

(Address of principal executive offices, including zip code)

(732) 271-9090

(Registrant's telephone number, including area code)

Securities registered pursuant to Section 12(b) of the Act: None

Securities registered pursuant to Section 12(g) of the Act: Common Stock, No Par Value

Indicate by check mark if the registrant is a well-known seasoned issuer, as defined in Rule 405 of the Securities Act.

☐ Yes 区 No

Indicate by check mark if the registrant is not required to file reports pursuant to Section 13 or 15(d) of the Act.

☐ Yes 区 No

Indicate by check mark whether the registrant (1) has filed all reports required to be filed by Section 13 or 15(d) of the Securities Exchange Act of 1934 during the preceding 12 months (or for such shorter period that the registrant was required to file such reports), and (2) has been subject to such filing requirements for the past 90 days.

ĭ Yes □ No

Indicate by check mark if disclosure of delinquent filers pursuant to Item 405 of Regulation S-K is not contained herein, and will not be contained, to the best of the registrant's knowledge, in definitive proxy or information statements incorporated by reference in Part III of this Form 10-K or any amendment to this Form 10-K. □

Indicate by check	mark whether the registrant is an accelerated filer (as defined in Rule 12b-2 of the Act) $\square$ No
Indicate by check  ☐ Yes	mark whether the registrant is a shell company (as defined in Rule 12b-2 of the Act). ⊠ No

The aggregate market value of common stock held by non-affiliates of the registrant as of March 31, 2005 (the last business day of the registrant's most recently completed second fiscal quarter) was approximately \$123,924,639, based on the closing sale price of \$3.37 per share of common stock as reported on the NASDAQ National Market.

The number of shares outstanding of the registrant's no par value common stock as of December 2, 2005 was 48,243,280.

# DOCUMENTS INCORPORATED BY REFERENCE

Portions of the Definitive Proxy Statement to be delivered to shareholders in connection with the Annual Meeting of Shareholders to be held February 13, 2006 are incorporated by reference in Part III.

# EMCORE Corporation Form 10-K for the Fiscal Year Ended September 30, 2005

# **INDEX**

Part I	
Item 1.	Business
Item 2.	Properties
Item 3.	Legal Proceedings
Item 4.	Submission of Matters to a Vote of Security Holders
<u>Part II</u>	
Item 5.	Market for Registrant's Common Equity, Related Stockholder Matters, and Issuer Purchases of Equity Securities
Item 6.	Selected Financial Data
Item 7.	Management's Discussion and Analysis of Financial Condition and
item 7.	Results of Operation
Item 7A.	Quantitative and Qualitative Disclosures About Market Risk
Item 8.	Financial Statements and Supplementary Data
	Consolidated Statements of Operations for the fiscal years ended
	September 30, 2005, 2004, and 2003
	Consolidated Balance Sheets as of September 30, 2005 and 2004
	Consolidated Statements of Shareholders' Equity for the fiscal years ended
	September 30, 2005, 2004, and 2003
	Consolidated Statements of Cash Flows for the fiscal years ended
	September 30, 2005, 2004, and 2003
	Notes to Consolidated Financial Statements
	Report of Independent Registered Public Accounting Firm.
Item 9.	Changes in and Disagreements with Accountants on Accounting and
	Financial Disclosure
Item 9A.	Controls and Procedures
Item 9B.	Other Information
<u>Part III</u>	
Item 10.	Directors and Executive Officers of the Registrant
Item 11.	Executive Compensation
Item 12.	Security Ownership of Certain Beneficial Owners and Management and Related Stockholder Matters
Item 13.	Certain Relationships and Related Transactions
Item 14.	Principal Accounting Fees and Services
Part IV	
Item 15.	Exhibits, Financial Statement Schedules.
	SIGNATURES

#### Forward-Looking Statements

This Annual Report on Form 10-K includes forward-looking statements within the meaning of Section 27A of the Securities Act of 1933, as amended, and Section 21E of the Exchange Act of 1934. These forward-looking statements are based largely on our current expectations and projections about future events and financial trends affecting the financial condition of our business. These forward-looking statements may be identified by the use of terms and phrases such as "expects", "anticipates", "intends", "plans", believes", "estimates", "targets", "can", "may", "could", "will", and variations of these terms and similar phrases. Management cautions that these forward-looking statements are subject to business, economic, and other risks and uncertainties, both known and unknown, that may cause actual results to be materially different from those discussed in these forward-looking statements. Factors that could contribute to these differences include, but are not limited to, those discussed under "Risk Factors", "Forward-Looking Statements", and elsewhere in this Report. The cautionary statements made in this Report should be read as being applicable to all forward-looking statements wherever they appear in this Report. This discussion should be read in conjunction with the consolidated financial statements, including the related footnotes.

These forward-looking statements include, without limitation, any and all statements or implications regarding:

- The ability of EMCORE Corporation (EMCORE) to remain competitive and a leader in its industry and the future growth of the company, the industry, and the economy in general;
- Difficulties in integrating recent or future acquisitions into our operations;
- The expected level and timing of benefits to EMCORE from on-going cost reduction efforts, including (i) expected cost reductions and their impact on our financial performance, (ii) our continued leadership in technology and manufacturing in its markets, and (iii) our belief that the cost reduction efforts will not impact product development or manufacturing execution;
- Expected improvements in our product and technology development programs;
- Whether our products will (i) be successfully introduced or marketed, (ii) be qualified and purchased by our customers, or (iii) perform to any particular specifications or performance or reliability standards; and/or
- Guidance provided by EMCORE regarding our expected financial performance in current or future periods, including, without limitation, with respect to anticipated revenues, income, or cash flows for any period in fiscal 2006 and subsequent periods.

These forward-looking statements involve risks and uncertainties that could cause actual results to differ materially from those projected, including without limitation, the following:

- EMCORE's cost reduction efforts may not be successful in achieving their expected benefits, or may negatively impact our operations;
- The failure of our products (i) to perform as expected without material defects, (ii) to be manufactured at acceptable volumes, yields, and cost, (iii) to be qualified and accepted by our customers, and (iv) to successfully compete with products offered by our competitors; and/or
- Other risks and uncertainties described in EMCORE's filings with the Securities and Exchange Commission (SEC) (including under the heading "Risk Factors" in this Annual Report on Form 10-K) such as: cancellations, rescheduling, or delays in product shipments; manufacturing capacity constraints; lengthy sales and qualification cycles; difficulties in the production process; changes in semiconductor industry growth; increased competition; delays in developing and commercializing new products; and other factors.

Neither management nor any other person assumes responsibility for the accuracy and completeness of the forward-looking statements. Forward-looking statements are made only as of the date of this Report and subsequent facts or circumstances may contradict, obviate, undermine, or otherwise fail to support or substantiate such statements. We assume no obligation to update the matters discussed in this Annual Report on Form 10-K to conform such statements to actual results or to changes in our expectations, except as required by applicable law or regulation.

#### PART I

#### **ITEM 1. BUSINESS**

For specific information about our company, our products or the markets we serve, please visit our website at http://www.emcore.com. The information on EMCORE's website is not incorporated by reference into and is not made a part of this report. All of our SEC filings available on our website are accessible free of charge.

#### **Company Overview**

EMCORE Corporation (EMCORE), a New Jersey corporation established in 1984, offers a broad portfolio of compound semiconductor-based components and subsystems for the broadband, fiber optic, satellite, solar and wireless communications markets. EMCORE has three operating segments: Fiber Optics, Photovoltaics, and Electronic Materials and Devices. Our integrated solutions philosophy embodies state-of-the-art technology, material science expertise, and a shared vision of our customer's goals and objectives to be leaders in the transport of video, voice and data over copper, hybrid fiber/coax (HFC), fiber, satellite, and wireless networks.

EMCORE's solutions include: optical components and subsystems for fiber-to-the-premise, cable television, and high speed data and telecommunications networks; solar cells, solar panels, and fiber optic ground station links for global satellite communications; and RF transistor materials for high bandwidth wireless communications systems, such as WiMAX and Wi-Fi Internet access and 3G mobile handsets and PDA devices.

Through its joint venture participation in GELcore, LLC, EMCORE plays a vital role in developing and commercializing next-generation High-Brightness LED technology for use in the general and specialty illumination markets.

# **Industry Overview**

Advances in information technologies have created a growing need for efficient and high-performance electronic and optoelectronic systems that operate at very high frequencies, emit and detect light, provide higher transmission rates with increased storage capacities, and can be produced cost-effectively in commercial volumes. To meet these needs, we develop and manufacture components and subsystems that incorporate our internally produced compound semiconductor materials. Our products have several advantages over traditional silicon devices including higher operating speeds, lower power consumption, reduced noise and distortion, higher temperature performance, light emitting properties, higher detection efficiency, and higher light emission efficiency. In fiscal 2005, we offered innovative products, categorized into three segments, "Fiber Optics," "Photovoltaics," and "Electronic Materials and Devices." Collectively, these products and the products offered by our joint venture, GELcore, serve the communications, cable television, defense and homeland security, satellite and terrestrial power, wireless, and lighting and illumination markets.

# **EMCORE's Operating Segments**

#### Fiber Optics

EMCORE's Fiber Optics segment provides optical components, subsystems and systems that enable the transmission of video, voice and data over high-capacity fiber optic cables. Our products enable information that is encoded on light signals to be transmitted, routed (switched), and received in communication systems. EMCORE's Fiber Optics segment serves the cable television (CATV), fiber-to-the-premise (FTTP), telecommunications, data and satellite communications, storage area network and, increasingly, the defense and homeland security markets.

Over the past several years, communications networks have experienced dramatic growth in data transmission traffic due to worldwide Internet access, e-mail, and e-commerce. As Internet content expands to include full motion video ondemand, HDTV, multi-channel high quality audio, online video conferencing, image transfer, online multi-player gaming, and other broadband applications, the delivery of such data will place a greater demand on available bandwidth and require the support of higher capacity networks. The bulk of this traffic, which continues to grow at a very high rate, is already routed through the optical networking infrastructure used by local and long distance carriers, as well as Internet service providers. Optical fiber offers substantially greater bandwidth capacity, is less error prone, and is easier to administer than older copper wire technologies. As greater bandwidth capability is delivered closer to the end user, increased demand for higher content, real-time, interactive visual and audio content is expected. We believe that EMCORE is well positioned to benefit from the continued deployment of these higher capacity fiber optic networks.

Cable Television (CATV) and Fiber-to-the-premise (FTTP) Networks - The communications industry in which we participate in continues to be dynamic. The driving factor is the competitive environment that exists between cable operators, telephone companies, and satellite and wireless service providers. Each are rapidly investing capital to deploy a converging multi-service network capable of delivering "triple play services", i.e. digitalized video, voice and data content, bundled as a service provided by a single communication provider.

As a market leader in radio frequency (RF) transmission over fiber products for the CATV industry, EMCORE enables cable companies to offer multiple forms of communications to meet the expanding demand for high-speed Internet, on-demand and interactive video, and other new services (such as HDTV and VOIP). Television is also undergoing a major transformation, as the US government requires television stations to broadcast exclusively in digital format, abandoning the analog format used for decades. Although the transition date for digital transmissions is not expected for several years, the build-out of these television networks has already begun. To support the telephone companies plan to offer competing video, voice and data services through the deployment of new fiber-based systems, EMCORE has developed and maintains customer qualified FTTP components and subsystem products. Our CATV and FTTP products include broadcast analog and digital fiber optic transmitters, quadrature amplitude modulation (QAM) transmitters, video receivers, and passive optical network (PON) transceivers.

As part of our strategy, we are committed to identifying strategic opportunities that either compliment or broaden our markets. In May 2005, EMCORE acquired the analog CATV and RF over fiber specialty businesses from JDS Uniphase Corporation (JDSU). This acquisition is expected to 1) solidify our leadership position in the CATV marketplace; 2) offer an optimal path to higher volume with improved overall product margins; and 3) expand our product line offering while broadening our customer base in the CATV market segment.

Telecommunications Networks - Our state-of-the-art optical components and modules enable high-speed (up to an aggregate 40 gigabits per second or Gb/s) optical interconnections that drive architectures in next-generation carrier class switching and routing networks. Our parallel optical modules facilitate high channel count optical interconnects in multi-shelf central office equipment. These systems sit in the network core and in key metro nodes of voice telephony and Internet infrastructures, and are highly expandable with pay-as-you-grow capacity scaling. EMCORE is a leader in providing optical modules to the telecom equipment market area with its most comprehensive parallel optical transceiver product family, including 12-lane SNAP-12<sup>TM</sup>, OptoCube<sup>TM</sup>, 4-lane QuadLink<sup>TM</sup> and SmartLink<sup>TM</sup> transceivers. In addition, EMCORE provides the telecom industry with distributed feedback (DFB) lasers, p-type, intrinsic, and n-type semiconductor material (PIN) and avalanche photodetector (APD) components, in various packages, for OC-48 and OC-192 applications.

**Data Communications Networks** - EMCORE's leading-edge optical components and modules for data applications include 10G Ethernet LX4, 10G Ethernet EX4, 10G Ethernet CX4, and SmartLink<sup>TM</sup> transceivers. These modules support 10G Ethernet, optical Infiniband, and parallel optical interconnects for enterprise Ethernet, metro Ethernet and high performance computing (HPC), also called "super computing" applications. These high-speed modules enable switch-to-switch, router-to-router, and server-to-server backbone connections at aggregate speeds of 10G and above. Pluggable LX4 modules in X2 or XENPAK form factors provide a "pay-as-you-populate" cost structure during installation. The LX4 module can transmit data over both multi-mode and single-mode optical fiber, enabling transmission of optical 10G Ethernet signals over 300 meters of legacy multi-mode fiber or 10km of single-mode fiber. The EX4 extends optical span lengths to over 1km of multi-mode and 40km of single-mode fiber. CX4 modules similarly allow the cost-effective transmission of Ethernet signals over legacy copper cable. EMCORE's parallel optical modules also are used in switched bus architectures that are needed for next-generation blade servers, clustered and grid interconnected servers, super computers and network-attached storage.

**Satellite Communications Networks -** EMCORE manufactures satellite communications fiber optics products, including transmitters, receivers, subsystem, and systems, that transport wideband microwave signals between satellite hub equipment and antenna dishes.

**Storage Area Networks -** Our optical components also are used in the high-end data storage market, and include high-speed, 850 nm vertical cavity surface emitting lasers (VCSELs) and PIN photodiode components, and 10G transmit and receive optical subassemblies (TOSAs/ROSAs). In the future, EMCORE anticipates selling our integrated pluggable X2 or XENPAK form factor modules into the emerging 10G FibreChannel segment. These products provide optical interfaces for switches and storage systems used in large enterprise mission-critical applications, such as inventory control or financial systems.

**Defense and Homeland Security** - Leveraging its expertise in high frequency RF module design, EMCORE offers a suite of ruggedized products intended for the government and defense markets. EMCORE's specialty fiber products include fiber optic gyro components used in precision guidance munitions; RF fiber optic link components for towed decoy systems and phased array radar antennas; RF over fiber links for device remoting and optical networks; and emerging applications such as RF photonic systems.

#### **Photovoltaics**

EMCORE serves the global satellite communications market by providing advanced solar cell products and solar panels. Compound semiconductor solar cells are used to power satellites because they are more resistant to radiation levels in space and convert substantially more power from light, consequently weighing less per unit of power than silicon-based solar cells. These characteristics increase satellite useful life, increase payload capacity, and reduce launch costs. EMCORE's Photovoltaics segment designs and manufactures multi-junction compound semiconductor solar cells for both commercial and military satellite applications. We currently manufacture and sell one of the most efficient and reliable, radiation resistant advanced triple-junction solar cells in the world, with an average "beginning of life" efficiency of 27.5%. EMCORE is also the only manufacturer to supply true monolithic bypass diodes, for shadow protection, utilizing several EMCORE patented methods. A satellite's broadcast success and corresponding revenue depend on its power efficiency and its capacity to transmit data.

EMCORE also provides covered interconnect cells (CICs) and solar panel lay-down services, giving us the capacity to manufacture complete solar panels. We can provide satellite manufacturers with proven integrated satellite power solutions that considerably improve satellite economics. Satellite manufacturers and solar array integrators rely on EMCORE to meet their satellite power needs with our proven flight heritage. Through well-established partnerships with major satellite manufacturers and a proven manufacturing process, we play a vital role in the evolution of satellite communications around the world.

EMCORE is adapting its high efficiency solar cell product for terrestrial applications. Intended for use with solar concentrator systems, these cells have already been measured at 35% efficiency and further improvements are anticipated. We believe that these systems will be competitive with silicon technologies because they are more efficient than silicon and, therefore, benefit more from concentration than silicon. With energy prices at all time highs, the demand for alternative energy sources continues to gain momentum. The terrestrial solar cell market is currently estimated at \$7 billion, growing at a 28% CAGR, and is expected to reach \$30 billion by 2010, according to CSLA Asia-Pacific Markets. EMCORE is working with several concentrator systems manufacturers to develop system elements for this product line.

In April 2005, EMCORE announced plans to consolidate solar panel operations into a state-of-the-art facility located in Albuquerque, New Mexico. The establishment of a modern solar panel manufacturing facility, adjacent to the Albuquerque solar cell fabrication operations, should enable superior consistency, as well as reduced manufacturing costs. The synergy of these operations located on one site is expected to provide the highest quality, highest reliability, and most cost-effective solar components to surpass current technologies and offerings. EMCORE will ensure that the space qualification of this facility is commensurate with the heritage of its existing solar panel operation located in City of Industry, California. Production operations at the California solar panel facility will be discontinued during fiscal 2006 and completely closed by March 2007. By consolidating operations into a single location, EMCORE Photovoltaics expects to realize annual cost savings in fiscal 2007 and beyond, which will enable us to better compete in the terrestrial and space power markets.

# **Electronic Materials and Devices**

EMCORE's RF materials are compound semiconductor materials used in wireless communications. These materials have a broader bandwidth and superior performance at higher frequencies compared to silicon-based materials. EMCORE's Electronic Materials and Devices (EMD) segment currently produces both GaAs and GaN based transistor wafers. For GaAs materials, EMD produces 4-inch and 6-inch wafers for three different applications: InGaP hetero-junction bipolar transistors (HBTs), pseudomorphic high electron mobility transistor wafers (pHEMTs), and enhancement-mode pHEMT transistor wafers (E-modes). These materials are used for power amplifiers and switches in GSM, CDMA multiband wireless handsets, WiMAX, Wi-Fi, broadband, cellular handsets, and in wireless LAN applications. InGaP HBT materials provide higher linearity, higher power-added efficiency, as well as greater reliability than first generation AlGaAs HBT technologies. For GaN materials, EMD produces 2-inch, 3-inch, and 4-inch AlGaN/GaN HEMT materials. These materials are designed to meet future wireless base station infrastructure requirements for higher power and frequency, along with temperature operation at industry leading efficiencies. Recently, EMCORE has also combined into a single RF structure, InGaP HBT and pHEMT materials (combinational materials). We believe that our ability to produce high volumes of RF materials at a low cost will encourage their adoption in new applications and products.

EMCORE continues to work closely with its customers to develop next-generation technology to help them achieve their product roadmap objectives. In fiscal 2005, EMCORE started production of integrated HBT and pHEMT materials. The combination of these two devices in a single epi structure consolidates the processing requirement for EMCORE's customers. Additionally, the close integration of these devices enables our customers to increase the efficiency and performance of the devices by incorporating improved power control, better linearity and smaller size. Anadigics, Inc., a leading supplier of wireless and broadband solutions, announced that it had selected EMCORE to be their primary supplier for all their RF materials. EMCORE also works closely with and supplies advanced materials to several other industry leaders.

EMCORE supports GaN development projects through participation in government DARPA programs centered on wide bandgap communication and radar systems. EMCORE has secured several long-term contracts to provide critical GaN HEMT epitaxial materials to industry leading device, component, and system manufactures. EMCORE anticipates converting these DARPA sponsored programs into long-term commercial business at the conclusion of the existing contracts.

#### Joint Venture - GELcore

In January 1999, General Electric Lighting and EMCORE formed GELcore, a joint venture to address the solid-state lighting market with high brightness light emitting diode-based (HB-LED) lighting systems. HB-LEDs are solid-state compound semiconductor devices that emit light. They are used in miniature packages in everyday applications, including commercial displays, transportation, general and specialty illumination, computers, and other consumer electronics. HB-LEDs offer substantial advantages over small incandescent bulbs, including longer life, lower maintenance costs and energy consumption, and smaller space requirements. Groups of HB-LEDs can make up single or full-color electronic displays. Presently, HB-LED chips are used for backlighting applications, including wireless handsets, cellular handsets, computer monitors, and automotive dashboard lighting. In addition, they are used in consumer products, office equipment, full color displays, neon and fluorescent replacements, message advertising, informational signs, landscape lighting, and traffic signals. While growing its business in commercial applications, GELcore is focused on the general illumination market as its ultimate goal.


General Electric Lighting and EMCORE have agreed that this joint venture will be the exclusive vehicle for each party's participation in solid-state lighting. EMCORE has a 49% non-controlling interest in the GELcore venture. GELcore combines EMCORE's materials science and device design expertise with General Electric Lighting's brand name recognition, phosphor technology, and extensive marketing and distribution capabilities. EMCORE participates in the development and commercialization of next-generation LED technology for use in the general and specialty illumination markets. GELcore's products include traffic lights, channel letters, and other signage and display products that incorporate HB-LEDs. In the near term, GELcore expects to deploy its HB-LED products in the commercial and industrial markets, including medical, aerospace, commercial refrigeration, transportation, appliance, and general and specialty illumination applications. GELcore's operating results are accounted for using the equity method of accounting and its financial reporting is on a calendar year basis. Since its inception, GELcore has had a compound annual revenue growth rate of 23%, with calendar 2004 revenue totaling \$68.0 million. EMCORE expects that GELcore's calendar 2005 revenue will approximate \$80.0 million.

HB-LEDs have the potential to significantly reduce overall U.S. lighting energy consumption. Energy savings to date from HB-LEDs have been estimated to exceed the power produced from one large electric power plant -- more than 8 billion kilowatt-hours. If solid-state lighting achieves anticipated price and performance targets, over the next two decades U.S. lighting energy consumption could be reduced by over 30 percent. HB-LED traffic signals use only 10 percent of the electricity consumed by the incandescent lamps they replace. Moreover, LED signals last several times longer, allowing for additional savings through reduced maintenance costs. HB-LEDs also have made inroads into mobile applications, such as brake and signal lights on trucks, buses, and automobiles. In 2002, an estimated 41 million gallons of gasoline and 142 million gallons of diesel fuel were saved because of HB-LED use on these vehicles. If our nation's entire fleet of automobiles, trucks, and buses were converted to HB-LED lighting, an estimated 1.4 billion gallons of gasoline and 1.1 billion gallons of diesel fuel could be saved. (The information in this paragraph is based on published reports prepared by Navigant Consulting for the US Department of Energy.)

# **EMCORE's Products**

The following charts depict some of our products:

Fiber Optic Products:		Digital Networks
LX4 XENPAK & X2	Parallel Optical Modules	CX4 XENPAK & X2
2, 4, 10 Gbps TOSAs	2, 4, 10 Gbps ROSAs	Surface mount 10G Rx





DFB, FP Lasers



VCSEL Singlets, Arrays



# Chips and Die

PIN, APD Detectors






CICs





**Electronic Materials and Devices Products:** 




InGaP HBTs



pHEMTs




GaN HEMTs



Specialty Defense & Aerospace Products:

Ruggedized TxRx



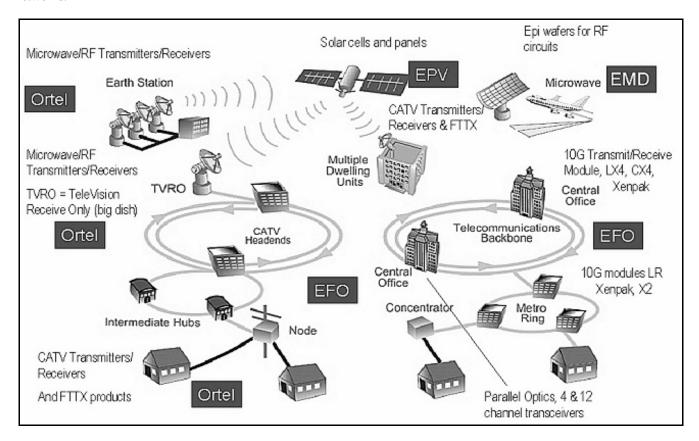
Fiber Optic Gyros



Optoelectronics



The following illustration shows how EMCORE's products are deployed throughout the world's communication infrastructure, and how they interconnect with each other. The lower left side shows CATV and FTTP networks, the lower right side shows telecommunications and data networks and the upper portion shows satellite communications and wireless networks.



The following chart summarizes (i) our products, (ii) the markets to which those products are directed, (iii) representative applications in which our products are used, and (iv) certain benefits and characteristics of compound semiconductor devices:

EMCORE Products	<u>Market</u>	Representative Applications	Benefits/Characteristics
Analog & digital lasers (DFB, FP)	CATV	Cable Television (CATV)	Increased capacity to offer more cable services
Photodetectors and subassembly components		Hybrid Fiber Coax (HFC) networks	Increase data transmission speeds Increased bandwidth
Broadcast analog & digital fiber-optic transmitters  QAM transmitters		Digital overlay on HFC	Lower power consumption Low noise video receive Increased transmission distance
Analog & digital lasers (DFB, FP) Photodetectors and subassembly components PIN and APD photodiodes and subassemblies Passive optical network (PON) transceivers Analog & digital video receivers Multi-Dwelling Unit (MDU) video receivers	FTTP	Passive optical network (PON) in Fiber-to-the-Premise (FTTP) networks	High performance for both digital and analog characteristics Integrated infrastructure to support competitive costs Support for multiple standards
High-speed lasers (VCSEL, DFB, FP) and subassembly components High-speed photodetector (PIN, APD) and subassembly components RF devices and materials 10G Ethernet modules in XENPAK & X2 Parallel optical modules	Data Communications (LAN, SAN, Infiniband)	High-speed fiber optic networks and optical links (including Infiniband, Ethernet, Fibre Channel networks)  Copper replacement in the data center/CO  Supercomputing  High performance computing (HPC)  Systems  Storage Area Networks (SAN)  Network Attached Storage (NAS)	Increased network capacity Increase data transmission speeds Increased bandwidth Lower power consumption Improved cable management over copper interconnects Increased transmission distance Lowest cost optical interconnections for massively parallel multi- processors
Solar cells and panels Fiber-optic transmitters and receivers	Satellite Communications	Power modules for satellites Satellite-to-ground communications Antenna to ground station communications	High radiation tolerance High light-to-power conversion efficiency for reduced size and launch costs Increased bandwidth
RF and electronic materials RF and electronic devices Optical transmitters for remoting	Wireless Communications	Wireless handsets Wireless Broadband Direct broadcast systems Remoting High Power Wireless Infrastructure	Increased network capacity Lower power consumption Reduced network congestion Extended battery life Improved signal-to-noise performance
Fiber-optic gyroscope components High Frequency Fiber-Optic Links ED Fiber Amplifiers Terahertz Spectroscopy Systems	Defense and Homeland Security	Precision guided munitions Towed-Decoy Modules Secure communications Chemical, Biological, Explosive sensors	High-frequency and dynamic range Compact form-factor Extreme temperature, shock and vibration tolerance
HB-LED lighting systems	Solid-State Lighting	Flat panel displays Solid-state lighting Outdoor signage and displays Traffic signals	Lower power consumption Lower temperature operation Longer life

As summarized in the table below, EMCORE has positioned itself as a component and subsystem manufacturer that services a significant portion of the digital and analog communications market:

			Digital (Data	com & Telecom)			Video
	Serial	2.5-4G		Serial 10G		Parallel	CATV/FTTX
	850nm	1310-1550nm	850nm	1310-1550nm	Copper		
							Subsystems
			SR X2	LX4 Xenpak	CX4 Xenpak	SNAP12	Transmitters
3				LX4 X2	CX4 X2	Optocube	PON Transceivers
MODULES				LR X2		Smartlink	Receivers
DLE							Tx Engine
S							Rx video card
	TO	TO	1.0/00 T004	DMI Issau			Lacar Mandala
	TO - cans	TO - cans	LC/SC TOSA	DML laser			Laser Modules
OSA	LC/SC TOSA	LC/SC TOSA	LC/SC ROSA	LC/SC ROSA			Rx modules
A	LC/SC ROSA	LC/SC ROSA					
	VCSELs	FP, DFBs	VCSELs	FP, DFBs		VCSEL arrays	DFBs
CHIPS							
PS	PDs	PINS, APDS	PDs	PINS, APDS		PD arrays	PDs

#### **EMCORE's Strategy**

Management's objective is to maximize shareholder value by capitalizing upon EMCORE's leading-edge compound semiconductor materials and device expertise to provide cost-effective materials, components and subsystems for the broadband, fiber optic, satellite, solar and wireless communications markets. Specifically, the key elements of EMCORE's strategy include:

# I. Leverage Leading-Edge Compound Semiconductor Expertise Across Multiple Product Applications

Purchasing components from multiple vendors can result in too many layers of margin costs, such that the final integrated subsystem is neither cost competitive nor effective in deploying new product technologies or responding to customer demands. We believe a vertically integrated structure in which key technologies are produced internally is the most beneficial way to maximize gross margins and meet customer objectives. By having the know-how and intellectual property to internally produce and supply compound semiconductor products, EMCORE can stay ahead of the competition in both performance and cost effectiveness.

# II. Target Potential High Growth Market Opportunities

EMCORE targets potential high growth market opportunities, where performance characteristics and high volume production efficiencies can give compound semiconductors a competitive advantage over other devices. Historically, while technologically superior, compound semiconductors have not been widely deployed because they are more expensive to manufacture than silicon-based semiconductors and other existing solutions. EMCORE believes that as compound semiconductor production costs are reduced, new customers will be compelled to use these products because of their enhanced performance characteristics. EMCORE is focusing its product development efforts in the high growth areas of fiber optic communications (FTTP infrastructure), data and telecommunications (high data rate technologies), energy generation (terrestrial concentrator solar cells and modules), defense and homeland security (RF transport for defense applications), integrated GaAs epitaxial technology (3G handsets, PDAs, WiMAX / Wi-Fi networking), and energy conservation (LED-based technologies through GELcore).

# III. Pursue Strategic Acquisitions and Partnership with Industry Leading Companies

EMCORE is committed to the ongoing evaluation of strategic opportunities that can expand our addressable markets and strengthen our competitive position. Where appropriate, EMCORE will acquire additional products, technologies, or businesses that are complimentary to, or broaden the markets we operate in. Over the past several years, several acquisitions have expanded not only our materials expertise, but also our components and subsystems technologies. EMCORE also seeks to develop long-term relationships with leading companies in each of the industries that we serve. We develop these relationships through long-term, high-volume supply agreements, joint ventures, investments, and other arrangements. EMCORE continues to work closely with its customers to develop next-generation technology to help them achieve their product roadmap objectives. Recently, EMCORE announced product design wins with Cisco Systems, Inc. (10G LX4 and CX4 XENPAK), JDS Uniphase Corporation and Finisar (10G TOSAs & ROSAs), Tellabs, Inc. (FTTP Integrated PON transceiver), Alcatel (FTTP video receiver), and Scientific-Atlanta, Inc. and Aurora Networks (CATV HFC transmitters). These product launches were successful due to the solid collaboration we have with these leading companies.

# IV. Invest in Research and Development to Maintain Technology Leadership and Lower Production Costs

Through substantial investment in research and development (R&D), EMCORE seeks to expand its leadership position in compound semiconductor-based communications products and subsystems. EMCORE works with its customers to enhance the performance of our processes, materials science, and fiber optic module design expertise, including the development of new low-cost, high-volume wafers, components, and subsystems for our customers. To remain a leader in our markets, EMCORE not only addresses our customers' current needs, but we respond to their evolving requirements to remain designed into their product lifecycles. In addition, EMCORE's development efforts are constantly focused on lowering the production costs of its products. In 2005, EMCORE's product development projects included an X2 form factor for LX4, an extended reach version of the LX4 (the EX4), a high density 1310 nm transmitters for CATV, a triplexer for FTTP applications, and a 32 channel QAM transmitter for CATV. EMCORE expects significant revenue from each of these products in fiscal 2006. In addition, during fiscal 2005, our photovoltaic division developed a small concentrator unit using our high-efficiency gallium arsenide solar cells for terrestrial applications. We intend to expend additional resources during fiscal 2006 to further develop this technology and establish cost effective manufacturing and distribution capabilities.

# V. Target Positive Cash Flows and Income From Operations

Management is committed to achieving operating profitability by reducing EMCORE's cost structure and lowering the breakeven points of every product line, with the goal of achieving positive operating income during the second half of fiscal 2006. Over the past several years, management has implemented a number of initiatives to help achieve this goal. EMCORE has (i) outsourced high volume product manufacturing to contract manufacturers; (ii) consolidated various corporate functions; (iii) reduced outside contractors and temporary workers; (iv) implemented programs to improve manufacturing process yields; (v) focused R&D efforts on projects that are expected to generate returns within one year without, we believe, jeopardizing future revenue opportunities; and (vi) initiated workforce reductions. In fiscal 2006, further cost reductions will be realized from facility consolidations and transfer of additional products to contract manufacturers.

# Acquisitions

In addition to using our internal capacity to develop and manufacture products for our target markets, EMCORE continues to expand its portfolio of communications products and technologies through acquisitions:

• In May 2005, EMCORE acquired the analog CATV and RF over fiber specialty businesses from JDSU. Product lines acquired through this acquisition include: HFC 1550-nm broadcast transmitters, in both legacy and linearized optical modulated designs, to link between cable network headends and hubs, 1310-nm transmitters linking cable network hubs and nodes, 1550-nm DWDM QAM transmitters, associated analog receivers, amplifiers for extending fiber network reach for FTTP applications, and RF and microwave over fiber specialty products for defense and satellite communications. With this acquisition, EMCORE consolidated certain key intellectual properties in the areas of analog CATV transmission and predistortion, and now offers the most complete and best-of-breed fiber optic product portfolios for the CATV and FTTP marketplaces. Our CATV products support various network architectures and address our customers' needs of transmitting and receiving signals in short to long haul, forward to return path, and headend to hub to node configurations. Our FTTP products include PON transceivers for Optical

Network Terminals (ONTs), directly and externally modulated optical transmitters for optical line terminals (OLTs), and high-power (35 dbm) erbium-doped fiber amplifiers (EDFAs) for in-line signal amplification. As a result of this acquisition, we believe we have one of the broadest optical communications product portfolios in the industry.

• In November 2005, EMCORE announced that it acquired privately held Phasebridge, Inc. of Pasadena, California through an asset acquisition. The acquisition included its products, technical and engineering staff, certain assets and intellectual properties and technologies. Phasebridge's operations will be integrated into the Ortel division of EMCORE, which is located nearby in Alhambra, California. Founded in 2000, Phasebridge is known as an innovative provider of high performance, high value, miniaturized multi-chip system-in-package optical modules and subsystem solutions for a wide variety of markets, including fiber optic gyroscopes (FOG) for weapons & aerospace guidance, RF over fiber links for device remoting and optical networks, and emerging technologies such as optical RF frequency synthesis and processing and terahertz spectroscopy.

Please refer to Management's Discussion and Analysis of Financial Condition and Results of Operations under Item 7 and Financial Statements and Supplemental Data under Item 8 for further discussion of these acquisitions.

#### Divestiture

In April 2005, EMCORE divested product technology focused on gallium nitride (GaN)-based power electronic devices for the power device industry. The new company, Velox Semiconductor Corporation (Velox), raised \$6.0 million from various venture capital partnerships. Five EMCORE employees transferred to Velox as full-time personnel and EMCORE contributed intellectual property and equipment receiving a 19.2% stake in Velox. As of September 30, 2005, the recorded value of EMCORE's investment in Velox was approximately \$1.3 million.

#### **Investments**

In addition to the GELcore joint venture and Velox investment mentioned above, in February 2002, EMCORE purchased \$1.0 million of preferred stock of Archcom Technology, Inc. (Archcom), a venture-funded, start-up optical networking components company that designs, manufactures, and markets a series of high performance lasers and photodiodes for the datacom and telecom industries. During fiscal 2004, Archcom raised additional capital, but EMCORE did not participate. As a result, we reduced the carrying value of our investment in Archcom by 50%, or \$0.5 million and recorded this expense as an investment loss in the statement of operations.

In October 2004, EMCORE invested \$1.0 million in K2 Optronics, Inc., a California-based company specializing in the design and manufacture of external cavity lasers, to strengthen our partnership in designing next-generation, high-performance, long-wavelength components on an exclusive basis for the CATV and FTTP markets. As part of the acquisition of the JDSU businesses, EMCORE also paid \$0.5 million to purchase JDSU's equity interest in K2 Optronics, Inc.

#### **Restructuring Programs**

Management is committed to achieving operating profitability by reducing EMCORE's cost structure and lowering the breakeven points of every product line, with the goal of achieving positive operating income during the second half of fiscal 2006.

Since fiscal 2002, EMCORE has significantly streamlined its manufacturing operations by focusing on core competencies to identify cost efficiencies. Where appropriate, EMCORE transferred the manufacturing of certain product lines to contract manufacturers. In fiscal 2005, we continued restructuring efforts that included centralizing corporate and administrative functions, divesting product technology, and consolidating multiple facilities. Our results of operations and financial condition have and will continue to be significantly affected by severance, restructuring charges, impairment of long-lived assets and idle facility expenses incurred during facility closing activities.

Please refer to Management's Discussion and Analysis of Financial Condition and Results of Operations under Item 7 and Financial Statements and Supplemental Data under Item 8 for further discussion of these charges.

# **Revenues by Product Line**

The following table sets forth the revenues and percentage of total revenues attributable to each of EMCORE's operating segments for each of the past three fiscal years.

Product Revenues For the fiscal years ended September 30,		FY 2005		FY 2004			FY 2003		
(in thousands)		Revenue	% of Revenue		Revenue	% of Revenue		Revenue	% of Revenue
Fiber Optics	\$	81,960	64.2%	\$	56,169	60.4%	\$	32,658	54.2%
Photovoltaics		33,407	26.2		25,716	27.6		18,196	30.2
Electronic Materials and Devices		12,236	9.6		11,184	12.0		9,430	15.6
Total revenues	\$	127,603	100.0%	\$	93,069	100.0%	\$	60,284	100.0%

# **Government Research Contract Funding**

EMCORE derives a portion of its revenue from funding of research contracts or subcontracts by various agencies of the U.S. government (government). These contracts typically cover work performed from several months up to several years. These contracts may be modified or terminated at the convenience of the government; in addition, these programs may be subject to government budgetary fluctuations. In fiscal 2005, 2004, and 2003, government research contract funding represented 9%, 5%, and 9% of total EMCORE revenue, respectively.

EMCORE is presently engaged in a solar cell development and production program for a major US aerospace corporation based on our commercial BTJ photovoltaics technology. The initial phases of this long-term cost reimbursable contract are focused on technology development and manufacturing optimization. Establishment of a volume production capacity for this product is being performed by EMCORE at reduced margins in order to minimize program ramp-up costs for our customer. Over the next 2 to 3 years, the program scope could exceed \$40 million in development and production revenues.

Please refer to Management's Discussion and Analysis of Financial Condition and Results of Operations under Item 7 and Financial Statements and Supplemental Data under Item 8 for further discussion of government contracts.

#### **Customers and Geographic Region**

EMCORE is devoted to working directly with its customers from initial product design, product qualification and manufacturing to product delivery. We design and develop (i) process technology, (ii) material science expertise, (iii) optical sub-assemblies, and/or (iv) integrated module level products for use in our customers' end-use applications. EMCORE's customer base includes many of the largest semiconductor, telecommunications, data communications, and computer manufacturing companies in the world. In fiscal 2005, Cisco Systems, Inc. (Cisco) accounted for 19% of our total revenue. In fiscal 2004, Motorola, Inc. (Motorola) and Cisco accounted for 13% and 8% of our total revenue, respectively. In fiscal 2003, Motorola accounted for 14% of total revenue.

The following table sets forth EMCORE's consolidated revenues by geographic region. Revenue was assigned to geographic regions based on the customers' or contract manufacturers' shipment locations.

Geographic Revenues For the fiscal years ended September 30,		FY 2005		FY 2004			FY 2003		
			% of		% of			% of	
(in thousands)		Revenue	Revenue	Revenue	Revenue		Revenue	Revenue	
United States	\$	107,956	84.6% \$	66,485	71.4%	\$	44,136	73.2%	
Asia and South America		13,728	10.8	15,912	17.1		9,018	15.0	
Europe		5,919	4.6	10,672	11.5		7,130	11.8	
Total revenues	\$	127,603	100.0% \$	93,069	100.0%	\$	60,284	100.0%	

#### **Marketing and Sales**

EMCORE actively markets its products through its dedicated sales force, external sales agents, marketing staff, applications engineers, select advertising, and participation at trade shows. We communicate directly with our customers' engineering, manufacturing and purchasing personnel in determining product design, qualifications, performance and cost. EMCORE's strategy is to use its dedicated sales force for marketing and selling to key accounts. EMCORE's external sales agents include UR Group in Europe, BUPT and MilliTech in China, and Altima, M-RF and RF-Device in Japan. We also have an established distribution and value added reseller channel to sell our satellite communication products worldwide. EMCORE plans to expand its external sales agent program for increased coverage in international markets and some domestic segments.

EMCORE's sales cycle for component and subsystem products is usually three months to in excess of a year. During this time, we work closely with our customers to qualify our products in their product lines. As a result, EMCORE develops strategic and long lasting customer relationships with products and services that we believe are uniquely tailored to our customers' requirements.

# Backlog

As of September 30, 2005, EMCORE had a backlog of approximately \$40.2 million as compared to a backlog of \$28.8 million as reported at September 30, 2004. We believe that substantially all of our backlog can be shipped during the next 12 months, with the exception of approximately \$0.6 million on a certain long-term contract. Given our current market environment, customers may delay shipment of certain orders and our backlog could also be adversely affected if customers unexpectedly cancel purchase orders accepted by us. A majority of EMCORE's products typically ship within the same quarter as when the purchase order is received; therefore, our backlog at any particular date is not necessarily indicative of actual revenue or the level of orders for any succeeding period.

#### Manufacturing

EMCORE's operations include wafer fabrication, design and device production, solar panel engineering and assembly, and fiber optic module design and manufacture. Many of EMCORE's manufacturing operations are computer monitored or controlled to enhance reliability and yield. EMCORE employs a strategy of minimizing ongoing capital investments, while maximizing the variable nature of its cost structure. EMCORE maintains a commercially advantageous contract supply agreement with Veeco for MOCVD systems, components, and spare parts. Where EMCORE can gain significant cost advantages while maintaining strict quality and intellectual property control, EMCORE outsources to overseas contract manufacturers the production of certain components and subassemblies. Our contract manufacturing supply chain is an integral part of enabling this strategy. EMCORE develops assembly and testing procedures, and then transfers these procedures overseas. Our contract manufacturers must maintain comprehensive quality and delivery systems, and we continuously monitor them for compliance. As of September 30, 2005, EMCORE had 364 employees involved in manufacturing.

EMCORE has a combined clean room area totaling approximately 88,000 square feet. Unlike silicon semiconductor technology, which could involve up to a 100-step manufacturing process, our electronic materials and devices products are manufactured in a four-part process: epitaxial deposition, fabrication, testing, and packaging. The epitaxial deposition process represents the growth of thin layers of GaAs, GaN, or other materials on a polished wafer, depending on the nature of the device being produced. Following epitaxy, chips are fabricated in a clean room environment. The final steps involve testing and packaging prior to shipment to the customer, or further integration into a module or subsystem within EMCORE's manufacturing infrastructure. EMCORE also maintains the capability to transfer and monitor our ongoing processes to contract manufacturers.

Our various manufacturing processes involve extensive quality assurance systems and performance testing. All of EMCORE's facilities have acquired and maintain certification status for their quality management systems. The New Jersey facility, which is used for EMCORE's electronic materials and devices products, is registered to both ISO 9001 and QS 9000-1998. Both the New Mexico and California facilities, which are used for EMCORE's photovoltaics and fiber optics products, are registered to ISO 9001.

EMCORE has continued to invest in performance enhancing components for our MOCVD production equipment. These investments will enable us to meet ever-stricter performance requirements, combined with typical industry price erosion. Please refer to Properties under Item 2 for a listing of manufacturing locations and the primary products manufactured at each location as of September 30, 2005. Please refer to Risk Factors for a discussion of risks attendant to EMCORE's use of foreign contract manufacturers.

#### **Sources of Raw Materials**

EMCORE depends on a limited number of suppliers for certain raw materials, components and equipment used in our products. EMCORE continually reviews its vendor relationships to mitigate risks and improve costs, especially where we depend on one or two vendors for critical components or raw materials. While maintaining inventories that we believe are sufficient to meet our near term needs, we generally do not carry significant inventories of raw materials. Accordingly, EMCORE maintains ongoing communications with our vendors to work to prevent any interruptions in supply, and have implemented a supply-chain management program to maintain quality and improve prices through standardized purchasing efficiencies and design requirements. To date, we generally have been able to obtain sufficient quantities of quality supplies

in a timely manner. Please refer to Risk Factors for a discussion of risks attendant to EMCORE's reliance upon sole or limited sources of materials.

# **Research and Development**

Our R&D efforts have been sharply focused to maintain our technology leadership position by working to improve the quality and attributes of our product lines. We also invest significant resources to develop new products and production technology to expand into new market opportunities by leveraging our existing technology base and infrastructure. The semiconductor industry is characterized by rapid changes in process technologies with increasing levels of functional integration. To maintain and improve its competitive position, EMCORE invests significant resources in R&D. Our efforts are focused on designing new proprietary processes and products, on improving the performance of our existing materials, components, and subsystems, and on reducing costs in the product manufacturing process.

EMCORE has dedicated 24 MOCVD systems and five device fabrication facilities for both research and production, which are capable of processing virtually all compound semiconductor materials and devices. Five of those MOCVD systems and two device fabrication areas are dedicated fully to R&D efforts and are used by a staff of over 125 scientists, engineers, technicians, and staff, of whom 45 have a Ph.D. degree. The R&D staff utilizes x-ray, optical, and electrical characterization equipment, as well as device and module fabrication and testing, that generates data rapidly, which allows for shortened development cycles and rapid customer response.

During fiscal 2005, 2004, and 2003, EMCORE invested \$17.4 million, \$23.6 million, and \$17.0 million in R&D activities. As a percentage of revenues, R&D represented 14%, 25%, and 28% for the fiscal years 2005, 2004, and 2003, respectively. As part of the ongoing effort to cut costs, many of our projects are to develop lower cost versions of our existing products and of our existing processes. Also, we have implemented a program to focus research and product development efforts on projects that we expect to generate returns within one year. As a result, EMCORE reduced overall R&D costs as a percentage of revenue without, we believe, jeopardizing future revenue opportunities. Our technology and product leadership is an important competitive advantage. Driven by current and anticipated demand, we will continue to invest in new technologies and products that offer our customers increased efficiency, higher performance, improved functionality, and/or higher levels of integration. One such R&D project was the XENPAK 10G LX4 module project that began in August 2003. Within twelve months, the LX4 module was designed and developed by EMCORE, qualified by the customer, and was transferred to manufacturing for full production. Revenues from LX4 module sales represented a significant area of growth in our total fiscal 2004 and 2005 revenues. We continue to expect significant revenues in fiscal 2006 and beyond. We believe that several other recently completed R&D projects have the potential to greatly improve our competitive position and drive revenue growth in the next few years. Listed below are a couple of examples:

- In the FTTP market, EMCORE has developed an integrated PON transceiver utilizing Ortel's industry leading video technology. EMCORE's PON transceiver has been customer qualified and is now in production.
- In the photovoltaics market, EMCORE has developed a high efficiency solar cell product for terrestrial applications. Intended for use in concentrated sunlight, these cells have been measured at greater than 35% efficiency at 500 suns.

Fiscal 2005 new product launches include:

- April 2005: EMCORE announced its PCI height compliant, small form factor 10GBASE-CX4 (CX4) module, which extends its portfolio of electrical domain products for the 10G Ethernet market.
- March 2005: EMCORE announced a dramatic breakthrough in 1550nm video transmission technology. This
  new generation of video transmitters significantly reduces size, power consumption, and video transmission
  costs, while enhancing the signal quality of analog, digital and IP video delivered over conventional CATV
  HFC and FTTP networks.
- March 2005: EMCORE announced the availability of new generation 32-channel 1550nm wavelength QAM-256 transmitters for broadband CATV dense wavelength division multiplexing (DWDM) networks. Quadrature Amplitude Modulation (QAM) is a combined phase and amplitude modulation scheme to increase the transmission bandwidth over CATV networks. This technology is long sought after to harvest the bandwidth in the CATV allocated frequency band and will allow CATV multiple service operators (MSOs) to provide premium triple-play services: HDTV, data, and Voice over IP (VoIP).

- March 2005: EMCORE announced that it has released a 10G Transmitter Optical Subassembly (TOSA) and Receiver Optical Sub-assembly (ROSA) for short wavelength 10G Ethernet, 10G Fibre Channel, and backplane interconnect applications. EMCORE's TOSA/ROSA products are available in LC or SC receptacle packages for makers of optoelectronic modules operating in the 850nm window, assembled in XFP, XENPAK, X2, XPAK and proprietary form factors.
- February 2005: EMCORE announced that it has released a 10G Receiver Optical Subassembly (ROSA) for long wavelength 10G Ethernet, OC-192 SONET and 10G Fibre Channel applications. EMCORE's ROSA is an innovative and integrated LC or SC receptacle receiver for makers of optoelectronic modules operating in the 1310nm and 1550nm windows, assembled in XFP, XENPAK, X2, XPAK and proprietary form factors.
- February 2005: EMCORE announced that it has released a family of component devices for Passive Optical Network, Ethernet in the First Mile, and FTTP applications. These advanced Distributed Feedback Laser (DFB) and Avalanche Photodiode (APD) devices will be integrated into products deployed in Ethernet Passive Optical Networks (EPON), Gigabit Passive Optical Networks (GPON), Gigabit Ethernet Passive Optical Networks (GPON) and Broadband Passive Optical Networks (BPON). These advanced components add to EMCORE's strong market position as a leading semiconductor laser and photodiode supplier.
- February 2005: EMCORE announced that it has released a small form factor version of its successful 10GBASE-LX4 (LX4) module, used in 10G Ethernet (10GbE) applications. The new reduced size X2 module is roughly half the size of the XENPAK unit and supports topside mounting on the host PCB. This module continues to fully support the 10GbE, IEEE 802.3ae-2002 standard. The small form factor LX4 module in an X2 form factor offers all of the functionality of EMCORE's XENPAK units. LX4 modules offer a single interface that can transmit over both multimode fiber and single-mode fiber. It is the only solution approved by the IEEE that can enable 10GbE connectivity over 300m over multimode fiber, as well as 10km of single-mode fiber. By the end of 2006 it is estimated the number of X2 ports shipping will begin to surpass XENPAK. EMCORE has identified this rapid expansion of the small form factor 10GbE X2 segment as a significant market opportunity for its new product.
- February 2005: EMCORE announced that it has released a new, innovative 10G Ethernet compatible XENPAK module, part number EEX-8100-XEN (EX4), which enables extended distance transmission over both multimode and single-mode fibers. The EX4 is a proprietary EMCORE product that plugs into standard XENPAK slots and can transmit up to 1 km on legacy multimode fiber, and up 1.5 km on some higher-grade legacy multimode fibers. The module can also transmit up to 40 km over installed single-mode fiber. This extended multimode fiber reach addresses the needs of many end-users who find themselves with "stranded fibers" which are longer than 300 m. These legacy multimode fibers were installed for transmission of older technologies, such as FDDI, Fast Ethernet and Gigabit Ethernet. Current 10G Ethernet modules do not support these stranded links. According to a commissioned report by Alan Flatman, presented to the IEEE in March 2004, there are greater than seven million multimode links longer than 300 m installed worldwide in campus and building backbones. EMCORE has identified these embedded stranded fibers as a significant market opportunity for the EX4, by enabling these links to upgrade to 10G Ethernet.

EMCORE also actively competes for R&D funds. In view of the high cost of development, EMCORE solicits research contracts that provide opportunities to enhance its core technology base and promote the commercialization of targeted EMCORE products. Internal R&D funding is used for the development of products that will be released within 12 months, and external funding is used for longer-range R&D efforts.

#### **Intellectual Property and Licensing**

EMCORE protects its proprietary technology by applying for patents where appropriate and in other cases by preserving the technology and related know-how and information as trade secrets. The success and competitive position of our product lines depend significantly on our ability to obtain intellectual property protection for our R&D efforts. We also acquire, through license grants or assignments, rights to patents on inventions originally developed by others. As of September 30, 2005, EMCORE held 63 U.S. patents and 8 foreign patents. Also, over 100 patent applications have been filed in the U.S. and internationally. Our U.S. patents will expire between 2009 and 2022. These patents and patent applications claim various aspects of current or planned commercial versions of EMCORE's materials, components, and subsystems.

We also have entered into license agreements with the licensing agencies of other universities and other organizations, under which we have obtained exclusive or non-exclusive rights to practice inventions claimed in various

patents and applications issued or pending in the US and other foreign countries. We do not believe the financial obligations under any of these agreements has a material adverse effect on our business, financial condition or results of operations.

EMCORE relies on trade secrets to protect its intellectual property when it believes that publishing patents would make it easier for others to reverse engineer EMCORE's proprietary processes. A "trade secret" is information that has value to the extent it is not generally known, not readily ascertainable by others through legitimate means, and protected in a way that maintains its secrecy. Reliance on trade secrets is only an effective business practice insofar as trade secrets remain undisclosed and a proprietary product or process is not reverse engineered or independently developed. To protect our trade secrets, we take certain measures to ensure their secrecy, such as partitioning the non-essential flow of information between our different groups and executing non-disclosure agreements with our employees, our joint venture partner, customers, and suppliers. We also rely upon other intellectual property rights such as trademarks and copyright where appropriate.

As is typical in our industry, from time to time, we have sent letters to, and received letters from, third parties regarding the assertion of patent or other intellectual property rights in connection with certain of our products and processes. To date, we have not engaged in any litigation regarding the intellectual property rights of our products and processes.

In connection with our sale of the TurboDisc capital equipment business in November 2003, EMCORE retained a license to all MOCVD system-related technology. EMCORE intends to use this license to further optimize the performance of its own reactors and develop improvements to its hardware that will increase yields on existing products and enable the fabrication of advanced, wide bandgap materials.

#### **Environmental Regulations**

EMCORE is subject to federal, state, and local laws and regulations concerning the use, storage, handling, generation, treatment, emission, release, discharge, and disposal of certain materials used in its R&D and production operations, as well as laws and regulations concerning environmental remediation and employee health and safety. The production of wafers and devices involves the use of certain hazardous raw materials, including, but not limited to, ammonia, phosphine, and arsine. If our control systems are unsuccessful in preventing release of these or other hazardous materials or we fail to comply with such environmental provisions, our actions, whether intentional or inadvertent, could result in fines and other liabilities to the government or third parties, and injunctions requiring us to suspend or curtail operations which could have a material adverse effect on our business.

EMCORE has in-house professionals to address compliance with applicable environmental and health and safety laws and regulations. We believe that EMCORE is currently in compliance with all applicable environmental laws, including the Resource Conservation and Recovery Act, except such violations as could not reasonably be expected to have a material effect on our financial condition or results of operations.

#### Competition

The semiconductor industry is extremely competitive and is characterized by rapid technological change, frequent introduction of new products, short product life cycles and significant price erosion. EMCORE faces actual and potential competition from numerous domestic and international compound semiconductor companies. Many of these companies have greater engineering, manufacturing, marketing, and financial resources than we have. A partial list of these competitors include:

*CATV*. Competitors in the CATV market include Fujitsu, Mitsubishi and Optium Corporation.

*Telecommunications*. For telecommunications and FTTP components, the market competitors include Fujitsu, JDSU, Mitsubishi, MRV Communications, and Summitomo. For 10G transceivers and parallel optical modules, our competitors include Agilent Technologies, Inc. (Agilent), Eudyna Devices, Inc., Finisar Corporation (Finisar), Opnext, Inc. (Opnext), and Picolight, Inc. (Picolight).

Data and Storage. The market competitors include Agilent, Finisar (particularly its Advanced Optical Component division, which was acquired from Honeywell Corporation), Opnext, and Picolight. There are also numerous smaller vendors located throughout the world.

Satellite Communications. For photovoltaics products, EMCORE primarily competes with Mitsubishi Electric, RWE SCHOTT Solar GmbH, Sharp Electronics Corporation, and Spectrolab, Inc., a subsidiary of The Boeing Company. For satellite communication products, our primary competitors are Foxcom and MITEQ, Inc.

Wireless Communications. The primary competitors in the electronic materials and wireless communications markets include APA Enterprises, Inc., CREE Inc., Hitachi Cable, IQE plc., Kopin Corporation, Sumika, Visual Photonics Epitaxy Co., Ltd., as well as integrated circuit manufacturers with in-house transistor growth capabilities.

*Defense and Homeland Security*. The competitors in RF transport for defense and homeland security products include Aegis Technologies, Linear Photonics, LLC, Gemfire Corporation, JDSU, and Optium Corporation.

Solid State Lighting. The principal competitors for HB-LED applications and EMCORE's joint venture with General Electric Lighting include CREE, LumiLeds Lighting, a division of Philips Lighting, Nichia Corporation, Siemens AG's Osram GmbH subsidiary, and Toyoda Gosei Co., Ltd. In addition, Arima Computer Corporation, Epistar Corporation, and other Asia-based companies in recent years have begun production of LEDs.

In addition to the companies listed above, EMCORE competes with many research institutions and universities for research contract funding. EMCORE also sells its products to current competitors and companies with the capability of becoming competitors. As the markets for EMCORE's products grow, new competitors are likely to emerge and current competitors may increase their market share. In the EU, political and legal requirements encourage the purchase of EU-produced goods, which may put EMCORE at a competitive disadvantage against its European competitors.

There are substantial barriers to entry by new competitors across EMCORE's product lines. These barriers include: the large number of existing patents; the time and costs to be incurred to develop products; the technical difficulty in manufacturing semiconductor products; the lengthy sales and qualification cycles; and the difficulties in hiring and retaining skilled employees with the required scientific and technical backgrounds. EMCORE believes that the primary competitive factors within EMCORE's current markets are yield, throughput, performance, breadth of product line, product heritage, customer satisfaction, and customer commitment to competing technologies. Competitors may develop enhancements to or future generations of competitive products that offer superior price and performance factors. We believe that in order to remain competitive, we must invest significant financial resources in developing new product features and enhancements and in maintaining customer satisfaction worldwide.

#### **Employees**

At September 30, 2005, EMCORE had 650 employees, including 364 employees in manufacturing operations, 99 employees in R&D, 148 employees in sales, general and administration (SG&A), and 39 temporary employees. This represented an increase of 62 employees or 11% from September 30, 2004. Our ability to attract and retain qualified personnel is essential to our continued success. We are focused on retaining key contributors, developing our staff and cultivating their level of commitment. None of EMCORE's employees are covered by a collective bargaining agreement, nor have we ever experienced any labor-related work stoppage. We believe our employee relations generally to be good.

# **Risk Factors**

YOU SHOULD CAREFULLY CONSIDER THE RISKS DESCRIBED BELOW. IF ANY OF THE FOLLOWING RISKS ACTUALLY OCCURS, OUR BUSINESS, FINANCIAL CONDITION OR RESULTS OF OPERATIONS COULD BE MATERIALLY AND ADVERSELY AFFECTED. WE CAUTION THE READER THAT THESE RISK FACTORS MAY NOT BE EXHAUSTIVE. WE OPERATE IN A CONTINUALLY CHANGING BUSINESS ENVIRONMENT AND NEW RISK FACTORS EMERGE FROM TIME TO TIME. WE CANNOT PREDICT SUCH NEW RISK FACTORS, AND WE CANNOT ASSESS THE EFFECT, IF ANY, OF SUCH NEW RISK FACTORS ON OUR BUSINESSES OR THE EXTENT TO WHICH ANY FACTOR, OR COMBINATION OF FACTORS, MAY CAUSE ACTUAL RESULTS TO DIFFER MATERIALLY FROM THOSE PROJECTED IN ANY FORWARD-LOOKING STATEMENTS CONTAINED IN THIS REPORT. ACCORDINGLY, FORWARD-LOOKING STATEMENTS SHOULD NOT BE RELIED UPON AS A PREDICTION OF ACTUAL RESULTS. IN ADDITION, OUR MANAGEMENT'S ESTIMATES OF FUTURE OPERATING RESULTS ARE BASED ON THE CURRENT COMPLEMENT OF BUSINESSES, WHICH IS CONSTANTLY SUBJECT TO CHANGE AS MANAGEMENT UPDATES AND IMPLEMENTS ITS BUSINESS STRATEGY.

We May Continue To Incur Net Losses.

We started operations in 1984 and as of September 30, 2005, we had an accumulated deficit of \$316.0 million. We incurred net losses of \$13.1 million in fiscal 2005, \$13.4 million in fiscal 2004, and \$38.5 million in fiscal 2003. While we have reduced our cost structure substantially, and are focused on profitability, we may continue to lose money. Many of our expenses, particularly those relating to capital equipment, debt service, and manufacturing overhead are fixed. Accordingly,

lower revenue causes our fixed production costs to be allocated across reduced production volumes, which adversely affects our gross margin and profitability. While our business strategy is to achieve operational profitability during the second half of fiscal 2006, if we are unable to achieve target revenues or to contain our cost structures, we will continue to incur operating losses.

Our Cost Reduction Programs May Be Insufficient To Achieve Long-Term Profitability.

We are undertaking cost reduction measures intended to reduce our expense structure at both the cost of goods sold and the operating expense levels. We believe these measures are a necessary response to, among other things, declining average sales prices across our product lines. These measures may be unsuccessful in creating profit margins sufficient to sustain our current operating structure and business.

Reduced Customer Lead Times Means We Are Less Able To Forecast Revenues And, As A Result, We May Be Unable To Accurately Predict Growth And Manage Our Cost Structure.

Several of our customers have reduced the lead times they give us when ordering product from us. While this trend has enabled us to reduce inventory, it also restricts our ability to forecast revenues. If our sales and profit margins do not increase to support the higher levels of operating expenses, and if our new product offerings are not successful, our business, financial condition, results of operations and cash flows could be materially and adversely affected.

Our Success Depends On Our Ability To Introduce New Products On A Timely Basis.

We compete in markets characterized by rapid technological change, evolving industry standards and continuous improvements in products. Due to constant changes in these markets, our future success depends on our ability to improve our manufacturing processes, systems and products. To remain competitive we must continually introduce new and improved products. Our business, financial condition, results of operations and cash flows may be materially and adversely affected if:

- we are unable to improve our existing products on a timely basis;
- our new products are not introduced on a timely basis or do not achieve sufficient market penetration; or
- our new products experience reliability or quality problems.

Shifts In Industry-wide Demands And Inventories Could Result In Significant Inventory Write-downs.

The life cycles of some of our products depend heavily upon the life cycles of the end products into which our products are designed. Products with short life cycles require us to manage production and inventory levels closely. We evaluate our ending inventories on a quarterly basis for excess quantities, impairment of value and obsolescence. This evaluation includes analysis of sales levels by product and projections of future demand based upon input received from our customers, sales team and management estimates. If inventories on hand are in excess of demand, or if they are greater than 12-months old, appropriate reserves are provided. In addition, we write off inventories that are considered obsolete based upon changes in customer demand, manufacturing process changes that result in existing inventory obsolescence or new product introductions, which eliminate demand for existing products. Remaining inventory balances are adjusted to approximate the lower of our manufacturing cost or market value.

If future demand or market conditions are less favorable than our estimates, additional inventory write-downs may be required. We cannot assure investors that obsolete or excess inventories, which may result from unanticipated changes in the estimated total demand for our products and/or the estimated life cycles of the end products into which our products are designed, will not affect us beyond the inventory charges that we have already taken.

The Time And Costs Of Developing New Products May Exceed Our Budget And Our Products May Not Be Commercially Successful.

We continue to introduce a number of new products, and expect to be introducing additional new products in the future. The commercialization of our new products involves substantial expenditures in R&D, production, and marketing. We may be unable to successfully design or manufacture these new products and may have difficulty penetrating new markets. In 2006, we intend to expend significant resources to continue to develop and commercialize a terrestrial solar concentrator based on our high efficiency gallium arsenide solar cell. There can be no assurance that we will successfully complete development or that any resultant system will be as cost effective as existing silicon-based solutions. In addition, development and commercialization may take longer than we anticipate and be more costly than we have budgeted.

Because it is generally not possible to predict the amount of time required and the costs involved in achieving certain research, development, and engineering objectives, actual development costs may exceed budgeted amounts and estimated product development schedules may be extended. Our business, financial condition, results of operations, and cash flows could suffer if we incur budget overruns or delays in our R&D efforts.

We Have Substantial Long-Term Debt Which We May Be Unable To Repay If We Cannot Generate Sufficient Funds To Do So.

In May 2001, we sold \$175.0 million of 5% Convertible Subordinated Notes due May 15, 2006 (2006 Notes) in a private placement for resale to qualified institutional buyers. In December 2002, EMCORE purchased \$13.2 million principal amount of the notes at prevailing market prices for an aggregate of approximately \$6.3 million. In February 2004, EMCORE exchanged approximately \$146.0 million, or 90.2%, of these remaining 2006 Notes for approximately \$80.3 million aggregate principal amount of new 5% Convertible Senior Subordinated Notes due May 15, 2011 (2011 Notes) and approximately 7.7 million shares of EMCORE common stock. The new notes are convertible into EMCORE common stock at a conversion price of \$8.06 per share, subject to adjustment under customary anti-dilutive provisions. They also are redeemable should EMCORE's common stock price reach \$12.09 per share.

In November 2005, EMCORE exchanged \$14,425,000 aggregate principal amount of EMCORE's 2006 Notes for \$16,580,460 aggregate principal amount of newly issued Convertible Senior Subordinated Notes due May 15, 2011 (New 2011 Notes) pursuant to an Exchange Agreement (Agreement) with Alexandra Global Master Fund Ltd. (Alexandra). The terms of the New 2011 Notes are identical in all material respects to EMCORE's 2011 Notes. The New 2011 Notes are ranked pari passu with the existing 2011 Notes. The New 2011 Notes will be convertible at any time prior to maturity, unless previously redeemed or repurchased by EMCORE, into the shares of EMCORE common stock, no par value, at the conversion rate of 124.0695 shares of common stock per \$1,000 principal amount. The effective conversion rate is \$8.06 per share of common stock, subject to adjustment under customary anti-dilutive provisions. They also are redeemable should EMCORE's common stock price reach \$12.09 per share. The 2006 Notes exchanged by Alexandra represented approximately 91.4% of the \$15,775,000 total amount of existing 2006 Notes outstanding at the time of the transaction. EMCORE intends to redeem for cash the remaining \$1,350,000 of 2006 Notes on or before the May 15, 2006 maturity date.

In addition, we may incur additional debt in the future. This significant amount of debt could, among other things:

- make it difficult for us to make payments on the notes and any other debt we may have;
- make it difficult for us to obtain any necessary future financing for working capital, capital expenditures, debt service requirements or other purposes;
- require us to dedicate a substantial portion of our cash flow from operations to service our debt, which would reduce the amount of our cash flow available for other purposes, including working capital and capital expenditures:
- limit our flexibility in planning for, or reacting to, changes in our business; and
- make us more vulnerable in the event of a further or continued downturn in our business.

If our cash flow is inadequate to meet our obligations or we are unable to generate sufficient cash flow or otherwise obtain funds necessary to make required payments on the notes or our other obligations, we would be in default under the terms thereof. Default under one or both of the note indentures would permit the holders of the notes to accelerate the maturity of the notes and could cause defaults under future indebtedness we may incur. Any such default would have a material adverse effect on our business, prospects, financial condition, results of operations and cash flows. In addition, we cannot assure you that we would be able to repay amounts due in respect of the notes if payment of either or both of the notes were to be accelerated following the occurrence of an event of default as defined in the respective note indentures.

We May Engage In Acquisitions That May Effect Our Operating Results, Dilute Our Shareholders, and/or Cause Us To Incur Debt.

We may pursue acquisitions to acquire new technologies, products or service offerings. Future acquisitions by us may involve the following:

- use of significant amounts of cash;
- potentially dilutive issuances of equity securities on potentially unfavorable items; and
- incurrence of debt on potentially unfavorable terms, as well as amortization expense related to other intangible assets.

In addition, acquisitions involve numerous risks, including:

- inability to achieve anticipated synergies;
- difficulties in the integration of the operations, technologies, products and personnel of the acquired company;
- diversion of management's attention from other business concerns;
- risks of entering markets in which we have no or limited prior experience; and
- potential loss of key employees of the acquired company or of EMCORE.

From time to time, we have engaged in discussions with acquisition candidates regarding potential acquisitions of product lines, technologies and businesses. If acquisitions occur, we cannot be certain that our business, operating results and financial condition will not be materially and adversely affected.

In the past several years we have completed several major acquisitions, which have reoriented EMCORE's strategy and broadened our product lines within our target markets. However, if customer demand in these markets does not meet current expectations, our revenues could be significantly reduced, and we could suffer a material adverse effect on our financial condition, results of operations and cash flows.

Our Acquisitions Place A Strain On Our Resources.

We are in a dynamic business and certain of our larger acquisitions over the past several years have presented many challenges. These acquisitions have placed, and will continue to place, a significant strain on our management, financial, sales, and other employees, as well as on our internal systems and controls. If we are unable to effectively manage multiple facilities and a joint venture in geographically distant locations, our business, financial condition, results of operations and cash flows could be materially and adversely affected.

Cisco Systems, Inc. (Cisco) is an important customer, accounting for 19% of our revenue in fiscal 2005. The majority of our revenues from Cisco come from the sale of our LX4 module.

We sell most of our LX4 modules to Cisco. Until recently, EMCORE was the sole supplier of LX4 modules to Cisco, and we currently continue to supply Cisco with the majority of its needs. In fiscal 2005, sales to Cisco accounted for 19% of our total revenue. The majority of this revenue came from sales of our LX4 module. We do not have an exclusive commercial arrangement with Cisco and Cisco has made it clear that continued sales are dependent on our continuing to be the leader in price, quality and delivery. We understand that Cisco has recently qualified another vendor for LX4 modules and is working with several other vendors (including EMCORE) to qualify the next generation LX4 module, the X2. There can be no assurance that EMCORE will continue to be the dominant supplier of LX4 modules to Cisco or that EMCORE will be selected to supply X2 modules to Cisco. Absent strong demand for EMCORE's LX4 modules from other customers, if Cisco decreases its purchase orders, for any reason, our business and operating results (including, among other things, our revenue and gross margin) will be harmed, at least in the short-term.

The Markets In Which We Compete Are Highly Competitive. An Increase In Competition Would Limit Our Ability To Maintain Or Increase Our Market Share.

We face substantial competition from a number of companies, many of which have greater financial, marketing, manufacturing and technical resources. Larger-sized competitors could spend more on R&D, which could give those competitors an advantage in meeting customer demand. We expect that existing and new competitors will improve the design of their existing products and will introduce new products with enhanced performance characteristics. The introduction of new products or more efficient production of existing products by our competitors could result in price reductions and increases in expenses, and reduce market acceptance of our products, which could diminish our market share and gross margins.

We Face Intense and Predatory Competition in Certain Markets.

The compound semiconductor industry has been undergoing a period of significant consolidation, and we believe that some of our competitors have engaged in below-cost sales and other predatory conduct in order to preserve revenues and/or drive their competitors out of business. As part of our strategy to achieve profitable growth, we may be unable to win future business from customers who elect to buy from such predatory companies. As a result, our revenues may decline as we focus on profitable business opportunities (by not choosing to bid on orders with negative gross margins), and our business, financial condition, results of operations, and cash flows may be materially and adversely impacted.

We May Not Respond Effectively to Increased Competition Caused by Industry Volatility and Consolidation.

Our business could be seriously harmed if we do not compete effectively. We face competitive challenges, especially from Asia, that are likely to arise from a number of factors, including industry volatility resulting from rapid product development cycles; increasing price competition due to maturation of technologies; industry consolidation resulting in competitors with greater financial, marketing, and technical resources; the emergence of new competitors in Asia with lower cost structures and competitive offerings; and greater competition for fewer customers as a result of consolidation in our sales channels.

Fluctuations In Our Quarterly Operating Results May Negatively Impact Our Stock Price.

Our revenues and operating results may vary significantly from quarter to quarter due to a number of factors particular to EMCORE and the compound semiconductor industry. Not all of these factors are in our control. They can include:

- the volume and timing of orders and payments for our products;
- the timing of our announcements and introduction of new products and of similar announcements by our competitors;
- downturns in the market for our customers' products;
- regional economic conditions, particularly in locations (such as the United States and Asia) where we derive a significant portion of our revenues;
- price volatility in the compound semiconductor industry; and
- changes in product mix.

These factors may cause our operating results for future periods to be below the expectations of analysts and investors. This may cause a decline in the price of our common stock.

General Electric Lighting, Our Joint Venture Partner, Who Has Majority Ownership and Control Of GELcore, May Make Decisions That We Do Not Agree With And That Adversely Affect Our Net Income.

We have a 49% minority interest in our GELcore joint venture with General Electric Lighting. A board of managers governs GELcore with representatives from both General Electric Lighting and EMCORE. Many fundamental decisions must be approved by both parties, which means we will be unable to direct the operation and direction of GELcore without the agreement of General Electric Lighting. If we are unable to agree on important issues with General Electric Lighting, GELcore's business may be delayed or interrupted, which may, in turn, materially and adversely affect our business, financial condition, results of operations and cash flows.

We have devoted and may be required to continue to devote significant funds and technologies to GELcore to develop and enhance its products. In addition, GELcore requires that some of our employees devote much of their time to its projects. This places a strain on our management, scientific, financial, and sales employees. If GELcore is unsuccessful in developing and marketing their products, our business, financial condition, results of operations and cash flows may be materially and adversely affected.

General Electric Lighting and EMCORE have agreed that this joint venture will be the sole vehicle for each party's participation in the solid state lighting market. General Electric Lighting and EMCORE have also agreed to several limitations during the life of the venture and thereafter relating how each of us can make use of the joint venture's technology. One consequence of these limitations is that in certain circumstances, such as a material default by us or certain sales of our interest in the joint venture, we would not be permitted to use the joint venture's technology to compete in the solid state lighting market.

Since a Significant Percentage of Our Revenues Are From Foreign Sales, Various International Commercial Risks May Disproportionately Affect Our Revenues.

Sales to customers located outside the U.S. accounted for approximately 15% of our revenues in fiscal 2005, 29% of our revenues in fiscal 2004, and 27% of our revenues in fiscal 2003. Sales to customers in Asia represent the majority of our international sales. We believe that international sales will continue to account for a significant percentage of our revenues. Because of this, the following international commercial risks may disproportionately affect our revenues:

- political and economic instability may inhibit export of our devices and limit potential customers' access to U.S. dollars in a country or region in which our customers are located;
- we may experience difficulties in the timeliness of collection of foreign accounts receivable and be forced to write off receivables from foreign customers;
- tariffs and other barriers may make our devices less cost competitive;
- the laws of certain foreign countries may not adequately protect our trade secrets and intellectual property or may be burdensome to comply with;
- potentially adverse tax consequences to our customers may make our devices not cost competitive; and
- currency fluctuations may impact foreign investment in U.S. companies, including EMCORE, or affect overseas demand for our products.

We Will Lose Sales If We Are Unable To Obtain Government Authorization To Export Our Products.

Exports of our products to certain international destinations (such as the People's Republic of China, Argentina, Brazil, India, Russia, Malaysia, and Taiwan) may require pre-shipment authorization from U.S. export control authorities, including the U.S. Departments of Commerce and State. Authorization may be conditioned on end-use restrictions. Failure to receive these authorizations may materially and adversely affect our revenues and in turn our business, financial condition, results of operations and cash flows from international sales.

Our communications satellite business is particularly sensitive to export control issues. All of our commercially-available solar cell products are export-controlled. At present, jurisdiction over export of these items is being reviewed by the U.S. Department of State and the U.S. Department of Commerce. During this review period, we are required to apply to the U.S. Department of State for export licenses for our solar cell products. Given the current global political climate, obtaining export licenses can be difficult and time-consuming. Failure to obtain export licenses for these shipments could significantly reduce our revenue, and could have a material adverse effect on our financial condition, results of operations and cash flows.

Our Operating Results Could Be Harmed If We Lose Access To Sole Or Limited Sources Of Materials Or Services.

We currently obtain some components and services for our products from limited or single sources. We generally do not carry significant inventories of any raw materials. Because we often do not account for a significant part of our vendors' business, we may not have access to sufficient capacity from these vendors in periods of high demand. In addition, we risk having important suppliers terminate product lines, change business focus, or even go out of business. Because some of these suppliers are located overseas, we may be faced with higher costs of purchasing these materials if the dollar weakens against other currencies. If we were to change any of our limited or sole source vendors, we would be required to re-qualify each new vendor. Re-qualification could prevent or delay product shipments that could negatively affect our results of operations. In addition, our reliance on these vendors may negatively affect our production if the components vary in quality or quantity. If we are unable to obtain timely deliveries of sufficient components of acceptable quality or if the prices of components for which we do not have alternative sources increase, our business, financial condition, results of operations and cash flows could be materially and adversely affected.

Our Products Are Difficult To Manufacture And Our Production Could Be Disrupted If We Are Unable To Avoid Manufacturing Difficulties.

We manufacture many of our wafers and devices in our own production facilities. Difficulties in the production process can cause a substantial percentage of wafers and devices to be rejected. Lower-than-expected production yields may delay shipments or result in unexpected levels of warranty claims, either of which can materially and adversely affect our operating results. We have experienced difficulties in achieving planned yields in the past, particularly in pre-production and upon initial commencement of full production volumes, which have adversely affected our gross margins. Because the majority of our manufacturing costs are relatively fixed, our production yields are critical to our financial results. Because we manufacture many of our products internally, any interruption in manufacturing resulting from fire, natural disaster, equipment failures, or otherwise could materially and adversely affect our business, financial condition, results of operations and cash flows.

We Face Lengthy Sales And Qualifications Cycles For Our Products And, In Many Cases, Must Invest A Substantial Amount Of Time And Funds Before We Receive Orders.

Nearly all of our products are tested by current and potential customers to determine whether they meet customer or industry specifications. During a given qualification period, we invest significant resources and allocate substantial production capacity to the manufacture of these new products, prior to any commitment to purchase by customers and

without generating significant revenues from the qualification process. If we are unable to meet applicable specifications, or do not receive sufficient orders to profitably use the allocated production capacity, our business, financial condition, results of operations and cash flows could be materially and adversely affected.

Our historical and future budgets for operating expenses, capital expenditures, operating leases, and service contracts are based upon our assumptions as to the anticipated market acceptance of our products. Because of the lengthy lead time required for product development and the changes in technology that typically occur during such period, it is difficult to accurately estimate customer demand for a given product. If our products do not achieve expected customer demand, our business, financial condition, results of operations and cash flows could be materially and adversely affected.

If Our Contract Manufacturers Fail To Deliver Quality Products At Reasonable Prices And On A Timely Basis, Our Results Of Operations And Financial Condition Could Be Materially Affected.

We are increasing our use of contract manufacturers located outside of the U.S. as a less-expensive alternative to performing our own manufacturing of certain products. If these contract manufacturers do not fulfill their obligations to us, or if we do not properly manage these relationships and the transition of production to these contract manufacturers, our existing customer relationships may suffer. In addition, by undertaking these activities, we run the risk that the reputation and competitiveness of our products and services may deteriorate as a result of the reduction of our control over quality and delivery schedules. We also may experience supply interruptions, import/export controls, cost escalations and competitive disadvantages if our contract manufacturers fail to develop, implement or maintain manufacturing methods appropriate for our products and customers.

Prior to our customers accepting products manufactured at our contract manufacturers, they must requalify the product and manufacturing processes. The qualification process can be lengthy and is expensive, with no guarantee that any particular product qualification process will lead to profitable product sales. The qualification process determines whether the product manufactured at our contract manufacturer achieves the customers' quality, performance and reliability standards. Our expectations as to the time periods required to qualify a product line and ship products in volumes to customers may be erroneous. Delays in qualification can impair the expected timing of transfer of a product line to our contract manufacturer, and may impair the expected amount of sales of the affected products. We may, in fact, experience delays in obtaining qualification of our contract manufacturer's manufacturing lines and, as a consequence, our operating results and customer relationships could be harmed.

Our supply chain and manufacturing process relies on accurate forecasting to provide us with optimal margins and profitability. Because of market uncertainties, forecasting is becoming much more difficult. In addition, as we come to rely more heavily on contract manufacturers, we may have fewer personnel with expertise to manage these third-party arrangements.

We Have Continuing Concerns Regarding The Manufacture, Profitability Quality, And Distribution Of Our Products.

EMCORE's success depends upon our ability to timely deliver high quality products to our customers at acceptable cost. As a technology company, we constantly encounter quality, volume, price and cost concerns. These factors have caused considerable strain on our execution capabilities and our customer relations. Currently, we are (a) having difficulty responding to customer delivery expectations for some of our products, (b) unable to fulfill customer demand for some of our products, (c) experiencing yield and quality problems, and (d) expending additional funds and other resources to respond to these execution challenges. We are currently losing additional revenue opportunities due to these concerns. We are also, in the short-term, diverting resources from R&D and other functions to assist with resolving these matters. If we do not improve our performance in all of these areas, our operating results will be harmed, the commercial viability of new products may be challenged and our customers may choose to reduce their orders of our products and purchase additional products from our competitors. Our business, financial condition, results of operations, and cash flows may be materially and adversely affected by these factors.

We Could Incur Significant Costs To Correct Defective Products.

Our products are rigorously tested for quality both internally and by our customers. Nevertheless, our products do, and may continue to, fail to meet customer expectations from time-to-time. Also, not all defects are immediately detectible. Failures could result from faulty design or problems in manufacturing. In either case, we could incur significant costs to repair and/or replace defective products under warranty, particularly when such failures occur in installed systems. We have experienced such failures in the past and remain exposed to such failures. In some cases, product redesigns and/or rework may be required to correct a defect, and such occurrences could adversely impact future business with effected customers.

Our business, financial condition, results of operations and cash flows may be materially and adversely affected by any unexpected warranty costs.

Industry Demand For Skilled Employees (Particularly Scientific And Technical Personnel With Compound Semiconductor Experience) Exceeds The Number Of Skilled Personnel Available.

Our future success depends, in part, on our ability to attract and retain certain key personnel, including scientific, operational and management personnel. The competition for attracting and retaining these employees (especially scientists and technical personnel) is intense. Because of this competition for skilled employees, we may be unable to retain our existing personnel or attract additional qualified employees in the future. If we are unable to retain our skilled employees and attract additional qualified employees to the extent necessary to keep up with our business demands and changes, our financial condition, results of operations and cash flows may be materially and adversely affected.

Protecting Our Trade Secrets And Obtaining Patent Protection Is Critical To Our Ability To Effectively Compete For Business.

Our success and competitive position depend on protecting our trade secrets and other intellectual property. Our strategy is to rely both on trade secrets and patents to protect our manufacturing and sales processes and products. Reliance on trade secrets is only an effective business practice insofar as trade secrets remain undisclosed and a proprietary product or process is not reverse engineered or independently developed. We take certain measures to protect our trade secrets, including executing non-disclosure agreements with our employees, our joint venture partner, customers, and suppliers. If parties breach these agreements or the measures we take are not properly implemented, we may not have an adequate remedy. Disclosure of our trade secrets or reverse engineering of our proprietary products, processes, or devices could materially and adversely affect our business, financial condition, results of operations and cash flows.

There is also no assurance that any patents will afford us commercially significant protection of our technologies or that we will have adequate resources to enforce our patents. We are actively pursuing patents on some of our recent inventions. In addition, the laws of certain other countries may not protect our intellectual property to the same extent as U.S. laws.

Our Failure To Obtain Or Maintain The Right To Use Certain Intellectual Property May Adversely Affect Our Financial Results.

The compound semiconductor, optoelectronics and fiber optic communications industries are characterized by frequent litigation regarding patent and other intellectual property rights. From time to time we have received, and may receive in the future, notice of claims of infringement of other parties' proprietary rights and licensing offers to commercialize third party patent rights. Although we are not currently involved in any litigation relating to our intellectual property, there can be no assurance that:

- infringement claims (or claims for indemnification resulting from infringement claims) will not be asserted against us or that such claims will not be successful;
- future assertions will not result in an injunction against the sale of infringing products or otherwise significantly impair our business and results of operations;
- any patent owned by us will not be invalidated, circumvented or challenged; or
- we will not be required to obtains licenses, the expense of which may adversely affect our results of operations and profitability.

In addition, effective copyright and trade secret protection may be unavailable or limited in certain foreign countries. Litigation, which could result in substantial cost to us and diversion of our resources, may be necessary to defend our rights or defend us against claimed infringement of the rights of others.

Our Management's Stock Ownership Gives Them The Power To Control Business Affairs And Prevent A Takeover That Could Be Beneficial To Unaffiliated Shareholders.

Certain members of our management, specifically Thomas J. Russell, Chairman of our Board, Reuben F. Richards, Jr., President, Chief Executive Officer and a director, and Robert Louis-Dreyfus, a director, are former members of Jesup & Lamont Merchant Partners, L.L.C. They collectively beneficially own approximately 20% of our common stock. Accordingly, such persons will continue to hold sufficient voting power to control our business and affairs for the foreseeable future. This concentration of ownership may also have the effect of delaying, deferring or preventing a change in control of our company, which could have a material adverse effect on our stock price.

Unsuccessful Control Of The Hazardous Raw Materials Used In Our Manufacturing Process Could Result In Costly Remediation Fees, Penalties Or Damages Under Environmental And Safety Regulations.

Some of our production activities involve the use of certain hazardous raw materials, including, but not limited to, ammonia, gallium, phosphine and arsine. If our control systems are unsuccessful in preventing a release of these materials into the environment or other adverse environmental conditions occur, we could experience interruptions in our operations and incur substantial remediation and other costs. Failure to comply with environmental and health and safety laws and regulations may materially and adversely affect our business, financial condition, results of operations and cash flows.

Compliance Obligations Will Cause Us To Incur Increased Costs.

Changes in the laws and regulations affecting public companies over the past several years, including certain provisions of the Sarbanes-Oxley Act of 2002, have resulted in additional internal and external expenses required to respond to these new requirements. In particular, we have incurred and will continue to incur general and administrative expense as we have implemented Section 404 of the Sarbanes-Oxley Act, which requires management to report on, and our independent auditors to attest to, our internal controls. Compliance with these new rules requires management to devote substantial time and attention to accounting and other compliance matters, which can be disruptive to product development, marketing and other business activities. Furthermore, these new requirements may make it more difficult for us to attract and retain qualified persons to serve on our board of directors or as executive officers, which could harm our business.

We May Have Difficulty Obtaining Director And Officer Liability Insurance In Acceptable Amounts For Acceptable Rates Which Could Impair Our Ability To Recruit and Retain Qualified Officers and Directors.

Like most other public companies, we carry insurance protecting our officers and directors against claims relating to the conduct of our business. Historically, this insurance covered, among other things, the costs incurred by companies and their management to defend against and resolve claims relating to management conduct and results of operations, such as securities class action claims. These claims typically are extremely expensive to defend against and resolve. Hence, as is customary, we purchase and maintain insurance to cover some of these costs. We pay significant premiums to acquire and maintain this insurance, which is provided by third-party insurers, and we agree to underwrite a portion of such exposures under the terms of the insurance coverage. Over the last several years, the premiums we have paid for this insurance have increased substantially. One consequence of the current economic environment and decline in stock prices has been a substantial increase in the number of securities class actions and similar claims brought against public corporations and their management. Consequently, insurers providing director and officer liability insurance have in recent periods sharply increased the premiums they charge for this insurance, raised retentions (that is, the amount of liability that a company is required to pay to defend and resolve a claim before any applicable insurance is provided), and limited the amount of insurance they will provide. Moreover, insurers typically provide only one-year policies.

Each year we negotiate with insurers to renew our director and officer insurance. Particularly in the current economic environment, we cannot be certain that we will be able to obtain sufficient director and officer liability insurance coverage in the future at acceptable rates and with acceptable deductibles and other limitations. Failure to obtain such insurance could materially harm our financial condition in the event that we are required to defend against and resolve any future securities class actions or other claims made against us or our management arising from the conduct of our operations. Further, the inability to obtain such insurance in adequate amounts may impair our future ability to retain and recruit qualified officers and directors.

Our Business Or Our Stock Price Could Be Adversely Affected By Issuance Of Preferred Stock.

Our board of directors is authorized to issue up to 5,882,352 shares of preferred stock with such dividend rates, liquidation preferences, voting rights, redemption and conversion terms and privileges as our board of directors, in its sole discretion, may determine. The issuance of shares of preferred stock may result in a decrease in the value or market price of our common stock, or our board of directors could use the preferred stock to delay or discourage hostile bids for control of us in which shareholders may receive premiums for their common stock or to make the possible sale of EMCORE or the removal of our management more difficult. The issuance of shares of preferred stock could adversely affect the voting and other rights of the holders of common stock and may depress the price of our common stock.

Certain Provisions Of New Jersey Law And Our Charter May Make A Takeover Of EMCORE Difficult Even If Such Takeover Could Be Beneficial To Some Of Our Shareholders.

New Jersey law and our certificate of incorporation, as amended, contain certain provisions that could delay or prevent a takeover attempt that our shareholders may consider in their best interests. Our board of directors is divided into three classes. Directors are elected to serve staggered three-year terms and are not subject to removal except for cause by the vote of the holders of at least 80% of our capital stock. In addition, approval by the holders of 80% of our voting stock is required for certain business combinations unless these transactions meet certain fair price criteria and procedural requirements or are approved by two-thirds of our continuing directors. We may in the future adopt other measures that may have the effect of delaying or discouraging an unsolicited takeover, even if the takeover were at a premium price or favored by a majority of unaffiliated shareholders. Certain of these measures may be adopted without any further vote or action by our shareholders and this could depress the price of our common stock.

The Price Of Our Common Stock May Fluctuate Widely In The Future.

EMCORE's stock price has experienced large swings over the last year, and may continue to fluctuate widely in the future. In fiscal 2005, our stock price was as high as \$6.12 per share and as low as \$1.46 per share. Volatility in the price of our common stock may be caused by other factors outside of our control, and may be unrelated or disproportionate to our operating results.

Factors such as quarterly fluctuations in financial results, the estimates and projections of industry analysts, and financial performance and other activities of other publicly traded companies in the semiconductor industry could cause the price of our common stock to fluctuate substantially. Similarly, the NASDAQ National Market has experienced and may continue to experience significant price and volume fluctuations, which could adversely affect the market price of our common stock without regard to our operating performance.

# ITEM 2. PROPERTIES.

The following chart contains certain information regarding each of EMCORE's principal facilities as of September 30, 2005. Except for the storage facility located in Somerset, NJ, each of these facilities contains office, marketing, sales, and R&D space.

		Approximate	
<b>Location</b>	<b>Function</b>	Sq. Feet	Terms (in fiscal year)
Somerset, New Jersey	Corporate Headquarters	18,716	Lease expires in 2007 (1)
· ·	Manufacturing of RF materials	19,500	Lease expires in 2007 (2)
	Storage facility	47,000	Lease expires in 2006 (1) (3)
Albuquerque, New Mexico	Manufacturing of photovoltaic and fiber optic products	145,000	Owned by EMCORE (4)
City of Industry, California	Manufacturing of photovoltaic panels	71,699	Lease expires in 2007
Alhambra, California	Manufacturing of CATV, FTTP, and satcom products	75,000	Lease expires in 2011 (1)
Santa Clara, California	Fiber optics sales and R&D facility	4,000	Lease expires in 2006
Ewing, New Jersey	CATV sales and R&D facility	8,880	Site license expires in Nov. 2005 (5)
Downers Grove, Illinois	Manufacturing of LX4 modules; R&D facility	11,700	Month to month

# Notes

- (1) Leases have the option to be renewed by EMCORE, subject to inflation adjustments.
- (2) EMCORE has the right of first offer to purchase the building in which the lease property is located.
- (3) EMCORE subleases this space to a third party.
- (4) EMCORE subleases approximately 20,000 square feet of this facility to third parties.
- (5) Limited transitional site license under Asset Purchase Agreement with JDS Uniphase.

# ITEM 3. LEGAL PROCEEDINGS.

We are involved in lawsuits and proceedings which arise in the ordinary course of business. There are no matters pending that we expect to be material in relation to our business, consolidated financial condition, results of operations, or cash flows.

# ITEM 4. SUBMISSION OF MATTERS TO A VOTE OF SECURITY HOLDERS.

No matters were submitted to a vote of security holders during the fourth quarter of fiscal 2005.

# **PART II**

# ITEM 5. MARKET FOR REGISTRANT'S COMMON EQUITY, RELATED STOCKHOLDER MATTERS, AND ISSUER PURCHASES OF EQUITY SECURITIES.

EMCORE's common stock is traded on the NASDAQ National Market and is quoted under the symbol "EMKR". The following table sets forth the quarterly high and low sale prices for EMCORE's common stock during the two most recent fiscal years.

	High	Low
Fiscal year ended September 30, 2004:		
First Quarter	6.13	\$2.75
Second Quarter	\$7.93	\$3.01
Third Quarter	\$5.15	\$2.46
Fourth Quarter	\$3.89	\$1.90
Fiscal year ended September 30, 2005:		
First Quarter	\$3.97	\$1.46
Second Quarter	\$3.77	\$2.25
Third Quarter	\$4.75	\$2.70
Fourth Quarter	\$6.12	\$4.00

The reported closing sale price of EMCORE's common stock on November 30, 2005 was \$6.14 per share. As of November 30, 2005, EMCORE had approximately 6,800 shareholders of record. EMCORE has never declared or paid dividends on its common stock since the company's formation. EMCORE currently does not intend to pay dividends on its common stock in the foreseeable future, so that it may reinvest any earnings in its business. The payment of dividends, if any, in the future is at the discretion of the Board of Directors.

#### **Equity Compensation Plan Information**

The following table sets forth the number of securities outstanding under each of EMCORE's stock option plans, the weighted average exercise price of such options, and the number of options available for grant under such plans, as of September 30, 2005.

Plan Category	Number of securities to be issued upon exercise of outstanding options, warrants and rights (a)	Weighted average exercise price of outstanding options, warrants and rights (b)	Number of securities remaining available for future issuance under equity compensation plans (excluding securities reflected in column (a))
Equity compensation plans approved by security holders	6,164,306	\$4.16	449,972
Equity compensation plans not approved by security holders	1,920	0.23	
Total	6,166,226	\$4.16	449,972

#### ITEM 6. SELECTED FINANCIAL DATA.

The following selected consolidated financial data of EMCORE's five most recent fiscal years ended September 30, 2005 is qualified by reference to, and should be read in conjunction with Management's Discussion and Analysis of Financial Condition and Results of Operations under Item 7 and Financial Statements and Supplemental Data under Item 8. The Statement of Operations data set forth below with respect to fiscal years 2005, 2004, and 2003, and the Balance Sheet data as of September 30, 2005 and 2004, are derived from EMCORE's audited financial statements included elsewhere in this document. The Statement of Operations data for fiscal years 2002 and 2001, and the Balance Sheet data as of September 30, 2003, 2002, and 2001, are derived from audited financial statements not included herein. Significant transactions that affect the comparability of EMCORE's operating results and financial condition include:

In November 2003, EMCORE sold its TurboDisc capital equipment business to a subsidiary of Veeco Instruments, Inc. (Veeco). EMCORE's financial statements have been reclassified to reflect the TurboDisc business as a discontinued operation for all prior periods presented.

# **Fiscal 2001:**

Interest income and interest expense reflect the May 2001 issuance of \$175.0 million aggregate principal amount of 5% convertible subordinated notes due in May 2006 (2006 Notes).

Other income included a net gain of \$5.9 million related to the settlement of litigation and a net gain of \$10.0 million in connection with the sale of the Uniroyal Optoelectronics LLC (UOE) joint venture.

Equity in net loss of unconsolidated affiliates included an approximate \$7.4 million charge associated with the UOE joint venture along with an approximate \$4.9 million charge associated with the GELcore joint venture.

Effective October 1, 2000, EMCORE changed its revenue recognition policy to defer the portion of revenue related to the installation of TurboDisc MOCVD systems until final acceptance. The net effect of this change was \$3.6 million.

#### **Fiscal 2002:**

In March 2002, EMCORE acquired certain assets of Tecstar for a total cash purchase price of approximately \$25.1 million.

EMCORE recorded pre-tax charges to income totaling \$40.7 million, which included: a) a severance SG&A charge of \$0.8 million related to employee termination costs; b) a non-cash SG&A charge of \$30.8 million related to impairment of certain fixed assets; c) an inventory write-down expense of \$7.7 million charged to cost of revenue; and d) an additional reserve for doubtful accounts of \$1.4 million which was charged to SG&A expense.

Financial Accounting Standards Board approved an accounting standard that no longer requires goodwill to be amortized.

Other expense included a charge of \$14.4 million associated with the write-off of two investments.

# **Fiscal 2003:**

In January 2003, EMCORE purchased Ortel for \$26.2 million in cash.

In December 2002, EMCORE purchased \$13.2 million principal amount of the 2006 Notes at prevailing market prices for approximately \$6.3 million. Total gain from debt extinguishment was \$6.6 million after netting unamortized debt issuance costs of approximately \$0.3 million.

#### **Fiscal 2004:**

In November 2003, EMCORE sold its TurboDisc capital equipment business to Veeco in a transaction that is valued at up to \$80.0 million. The net gain associated with the sale of the TurboDisc business totaled approximately \$19.6 million.

In February 2004, EMCORE exchanged approximately \$146.0 million, or 90.2%, of the 2006 Notes for approximately \$80.3 million aggregate principal amount of new 5% Convertible Senior Subordinated Notes due May 15, 2011 and approximately 7.7 million shares of EMCORE common stock. Total net gain from debt extinguishment was \$12.3 million.

SG&A expense included approximately \$1.2 million in severance-related charges.

Other expense included a charge of \$0.5 million associated with the write-down of an investment.

#### **Fiscal 2005:**

SG&A expense included approximately \$0.9 million in severance-related charges and \$2.3 million of City of Industry related charges.

EMCORE received a \$12.5 million net earn-out payment from Veeco in connection with the sale of the TurboDisc business.

#### **Selected Financial Data**

#### Balance Sheet Data As of September 30,

(in thousands)	2005	2004	2003	2002	2001
Cash, cash equivalents and marketable securities	\$ 40,175	\$ 51,572	\$ 28,439	\$ 84,181	\$ 147,661
Working capital	39,098	58,541	77,464	111,825	201,215
Total assets	206,287	213,243	232,439	285,943	403,553
Long-term liabilities	94,709	96,078	161,791	175,087	175,046
Shareholders' equity	\$ 75,563	\$ 85,809	\$ 44,772	\$ 81,950	\$ 197,127

# Statement of Operations Data For the fiscal years ended September 30,

For the fiscal years ended September 30,						
(in thousands)		FY 2005	FY 2004	FY 2003	FY 2002	FY 2001
Revenue	\$	127,603 \$	93,069 \$	60,284 \$	51,236 \$	53,473
Cost of revenue.		106,746	85,780	61,959	62,385	41,784
Gross profit (loss)		20,857	7,289	(1,675)	(11,149)	11,689
Operating expenses:						
Selling, general and administrative		25,136	21,927	21,637	47,295	15,714
Research and development		17,429	23,555	17,002	30,580	42,204
Goodwill amortization	_			<u>-</u> _	<u> </u>	1,147
Total operating expenses		42,565	45,482	38,639	77,875	59,065
Operating loss		(21,708)	(38,193)	(40,314)	(89,024)	(47,376)
Other (income) expenses:						
Interest income		(1,081)	(783)	(1,009)	(2,865)	(5,222)
Interest expense		4,844	6,156	8,288	8,936	3,240
Gain from debt extinguishment		-	(12,312)	(6,614)	-	-
Other expense (income)		-	500	-	14,388	(15,920)
Equity in net loss (income) of unconsolidated affiliates.		112	(789)	1,228	2,706	12,326
Total other expenses (income)		3,875	(7,228)	1,893	23,165	(5,576)
Loss from continuing operations		(25,583)	(30,965)	(42,207)	(112,189)	(41,800)
Discontinued operations:			(2.0.45)	2 (02	(1 = 5=0)	22.150
(Loss) income from discontinued operations		10.476	(2,045)	3,682	(17,572)	33,158
Gain on disposal of discontinued operations	_	12,476	19,584		<u> </u>	-
Income (loss) from discontinued operations		12,476	17,539	3,682	(17,572)	33,158
Net loss before cumulative effect of		(12.107)	(12.42()	(20, 525)	(120.7(1)	(0, (42)
a change in accounting principle		(13,107)	(13,426)	(38,525)	(129,761)	(8,642)
Cumulative effect of a change in accounting principle		<del></del>				(3,646)
Net loss	\$	(13,107) \$	(13,426) \$	(38,525) \$	(129,761) \$	(12,288)
Per share data:						
Basic and diluted per share data:						
Loss from continuing operations	\$	(0.54) \$	(0.72) \$	(1.14) \$	(3.07) \$	(1.21)
Income (loss) from discontinued operations		0.26	0.41	0.10	(0.48)	0.96
Cumulative effect of a change in accounting principle	_			<u> </u>	<u> </u>	(0.11)
Net loss	\$	(0.28) \$	(0.31) \$	(1.04) \$	(3.55) \$	(0.36)
Weighted average number of shares outstanding used in						
basic and diluted per share calculations		47,387	43,303	36,999	36,539	34,438

# ITEM 7. MANAGEMENT'S DISCUSSION AND ANALYSIS OF FINANCIAL CONDITION AND RESULTS OF OPERATION.

This Annual Report on Form 10-K includes forward-looking statements within the meaning of Section 27A of the Securities Act of 1933, as amended, and Section 21E of the Exchange Act of 1934. These forward-looking statements are based largely on our current expectations and projections as they relate to our future results, prospects, developments, and business strategies. These forward-looking statements may be identified by the use of terms and phrases such as "expects", "anticipates", "intends", "plans", "believes", "estimate", "predict", "target", "may", "could", "will", and variations of these terms and phrases including references to assumptions. These forward-looking statements are subject to known and unknown risks, business, economic, and other risks and uncertainties, that may cause actual results to be materially different from those discussed in these forward-looking statements. The cautionary statements made in this report should be read as being applicable to all forward-looking statements wherever they appear in this report. This discussion should be read in conjunction with the consolidated financial statements, including the related footnotes. If one or more of these risks or uncertainties materialize, or if underlying assumptions prove incorrect, our actual results may vary materially from those expected or projected.

#### **Company Overview**

EMCORE Corporation (EMCORE), a New Jersey corporation established in 1984, offers a broad portfolio of compound semiconductor-based components and subsystems for the broadband, fiber optic, satellite, solar and wireless communications markets. EMCORE has three operating segments: Fiber Optics, Photovoltaics, and Electronic Materials and Devices. Our integrated solutions philosophy embodies state-of-the-art technology, material science expertise, and a shared vision of our customer's goals and objectives to be leaders in the transport of video, voice and data over copper, hybrid fiber/coax (HFC), fiber, satellite, and wireless networks.

EMCORE's solutions include: optical components and subsystems for fiber-to-the-premise, cable television, and high speed data and telecommunications networks; solar cells, solar panels, and fiber optic ground station links for global satellite communications; and RF transistor materials for high bandwidth wireless communications systems, such as WiMAX and Wi-Fi Internet access and 3G mobile handsets and PDA devices.

Through its joint venture participation in GELcore, LLC, EMCORE plays a vital role in developing and commercializing next-generation High-Brightness LED technology for use in the general and specialty illumination markets.

#### **Management Summary**

We are an industry-leading company in the development and manufacture of optoelectronic and high-frequency products. By leveraging our broad compound semiconductor expertise to provide cost-effective components, subsystems, and systems, we are focused on six key markets:

- High-speed Fiber Optics for Telephony and Internet Core and Metro Networks
- High-speed Fiber Optics for Large Enterprise Data Communications, Super Computing, and Storage Area Networks
- Next-generation Cable TV and Fiber-to-the-Premise "Triple Play" Networks
- Satellite Communications, in Space and on the Ground
- Advanced Transistors and Amplifiers Used in High-Bandwidth Wireless Communications Systems, such as WiMAX and Wi-Fi Internet access and 3G mobile handsets and PDA devices
- Solid State Lighting for Specialty and Commercial Illumination

In fiscal 2005, demand for the Company's products was driven principally by increased communications bandwidth requirements and by expanded competition between telecommunications carriers, cable TV MSOs, and wireless network providers for the delivery of video, voice and data. We continued our leadership of the 10G Ethernet space, acquired JDSU's CATV business and privately-held Phasebridge to expand our leading positions in CATV and Specialty fiber products, launched our next-generation FTTP triplexer product, won several major satellite programs, and increased our 3G wireless and base station materials sales by over 50%.

In fiscal 2005, we significantly exceeded our revenue objectives, expanding the business by more than 37% over the prior year. We also continued our efforts to streamline operations and focus on bottom-line profitability. As a result, we attained our goal of dramatically improving gross margins, and achieved positive cash flows from operations in the September 30 fiscal quarter. We expect these growth trends to continue in fiscal 2006, as accelerating demand for our products has increased year-end sales backlog by 40% to over \$40 million.

Our primary objectives for the coming year are to achieve positive operating income during the second half of fiscal 2006 and positive net income by the end of fiscal 2006; to expand our satellite photovoltaics technologies into the terrestrial solar power markets; to continue our successful growth in digital fiber optics products and technologies; and to expand our defense and government markets activities across all operating segments.

We are operationally focused on driving profitable revenue growth based on our existing product lines, developing or acquiring next-generation technologies and high-margin products for our strategic markets, and continuing our business optimization efforts to manage costs and enhance productivity. While achieving 20-30% annual top-line growth, we intend to remove over \$10 million in COGS through material cost reductions, overseas contract manufacturing labor, and product design improvements.

#### Business Segments, Geographic Revenues, Customers and Backlog

The following table sets forth the revenues and percentage of total revenues attributable to each of EMCORE's operating segments for each of the past three fiscal years.

Product Revenues										
For the fiscal years ended September 30,	FY 2005		FY 2	004	FY 2003					
(in thousands)	Revenue	% of Revenue	Revenue	% of Revenue		Revenue	% of Revenue			
Fiber Optics	\$ 81,960	64.2%	\$ 56,169	60.4%	\$	32,658	54.2%			
Photovoltaics	33,407	26.2	25,716	27.6		18,196	30.2			
Electronic Materials and Devices	 12,236	9.6	11,184	12.0		9,430	15.6			
Total revenues	\$ 127,603	100.0%	\$ 93,069	100.0%	\$	60,284	100.0%			

The following table sets forth EMCORE's consolidated revenues by geographic region. Revenue was assigned to geographic regions based on the customers' or contract manufacturers' shipment locations.

Geographic Revenues For the fiscal years ended September 30,	FY 2005		FY 20	04	FY 20	03
(in thousands)	Revenue	% of Revenue	Revenue	% of Revenue	Revenue	% of Revenue
United States \$	107,956	84.6% \$	66,485	71.4%	\$ 44,136	73.2%
Asia and South America	13,728	10.8	15,912	17.1	9,018	15.0
Europe	5,919	4.6	10,672	11.5	7,130	11.8
Total revenues	127,603	100.0% \$	93,069	100.0%	\$ 60,284	100.0%

EMCORE is devoted to working directly with its customers from initial product design, product qualification and manufacturing to product delivery. We design and develop (i) process technology, (ii) material science expertise, (iii) optical sub-assemblies, and/or (iv) integrated module level products for use in our customers' end-use applications. EMCORE's customer base includes many of the largest semiconductor, telecommunications, data communications, and computer manufacturing companies in the world. In fiscal 2005, Cisco Systems, Inc. (Cisco) accounted for 19% of our total revenue. In fiscal 2004, Motorola, Inc. (Motorola) and Cisco accounted for 13% and 8% of our total revenue, respectively. In fiscal 2003, Motorola accounted for 14% of total revenue.

As of September 30, 2005, EMCORE had a backlog of approximately \$40.2 million as compared to a backlog of \$28.8 million as reported at September 30, 2004. We believe that substantially all of our backlog can be shipped during the next 12 months, with the exception of approximately \$0.6 million on a certain long-term contract. Given our current market environment, customers may delay shipment of certain orders and our backlog could also be adversely affected if customers unexpectedly cancel purchase orders accepted by us. A majority of EMCORE's products typically ship within the same quarter as when the purchase order is received; therefore, our backlog at any particular date is not necessarily indicative of actual revenue or the level of orders for any succeeding period.

The following table set forth operating loss attributable to each EMCORE operating segment.

Operating Loss by Segment For the fiscal years ended September 30,

(in thousands)	FY 2005	FY 2004	FY 2003
	F 1 2003	F 1 2004	F 1 2003
Operating loss by segment:			
Fiber Optics	\$ (13,681)	\$ (24,889)	, ,
Photovoltaics	(4,234)	(8,571)	(14,488)
Electronic Materials and Devices	(3,793)	(4,733)	(6,036)
Total operating loss	(21,708)	(38,193)	(40,314)
Other (income) expenses:			
Interest expense, net	3,763	5,373	7,279
Gain from debt extinguishment	-	(12,312)	(6,614)
Investment loss	-	500	_
Equity in net loss (income) of GELcore	112	(789)	1,228
Total other expenses (income)	3,875	(7,228)	1,893
Loss from continuing operations	\$ (25,583)	\$ (30,965)	\$ (42,207)

Long-lived assets (consisting of property, plant and equipment, goodwill and intangible assets) for each operating segment are as follows:

<b>Long-Lived Assets</b>
As of September 30,

115 of September 20,		
(in thousands)	 2005	2004
Fiber Optics	\$ 56,261	\$ 59,802
Photovoltaics	37,861	38,577
Electronic Materials and Devices	2,825	5,736
Total	\$ 96,947	\$ 104,115

## **Critical Accounting Policies**

The preparation of financial statements in conformity with accounting principles generally accepted in the United States of America requires management to make estimates and assumptions that affect the reported amounts of assets and liabilities and disclosure of contingent assets and liabilities at the date of the financial statements and the reported amounts of revenues and expenses during the reported period. Management bases estimates on historical experience and on various assumptions about the future that are believed to be reasonable based on available information. EMCORE's reported financial position or results of operations may be materially different under changed conditions or when using different estimates and assumptions, particularly with respect to significant accounting policies, which are discussed below. In the event that estimates or assumptions prove to differ from actual results, adjustments are made in subsequent periods to reflect more current information. EMCORE's most significant estimates relate to accounts receivable, inventory, warranty accruals, goodwill, intangibles, other long-lived assets, and revenue recognition.

Accounts Receivable. EMCORE regularly evaluates its accounts receivable and accordingly maintains allowances for doubtful accounts for estimated losses resulting from the inability of our customers to meet their financial obligation to us. The allowance is based on the age of receivables and a specific identification of receivables considered at risk. EMCORE classifies charges associated with the allowance for doubtful accounts as a SG&A expense. If the financial condition of our customers were to deteriorate, additional allowances may be required.

Inventory. Inventory is stated at the lower of cost or market, with cost being determined using the standard cost method. EMCORE reserves against inventory once it has been determined that: (i) conditions exist that may not allow the inventory to be sold for its intended purpose, (ii) the inventory's value is determined to be less than cost, (iii) or the inventory is determined to be obsolete. The charge related to inventory reserves is recorded as a cost of revenue. The majority of the inventory write-downs are related to estimated allowances for inventory whose carrying value is in excess of net realizable value and on excess raw material components resulting from finished product obsolescence. In most cases where EMCORE sells previously written down inventory, it is typically sold as a component part of a finished product. The finished product is sold at market price at the time resulting in higher average gross margin on such revenue. EMCORE does not track the selling price of individual raw material components that have been previously written off, since such raw material components usually are only a portion of

the resultant finished products and related sales price. EMCORE evaluates inventory levels at least quarterly against sales forecasts on a significant part-by-part basis, in addition to determining its overall inventory risk. Reserves are adjusted to reflect inventory values in excess of forecasted sales, as well as overall inventory risk assessed by management. We have incurred, and may in the future incur, charges to write-down our inventory. While we believe, based on current information, that the amount recorded for inventory is properly reflected on our balance sheet, if market conditions are less favorable than our forecasts, our future sales mix differs from our forecasted sales mix, or actual demand from our customers is lower than our estimates, we may be required to record additional inventory write-downs.

Valuation of Goodwill and Intangible Assets. Goodwill represents the excess of the purchase price of an acquired business or assets over the fair value of the identifiable assets acquired and liabilities assumed. Intangible assets consist primarily of intellectual property acquired and purchased intangible assets. Purchased intangible assets include existing and core technology, trademarks and trade names, and customer contracts. Intangible assets are amortized using the straight-lined method over estimated useful lives ranging from 1 to 5 years. EMCORE evaluates its goodwill and intangible assets for impairment on an annual basis, or whenever events or changes in circumstances indicate that the carrying value may not be recoverable. EMCORE last evaluated its goodwill and intangible assets during the quarter ended March 31, 2005. Circumstances that could trigger an impairment test include but are not limited to: a significant adverse change in the business climate or legal factors; an adverse action or assessment by a regulator; unanticipated competition; loss of key personnel; the likelihood that a reporting unit or significant portion of a reporting unit will be sold or otherwise disposed; results of testing for recoverability of a significant asset group within a reporting unit; and recognition of a goodwill impairment loss in the financial statements of a subsidiary that is a component of a reporting unit. The determination as to whether a write-down of goodwill or intangible assets is necessary involves significant judgment based on the short-term and long-term projections of the future performance of the reporting unit to which the goodwill or intangible assets are attributed. During fiscal 2005, 2004, and 2003, EMCORE tested for impairment of goodwill on an annual basis and did not record any impairment charges on any goodwill or intangible assets. As part of our quarterly review of financial results, we did not identify any impairment indicators that the carrying value of our goodwill may not be recoverable. In accordance with Statement of Financial Accounting Standard (SFAS) No. 142, Goodwill and Other Intangible Assets, the fair value of the reporting units was determined by using a valuation technique based on each reporting unit's weighted average revenue. Based on that analysis, we determined that the carrying amount of the reporting units did not exceed their fair value.

<u>Valuation of Long-lived Assets</u>. EMCORE reviews long-lived assets on an annual basis or whenever events or circumstances indicate that the assets may be impaired. A long-lived asset is considered impaired when its anticipated undiscounted cash flow is less than its carrying value. In making this determination, EMCORE uses certain assumptions, including, but not limited to: (a) estimates of the fair market value of these assets; and (b) estimates of future cash flows expected to be generated by these assets, which are based on additional assumptions such as asset utilization, length of service that assets will be used in our operations, and estimated salvage values. During fiscal 2005, 2004, and 2003, we recorded no impairment charges on any of EMCORE's long-lived assets.

Product Warranty Reserves. EMCORE provides its customers with limited rights of return for non-conforming shipments and warranty claims for certain products. In accordance with Financial Accounting Standards Board (FASB) Interpretation No. 45, Guarantor's Accounting and Disclosure Requirements for Guarantees, Including Indirect Guarantees of Indebtedness of Others, EMCORE makes estimates using historical experience rates as a percentage of revenue and accrues estimated warranty expense as a cost of revenue. We estimate the costs of our warranty obligations based on our historical experience of known product failure rates, use of materials to repair or replace defective products and service delivery costs incurred in correcting product failures. In addition, from time to time, specific warranty accruals may be made if unforeseen technical problems arise. Should our actual experience relative to these factors differ from our estimates, we may be required to record additional warranty reserves. Alternatively, if we provide more reserves than we need, we may reverse a portion of such provisions in future periods.

Revenue Recognition. Revenue is generally recognized upon shipment provided persuasive evidence of a contract exists, (such as when a purchase order or contract is received from a customer), the price is fixed, the product meets its specifications, title and ownership have transferred to the customer, and there is reasonable assurance of collection of the sales proceeds. In those few instances where a given sale involves post shipment obligations, formal customer acceptance documents, or subjective rights of return, revenue is not recognized until all post-shipment conditions have been satisfied and there is reasonable assurance of collection of the sales proceeds. The majority of our products have shipping terms that are free on board (FOB) or free carrier alongside (FCA) shipping

point, which means that EMCORE fulfills its delivery obligation when the goods are handed over to the freight carrier at our shipping dock. This means the buyer bears all costs and risks of loss or damage to the goods from that point. In certain cases, EMCORE ships its products cost insurance and freight (CIF). Under this arrangement, revenue is recognized under FCA shipping point terms, but EMCORE pays (and bills the customer) for the cost of shipping and insurance to the customer's designated location. EMCORE accounts for shipping and related transportation costs by recording the charges that are invoiced to customers as revenue, with the corresponding cost recorded as cost of revenue. In those instances where inventory is maintained at a consigned location, revenue is recognized only when our customer pulls product for its use and title and ownership have transferred to the customer. In rare occurrences, at a customer's request, EMCORE enters into bill and hold transactions whereby title and risk of loss transfers to the customer, but carriage to the customer does not occur until a specified later date. EMCORE recognizes revenue associated with the sale of product from bill and hold arrangements when the product is complete, ready for delivery, and all bill and hold criteria have been met. There were no bill and hold arrangements as of September 30, 2005, 2004, or 2003.

Distributors - EMCORE uses a number of distributors around the world. In accordance with Staff Accounting Bulletin No. 104, Revenue Recognition, EMCORE recognizes revenue upon shipment of product to these distributors. Title and risk of loss pass to the distributors upon delivery, and our distributors are contractually obligated to pay EMCORE on standard commercial terms, just like our other direct customers. EMCORE does not sell to its distributors on consignment and, except in the event of a product discontinuance, does not give distributors a right of return.

Solar Panel Contracts - EMCORE records revenues from certain solar panel contracts using the percentage-of-completion method. Revenue is recognized in proportion to actual costs incurred compared to total anticipated costs expected to be incurred for each contract. If estimates of costs to complete long-term contracts indicate a loss, a provision is made for the total loss anticipated. EMCORE has numerous contracts that are in various stages of completion. Such contracts require estimates to determine the appropriate cost and revenue recognition. EMCORE uses all available information in determining dependable estimates of the extent of progress towards completion, contract revenues, and contract costs. Estimates are revised as additional information becomes available. At September 30, 2005 and 2004, EMCORE's accrued program losses totaled approximately \$23,000 and \$120,000, respectively.

Government R&D Contracts - R&D contract revenue represents reimbursement by various U.S. government entities, or their contractors, to aid in the development of new technology. The applicable contracts generally provide that EMCORE may elect to retain ownership of inventions made in performing the work, subject to a non-exclusive license retained by the government to practice the inventions for government purposes. The R&D contract funding may be based on a cost-plus, cost reimbursement, cost-share, or a firm fixed price arrangement. The amount of funding under each R&D contract is determined based on cost estimates that include both direct and indirect costs. Cost-plus funding is determined based on actual costs plus a set margin. As we incur costs under cost reimbursement type contracts, we record revenue. Contract costs include material, labor, special tooling and test equipment, subcontracting costs, as well as an allocation of indirect costs. For cost-share contracts, the actual costs of performance are divided between the U.S. government and EMCORE based on the R&D contract terms. An R&D contract is considered complete when all significant costs have been incurred, milestones have been reached, and any reporting obligations to the customer have been met. Revenues from government R&D contracts amounted to approximately \$11.8 million. \$4.6 million and \$5.2 million for the years ended September 30, 2005, 2004, and 2003 respectively.

The above listing is not intended to be a comprehensive list of all of our accounting policies. In many cases, the accounting treatment of a particular transaction is specifically dictated by generally accepted accounting principles (GAAP). There also are areas in which management's judgment in selecting any available alternative would not produce a materially different result. See our audited consolidated financial statements and notes thereto included in this Annual Report on Form 10-K, which contain a discussion of our accounting policies and other required GAAP disclosures.

#### **Results of Operations**

The following table sets forth the consolidated statements of operations data of EMCORE expressed as a percentage of total revenues for the fiscal years ended September 30, 2005, 2004, and 2003.

Statement of Operations Data			
For the fiscal years ended September 30,	FY 2005	FY 2004	FY 2003
Revenue	100.0%	100.0%	100.0%
Cost of revenue	83.7	92.2	102.8
Gross profit (loss)	16.3	7.8	(2.8)
Operating expenses:			
Selling, general and administrative	19.7	23.5	35.9
Research and development	13.6	25.3	28.2
Total operating expenses	33.3	48.8	64.1
Operating loss	(17.0)	(41.0)	(66.9)
Other (income) expenses:			
Interest expense, net	3.0	5.7	12.1
Gain from debt extinguishment	-	(13.2)	(11.0)
Investment loss	-	0.5	-
Equity in net (income) loss of GELcore	0.1	(0.8)	2.0
Total other (income) expenses	3.1	(7.8)	3.1
Loss from continuing operations	(20.1)	(33.2)	(70.0)
Discontinued operations:			
(Loss) income from discontinued operations	-	(2.2)	6.1
Gain on disposal of discontinued operations	9.8	21.0	-
Income from discontinued operations	9.8	18.8	6.1
Net loss	(10.3)%	(14.4)%	(63.9)%

#### Comparison of Fiscal Years Ended September 30, 2005 and 2004

#### **Consolidated Revenue**

EMCORE's consolidated revenue increased \$34.5 million or 37% to \$127.6 million in fiscal 2005 from \$93.1 million in fiscal 2004. All three of EMCORE's operating segments: Fiber Optics, Photovoltaics and Electronic Materials and Devices, posted revenue increases year over year. On a product line basis, fiber optics revenues increased \$25.8 million or 46%, photovoltaic revenues increased \$7.7 million or 30%, and revenues from electronic materials and devices increased \$1.0 million or 9% from the prior year. International sales accounted for 15% of revenues in fiscal 2005 and 29% in fiscal 2004. Revenue from government contracts increased \$7.2 million to \$11.8 million in fiscal 2005 from \$4.6 million in fiscal 2004. With increased focus on energy conservation, national security, and fiber optic communications, we expect revenues from government contracts to increase significantly in fiscal 2006. A comparison of revenue earned at each of EMCORE's operating segments follows:

#### Fiber Optics

Over the past several years, communications networks have experienced dramatic growth in data transmission traffic due to worldwide Internet access, e-mail, and e-commerce. As Internet content expands to include full motion video on-demand, HDTV, multi-channel high quality audio, online video conferencing, image transfer, online multi-player gaming, and other broadband applications, the delivery of such data will place a greater demand on available bandwidth and require the support of higher capacity networks. The bulk of this traffic, which continues to grow at a very high rate, is already routed through the optical networking infrastructure used by local and long distance carriers, as well as Internet service providers. Optical fiber offers substantially greater bandwidth capacity, is less error prone, and is easier to administer than older copper wire technologies. As greater bandwidth capability is delivered closer to the end user, increased demand for higher content, real-time, interactive visual and audio content is expected. We believe that EMCORE is well positioned to benefit from the continued deployment of these higher capacity fiber optic networks.

EMCORE's Fiber Optics segment provides optical components, subsystems and systems that enable the transmission of video, voice and data over high-capacity fiber optic cables. Our products enable information that is encoded on light signals to be transmitted, routed (switched) and received in communication systems. EMCORE's Fiber Optics segment serves the cable television (CATV), fiber-to-the-premise (FTTP), telecommunications, data and satellite communications, storage area network and, increasingly, the defense and homeland security markets.

Annual revenues increased \$25.8 million or 46% to \$82.0 million in fiscal 2005 from \$56.2 million in fiscal 2004. On a quarterly basis, fiscal 2005 revenues were \$17.7 million, \$19.0 million, \$21.1 million, and \$24.2 million compared to fiscal 2004 quarterly revenues of \$15.5 million, \$14.2 million, \$11.9 million, and \$14.6 million. Increased sales volume of 10G Ethernet transceiver modules and CATV and FTTX components were the reason for the significant increase in annual revenues. The communications industry in which we participate in continues to be dynamic. The driving factor is the competitive environment that exists between cable operators, telephone companies, and satellite and wireless service providers. Each are rapidly investing capital to deploy a converging multi-service network capable of delivering "triple play services", i.e. digitalized video, voice and data content, bundled as a service provided by a single communication provider. As a market leader in radio frequency (RF) transmission over fiber products for the CATV industry, EMCORE enables cable companies to offer multiple forms of communications to meet the expanding demand for high-speed Internet, on-demand and interactive video, and other new services (such as HDTV and VOIP). Television is also undergoing a major transformation, as the US government requires television stations to broadcast exclusively in digital format, abandoning the analog format used for decades. Although the transition date for digital transmissions is not expected for several years, the buildout of these television networks has already begun. To support the telephone companies plan to offer competing video, voice and data services through the deployment of new fiber-based systems, EMCORE has developed and maintains customer qualified FTTP components and subsystem products. Our CATV and FTTP products include broadcast analog and digital fiber optic transmitters, quadrature amplitude modulation (QAM) transmitters, video receivers, and passive optical network (PON) transceivers.

As part of our strategy, we are committed to identifying strategic opportunities that either compliment or broaden our markets. In May 2005, EMCORE acquired the analog CATV and RF over fiber specialty businesses from JDS Uniphase Corporation (JDSU). This acquisition is expected to 1) solidify our leadership position in the CATV marketplace; 2) offer an optimal path to higher volume with improved overall product margins; and 3) expand our product line offering while broadening our customer base in the CATV market segment. The CATV product line purchased from JDSU contributed approximately \$4.0 million in additional revenues during fiscal 2005.

During fiscal 2005, EMCORE also experienced increased demand for its existing parallel optical products: SNAP-12<sup>TM</sup> and SmartLink<sup>TM</sup> transceivers. Fiber optics revenue represented 64% and 60% of EMCORE's total revenues in fiscal 2005 and 2004, respectively. Significant customers for the fiber optics product line include: Agilent Technologies, Inc., Alcatel, Aurora Networks, BUPT-GUOAN Broadband, C-Cor Electronics, Cisco, Finisar, Hewlett-Packard Corporation, Intel Corporation, JDSU, Motorola, Network Appliance, Scientific-Atlanta, Inc., Sycamore Networks, Inc., and Tellabs. As a result of successful customer product qualifications and the recent increase in order backlog, annual fiber optics revenues are expected to increase by approximately 20% in fiscal 2006.

#### **Photovoltaics**

EMCORE serves the global satellite communications market by providing advanced solar cell products and solar panels. Compound semiconductor solar cells are used to power satellites because they are more resistant to radiation levels in space and convert substantially more power from light, consequently weighing less per unit of power than silicon-based solar cells. These characteristics increase satellite useful life, increase payload capacity, and reduce launch costs. EMCORE's Photovoltaics segment designs and manufactures multi-junction compound semiconductor solar cells for both commercial and military satellite applications. We currently manufacture and sell one of the most efficient and reliable, radiation resistant advanced triple-junction solar cells in the world, with an average "beginning of life" efficiency of 27.5%. EMCORE is also the only manufacturer to supply true monolithic bypass diodes, for shadow protection, utilizing several EMCORE patented methods. A satellite's broadcast success and corresponding revenue depend on its power efficiency and its capacity to transmit data. EMCORE also provides covered interconnect cells (CICs) and solar panel lay-down services, giving us the capacity to manufacture complete solar panels. We can provide satellite manufacturers with proven integrated satellite power solutions that considerably improve satellite economics. Satellite manufacturers and solar array integrators rely on EMCORE to meet their satellite power needs with our proven flight heritage. Through well-established partnerships with major satellite manufacturers and a proven manufacturing process, we play a vital role in the evolution of satellite communications around the world.

Annual revenues increased \$7.7 million or 30% to \$33.4 million in fiscal 2005 from \$25.7 million in fiscal 2004. On a quarterly basis, fiscal 2005 revenues were \$7.5 million, \$7.8 million, \$8.8 million, and \$9.3 million compared to fiscal 2004 quarterly revenues of \$4.5 million, \$6.1 million, \$6.8 million, and \$8.3 million. The increase in revenue was attributable to both increases in solar cell orders and government research contracts. Government contract revenues for photovoltaics products were \$9.4 million and \$2.8 million in fiscal years 2005 and 2004, respectively.

The space power generation market continues to depend on government programs as a result of significant sales price erosion for commercial solar products. Commercial satellite awards decreased from 19 in calendar year 2003 to 13 in calendar year 2004. Commercial satellite awards have increased to 17 through the first 9 months of calendar 2005, representing a modest recovery. There have been indications that the commercial satellite market is improving to some degree as future awards are anticipated for high definition TV, satellite radio and advanced mobile services. Military procurement remains steady, and we are focusing on gaining market share in that area.

EMCORE is presently engaged in a solar cell development and production program for a major US aerospace corporation based on our commercial BTJ photovoltaics technology. The initial phases of this long-term cost reimbursable contract are focused on technology development and manufacturing optimization. Establishment of a volume production capacity for this product is being performed by EMCORE at reduced margins in order to minimize program ramp-up costs for our customer. Over the next 2 to 3 years, the program scope could exceed \$40.0 million in development and production revenues.

EMCORE is adapting its high efficiency solar cell product for terrestrial applications. Intended for use with solar concentrator systems, these cells have already been measured at 35% efficiency and further improvements are anticipated. We believe that these systems will be competitive with silicon technologies because they are more efficient than silicon and, therefore, benefit more from concentration than silicon. With energy prices at all time highs, the demand for alternative energy sources continues to gain momentum. The terrestrial solar cell market is currently estimated at \$7 billion, growing at a 28% CAGR, and is expected to reach \$30 billion by 2010, according to CSLA Asia-Pacific Markets. EMCORE is working with several concentrator systems manufacturers to develop system elements for this product line.

Photovoltaics revenue represented 26% and 28% of EMCORE's total revenues for fiscal 2005 and 2004, respectively. Significant customers for the photovoltaics product line include Boeing, General Dynamics, ISRO, Lockheed Martin, Loral Space Systems. In fiscal 2006, we expect to see increased applications for our solar cells in terrestrial products, as well as in the commercial satellite industry that continues to develop a communications backbone for video, voice and data networks. As a result, annual photovoltaics revenues are expected to increase by approximately 30% in fiscal 2006.

#### **Electronic Materials & Devices**

EMCORE's RF materials are compound semiconductor wafers used in wireless communications. These materials have a broader bandwidth and superior performance at higher frequencies compared to silicon-based materials. EMCORE's Electronic Materials and Devices (EMD) segment currently produces both GaAs and GaN based transistor wafers. For GaAs materials, EMD produces 4-inch and 6-inch wafers for three different applications: InGaP hetero-junction bipolar transistors (HBTs), pseudomorphic high electron mobility transistor wafers (pHEMTs), and enhancement-mode pHEMT transistor wafers (E-modes). For GaN materials, EMD produces 2-inch, 3-inch, and 4-inch AlGaN/GaN HEMT materials. Recently, EMCORE has also combined into a single RF structure, InGaP HBT and pHEMT materials (combinational materials).

Revenues from EMCORE's EMD segment increased \$1.0 million or 9% to \$12.2 million in fiscal 2005 from \$11.2 million in fiscal 2004. On a quarterly basis, fiscal 2005 revenues were \$1.8 million, \$3.6 million, \$3.3 million, and \$3.5 million compared to fiscal 2004 quarterly revenues of \$3.1 million, \$2.9 million, \$2.6 million, and \$2.6 million. Government contract revenues for EMCORE's EMD products were \$2.4 million and \$1.8 million in fiscal years 2005 and 2004, respectively. In the first half of fiscal 2005, development of advanced GaN RF material was funded primarily through government contract programs administered by The Defense Advanced Research Projects Agency (DARPA) and the United States Air Force. EMCORE expects continued funding from contracts during fiscal 2006, with some of this funding transitioning to commercial business. Overall, the market that this segment competes in is highly competitive, raw materials are extremely expensive, and average selling prices have been declining over the past several years. Management anticipates the broader acceptance of GaAs Combinational Materials, and introduction of new GaN RF materials to drive revenue growth in fiscal 2006. Both of these materials are expected

to be well utilized by major RF product manufacturers in both infrastructure and wireless devices. EMD's revenue represented 10% and 12% of EMCORE's total revenues for fiscal 2005 and 2004, respectively. Significant customers for the EMD product line include Anadigics, Inc., Freescale Semiconductor, Inc. (Freescale), RFMD and Triquint. As a result of successful customer product qualifications and the recent increase in order backlog, annual EMD revenues are expected to increase by approximately 20% in fiscal 2006.

#### **Gross Profit**

Gross profit increased \$13.6 million to \$20.9 million in fiscal 2005 from \$7.3 million in fiscal 2004. Compared to the prior year, gross margins increased to 16% from 8%. On a segment basis, margins for fiber optics increased from 12% in fiscal 2004 to 18% in fiscal 2005 due to increased revenues and improvement on material costs. Margins for the photovoltaics segment improved from (8%) in fiscal 2004 to 14% in fiscal 2005 due to increased revenues, completion of profitable solar panel contracts and significant improvement on manufacturing metrics and yields. Margins for the EMD segment decreased from 25% in fiscal 2004 to 12% in fiscal 2005 due to declining selling prices and higher raw material and facility costs.

Factors that contributed to the increase in gross profit include the introduction of new products where we were first to market which allowed for favorable pricing, lower unabsorbed overhead variances due to higher revenue levels and favorable product mix shifts. These factors were slightly offset by declining average selling prices, which is a gross profit pressure that is expected to remain for the foreseeable future. Actions designed to improve our gross margins (through product mix improvements, cost reductions associated with product transfers and product rationalization, and yield and quality improvements, among other things) continue to be a principal focus for us.

Many of our expenses, particularly those relating to capital equipment, debt service, and manufacturing overhead are fixed. Improvement to gross margins is highly dependent upon the amount of revenue EMCORE earns. As revenues increase, our margins should increase as well since a significant portion of our facility costs is fixed, so higher throughput should result in lower costs per unit produced. Management does expect gains in gross margins to be somewhat offset by lower sales prices due to competitive pricing pressures.

#### **Operating Expenses**

Selling, General and Administrative. SG&A expenses increased \$3.2 million or 15% to \$25.1 million in fiscal 2005 from \$21.9 million in fiscal 2004. This increase is a direct result of acquisition-related charges, costs incurred as we fully implemented the requirements of the Sarbanes-Oxley Act of 2002, in particular, Section 404 thereof, the continued investment in personnel strategic to our business, severance charges, and expenses associated with the Company's April 2005 announcement to consolidate its City of Industry, California location to New Mexico. As a percentage of revenue, SG&A decreased from 24% to 20%. Fiscal 2005 SG&A expense included approximately \$0.9 million in severance-related charges and approximately \$2.3 million in expenses related to the City of Industry facility. The severance-related charges were provided to 54 employees that were involuntary affected by a reduction in workforce. In fiscal 2004, EMCORE incurred \$1.2 million in severance-related charges related to employee termination costs for 110 employees. We intend to continue to aggressively address our SG&A expenses and reduce these expenses as, and when, opportunities arise.

In April 2005, EMCORE announced plans to consolidate solar panel operations into a state-of-the-art facility located in Albuquerque, New Mexico. The establishment of a modern solar panel manufacturing facility, adjacent to the Albuquerque solar cell fabrication operations, should enable superior consistency, as well as reduced manufacturing costs. In connection with this plan, EMCORE's Photovoltaics operating segment recorded charges consisting of fixed asset disposals totaling \$0.4 million and other exit costs totaling approximately \$1.9 million for total City of Industry related costs of \$2.3 million. Asset disposals relate to equipment that has been abandoned for disposal. Other exit charges relate to consolidation of excess facilities and other costs associated with exiting business activities. All of the City of Industry related charges, except for the asset impairments will result in cash outflows.

In August 2005, EMCORE announced the receipt of a photovoltaic contract valued in excess of \$8.0 million. This contract also contains options for several additional sets of solar panels with deliveries through early 2007. As a result of this contract award and the requirement of an accelerated delivery schedule, EMCORE resumed production operations at its City of Industry, California facility to support this new effort. As a result, until the facility closes, EMCORE no longer classifies these expenses as restructuring charges, but includes them in selling, general and administrative expenses and refers to them as City of Industry related charges. Total City of Industry related charges

during fiscal 2005 amounted to \$2.3 million. Production operations at the California facility will be discontinued during fiscal 2006 and completely closed by March 2007.

By consolidating operations into a single location, EMCORE Photovoltaics expects to realize annual cost savings in fiscal 2007 and beyond, which will enable us to better compete in the terrestrial and space power markets. New estimates of the projected shutdown costs and timeline remain to be determined at this time, as they depend in part upon whether any of the contractual options described above are exercised by the customer. However, the projected total cost associated with the closure of EMCORE's California solar panel facility is expected to decrease due to a reduction in contract termination costs.

Research and Development. The semiconductor industry is characterized by rapid changes in process technologies with increasing levels of functional integration. Our R&D efforts have been sharply focused to maintain our technology leadership position by working to improve the quality and attributes of our product lines. We also invest significant resources to develop new products and production technology to expand into new market opportunities by leveraging our existing technology base and infrastructure. Our efforts are focused on designing new proprietary processes and products, on improving the performance of our existing materials, components, and subsystems, and on reducing costs in the product manufacturing process.

R&D expenses decreased \$6.1 million or 26% to \$17.4 million in fiscal 2005 from \$23.5 million in fiscal 2004. As a percentage of revenue, R&D decreased from 25% to 14%. The primary reason for the annual decrease in R&D expense was the divestiture of product technology. In April 2005, EMCORE divested a R&D project that was focused on gallium nitride (GaN)-based power electronic devices for the power device industry. The new company, Velox Semiconductor Corporation (Velox), raised \$6.0 million from various venture capital partnerships. Five EMCORE employees transferred to Velox as full-time personnel and EMCORE contributed intellectual property and equipment, receiving a 19.2% stake in Velox. As of September 30, 2005, the recorded value of EMCORE's investment in Velox was approximately \$1.3 million.

The reduction in annual R&D expense is also due to several new products that were launched during fiscal 2005. We believe that recently completed R&D projects have the potential to greatly improve our competitive position and drive revenue growth in the next few years. Listed below are a couple of examples:

- In the FTTP market, EMCORE has developed an integrated PON transceiver utilizing Ortel's industry leading video technology. EMCORE's PON transceiver has been customer qualified and is now in production.
- In the photovoltaics market, EMCORE has developed a high efficiency solar cell product for terrestrial applications. Intended for use in concentrated sunlight, these cells have been measured at greater than 35% efficiency at 500 suns.

As part of the ongoing effort to cut costs, many of our projects are to develop lower cost versions of our existing products and of our existing processes. Also, we have implemented a program to focus research and product development efforts on projects that we expect to generate returns within one year. As a result, EMCORE reduced overall R&D costs as a percentage of revenue without, we believe, jeopardizing future revenue opportunities. In fiscal 2006, management expects R&D to continue to decline as a percentage of revenue as products previously under development are released to production. Our technology and product leadership is an important competitive advantage. Driven by current and anticipate demand, we will continue to invest in new technologies and products that offer our customers increased efficiency, higher performance, improved functionality, and/or higher levels of integration.

#### Other Income & Expenses

*Interest Expense, net.* Interest expense, net decreased \$1.6 million, or 30%, to \$3.8 million in fiscal 2005 from \$5.4 million in fiscal 2004. This decrease is primarily due to the retirement of approximately \$65.7 million of EMCORE's subordinated debt through a debt exchange accomplished in February 2004.

Gain From Debt Extinguishment. In February 2004, EMCORE exchanged approximately \$146.0 million, or 90.2%, of the remaining 2006 Notes for approximately \$80.3 million aggregate principal amount of new 5% Convertible Senior Subordinated Notes due May 15, 2011 and approximately 7.7 million shares of EMCORE common stock. As a result of this transaction, EMCORE recorded a net gain from early debt extinguishment of approximately \$12.3 million.

Investment Loss. In February 2002, EMCORE purchased \$1.0 million of preferred stock of Archcom Technologies, Inc., a venture-funded, start-up optical networking components company that designs, manufactures and markets a series of high performance lasers and photodiodes for datacom and telecom industries. In fiscal 2004, EMCORE chose not to participate in an equity offering at Archcom, which diluted EMCORE's ownership in half to \$0.5 million.

Equity in Net Loss (Income) of GELcore. EMCORE's portion of equity in GELcore decreased \$0.9 million to a net loss of approximately \$0.1 million in fiscal 2005 from net income of approximately \$0.8 million in fiscal 2004. In fiscal 2005, on a quarterly basis, EMCORE's share of GELcore's operating results was \$0.4 million, \$(0.3) million, \$(0.8) million and \$0.6 million. In fiscal 2004, on a quarterly basis, EMCORE's share of GELcore's operating results was \$0.3 million, \$(0.1) million, \$0.4 million and \$0.2 million. The annual decrease was due to costs associated with the transfer of operations from GELcore's Lechine, Quebec manufacturing facility to Mexico, which was completed in July 2005. GELcore incurred approximately \$1.6 million of costs related to this transfer, of which EMCORE's share was approximately \$0.8 million.

Income Taxes. As a result of its losses, the Company did not incur any income tax expense in either fiscal 2005 or 2004. Realization of the deferred tax assets is dependent upon future earnings, if any, the timing and amount of which are uncertain. Accordingly, the net deferred tax assets have been fully offset by a valuation allowance. As of September 30, 2005, the Company had Federal and State tax net operating loss carryforwards of approximately \$278.0 million and \$176.0 million, respectively, that expire in the years 2006 through 2025. The Company is incorporated in the State of New Jersey, which presently has a moratorium on the use of tax net operating loss carryforwards due to state government budget deficits.

Discontinued Operations. EMCORE sold its TurboDisc capital equipment business in an asset sale in November 2003 to a subsidiary of Veeco Instruments Inc. (Veeco) in a transaction that is valued at up to \$80.0 million. The selling price was \$60.0 million in cash at closing, with an additional aggregate maximum payout of \$20.0 million over the next two years. In March 2005, EMCORE received \$13.2 million of earn-out payment from Veeco in connection with its first year of net sales of TurboDisc products. After offsetting this receipt against expenses related to the discontinued operation, EMCORE recorded a net gain from the disposal of discontinued operations of \$12.5 million. EMCORE's maximum second year earn-out payment from Veeco is \$6.8 million. Based upon currently available information, EMCORE cannot predict whether it will receive a second year earn-out payment from Veeco because calendar year 2005 revenues from the TurboDisc capital equipment business may not exceed the minimum revenue earn-out threshold. During fiscal 2004, EMCORE recognized a net loss from discontinued operations of \$2.0 million and a gain on the disposal of the TurboDisc capital equipment business of \$19.6 million. EMCORE does not have any material contingent liabilities resulting from this sale of this business.

#### Comparison of Fiscal Years Ended September 30, 2004 and 2003

### **Consolidated Revenue**

EMCORE's consolidated revenue increased \$32.8 million or 54% to \$93.1 million in fiscal 2004 from \$60.3 million in fiscal 2003. All three of EMCORE's operating segments: Fiber Optics, Photovoltaics and Electronic Materials and Devices, posted revenue increases year over year. On a product line basis, fiber optics revenues increased \$23.5 million or 72%, photovoltaic revenues increased \$7.5 million or 41%, and revenues from electronic materials and devices increased \$1.8 million or 19% from the prior year. International sales accounted for 29% of revenues in fiscal 2004 and 27% in fiscal 2003. Revenue from government contracts decreased \$0.6 million to \$4.6 million in fiscal 2004 from \$5.2 million in fiscal 2003.

#### Fiber Optics

In fiscal 2004, EMCORE acquired two fiber optics businesses that complement the transceiver module product line. In October 2003, EMCORE acquired Molex Inc.'s 10G Ethernet transceiver business (Molex), and in June 2004, EMCORE purchased Corona Optical Systems, Inc. (Corona), a parallel optics company. In January 2003, EMCORE acquired Agere's System's, Inc.'s CATV transmission systems, telecom access, and satellite communication components business, formerly Ortel Corporation (Ortel).

Annual revenues increased \$23.5 million or 72% to \$56.2 million in fiscal 2004 from \$32.7 million in fiscal 2003. On a quarterly basis, fiscal 2004 revenues were \$15.5 million, \$14.2 million, \$11.9 million, and \$14.6 million compared to fiscal 2003 quarterly revenues of \$2.3 million, \$9.7 million, \$11.2 million, and \$9.5 million. In fiscal 2003, Ortel was part of EMCORE for approximately three quarters. The first quarter of fiscal 2004 experienced an unexpected increase in Ortel sales volumes due to one-time buys from our customers. But the third and fourth quarter were lower due to reduced customer demand. The decrease in revenues in the third quarter of fiscal 2004 was a direct result of a LX4 product launch delay. Supply chain issues caused the delay; specifically, a vendor

supplied contaminated material that was not identified until testing of the finished modules. To maintain the integrity of our business and product line, management decided not to ship the finished modules because of the risk of warranty returns. The LX4 product was successfully launched in July 2004. Fiber optics revenue represented 60% and 54% of EMCORE's total revenues in fiscal 2004 and 2003, respectively.

#### **Photovoltaics**

Annual revenues increased \$7.5 million or 41% to \$25.7 million in fiscal 2004 from \$18.2 million in fiscal 2003. On a quarterly basis, fiscal 2004 revenues were \$4.5 million, \$6.1 million, \$6.8 million, and \$8.3 million compared to fiscal 2003 quarterly revenues of \$5.1 million, \$5.2 million, \$3.0 million, and \$4.9 million. Government contract revenues for photovoltaics products were \$2.8 million and \$2.7 million in fiscal years 2004 and 2003, respectively. The increase in revenue is attributable to the receipt of two significant solar contracts that were delayed from the prior year. Photovoltaics revenue represented 28% and 30% of EMCORE's total revenues for fiscal 2004 and 2003, respectively.

#### **Electronic Materials & Devices**

Revenues from the EMD segment increased \$1.8 million or 19% to \$11.2 million in fiscal 2004 from \$9.4 million in fiscal 2003. On a quarterly basis, fiscal 2004 revenues were \$3.1 million, \$2.9 million, \$2.6 million, and \$2.6 million compared to fiscal 2003 quarterly revenues of \$2.0 million, \$2.0 million, \$2.7 million, and \$2.7 million. Government contract revenues for EMD products were \$1.8 million and \$2.5 million in fiscal years 2004 and 2003, respectively. The increase in revenues was due in part to EMCORE broadening its relationship with ANADIGICS, Inc. by entering into a preferred supplier agreement in the second quarter of fiscal 2004. EMD's revenue represented 12% and 16% of EMCORE's total revenues for fiscal 2004 and 2003, respectively.

#### **Gross Profit (Loss)**

Gross profit increased \$9.0 million to \$7.3 million in fiscal 2004 from (\$1.7) million in fiscal 2003. Compared to the prior year, gross margins increased from (2.8%) to 7.8% of revenue. On a product line basis, margins for fiber optics increased from 10.4% in fiscal 2003 to 11.8% in fiscal 2004, margins for photovoltaics improved from (31.5%) in fiscal 2003 to (8.2%) in fiscal 2004 and margins for the electronic materials and devices product line increased slightly as well. Gross margins were negatively impacted by the underutilization of fixed costs and overhead resulting from expansions previously deployed through fiscal 2001.

#### **Operating Expenses**

Selling, General and Administrative. SG&A expenses increased \$0.3 million or 1% to \$21.9 million in fiscal 2004 from \$21.6 million in fiscal 2003. As a percentage of revenue, SG&A significantly decreased from 36% in fiscal 2003 to 24% in fiscal 2004. In fiscal 2004, EMCORE incurred \$1.2 million in severance-related charges related to employee termination costs for 110 employees. In the fourth quarter of fiscal 2004, EMCORE reversed a portion of the professional fees accrual in the amount of \$0.5 million, which represented an over-accrued amount based upon information gained directly from the service providers.

Research and Development. R&D expenses increased \$6.6 million or 39% to \$23.6 million in fiscal 2004 from \$17.0 million in fiscal 2003. The increase was primarily due to an increase in R&D spending in the fiber optics product line. During fiscal 2004, this group incurred significant R&D on the development of the LX4 module, including a \$1.3 million one-time charge incurred as a result of contaminated materials supplied to us by a vendor. Also, Ortel's R&D focus continued the development of PONs and FTTP systems that are intended to provide even greater bandwidth, better performance and increased reliability to homes and businesses. As a percentage of revenue, R&D decreased from 28% in fiscal 2003 to 25% in 2004.

Gain From Debt Extinguishment. In February 2004, EMCORE exchanged approximately \$146.0 million, or 90.2%, of 2006 Notes for approximately \$80.3 million aggregate principal amount of new 5% Convertible Senior Subordinated Notes due May 15, 2011 and approximately 7.7 million shares of EMCORE common stock. As a result of this transaction, EMCORE recorded a net gain from early debt extinguishment of approximately \$12.3 million.

*Interest Expense, net.* Interest expense, net decreased \$1.9 million, or 26%, to \$5.4 million in fiscal 2004 from \$7.3 million in fiscal 2003. This decrease is due to the retirement of approximately \$65.7 million of EMCORE's subordinated debt through the debt exchange accomplished in February 2004.

Investment Loss. In February 2002, EMCORE purchased \$1.0 million of preferred stock of Archcom Technologies, Inc., a venture-funded, start-up optical networking components company that designs, manufactures and markets a series of high performance lasers and photodiodes for datacom and telecom industries. In fiscal 2004, EMCORE chose not to participate in a equity offering at Archcom which diluted EMCORE ownership in half to \$0.5 million.

Equity in Net Income (Loss) of GELcore. EMCORE's portion of equity in GELcore increased \$2.0 million, or 164%, to net income of \$0.8 million in fiscal 2004 from a net loss of \$1.2 million in fiscal 2003. In fiscal 2004, on a quarterly basis, EMCORE's share of GELcore's operating results was \$0.3 million, \$(0.1) million, \$0.4 million and \$0.2 million. In fiscal 2003, on a quarterly basis, EMCORE's share of GELcore's operating results was \$(0.5) million, \$(0.7) million, \$(0.1) million and \$0.1 million. This quarterly improvement is associated with increased unit volumes, changes in LED product mix and less manufacturing inefficiencies associated with newer product introductions.

*Income Taxes*. As a result of its losses, EMCORE did not incur any income tax expense in either fiscal 2004 or 2003.

#### **Quarterly Results of Operations**

The following tables present EMCORE's unaudited results of operations expressed in dollars and as a percentage of revenue for the eight most recently ended quarters. EMCORE believes that all necessary adjustments, consisting only of normal recurring adjustments, have been included in the amounts below to present fairly the selected quarterly information when read in conjunction with the consolidated financial statements and notes included elsewhere in this document. EMCORE's results from operations may vary substantially from quarter to quarter. Accordingly, the operating results for a quarter are not necessarily indicative of results for any subsequent quarter or for the full year. EMCORE has experienced and expects to continue to experience significant fluctuations in quarterly results. *See* Selected Financial Data under Item 6 for a listing of certain significant transactions that affect the comparability of EMCORE's operating results and financial condition.

#### STATEMENTS OF OPERATIONS

(in thousands)		Dec. 31, 2003		Mar. 30, 2004	•	June 30, 2004	S	ept. 30, 2004	J	Dec. 31, 2004	I	Mar. 30, 2005	,	June 30, 2005	S	ept. 30, 2005
Revenue	\$	23,125	\$	23,180	\$	21,225 \$	3	25,539	\$	26,964	\$	30,430	\$	33,234	\$	36,975
Cost of revenue	Ψ	19,945	Ψ	20,499	Ψ	20,811		24,525	Ψ	24,889	+	24,901	Ψ	26,503	Ψ	30,453
Gross profit	_	3,180		2,681		414		1,014		2,075		5,529		6,731		6,522
Operating expenses:																
Selling, general & administrative		5,307		5,644		5,723		5,253		5,560		5,127		7,902		6,547
Research and development		6,046		5,714		6,535		5,260		5,059		4,069		4,061		4,240
Total operating expenses		11,353		11,358		12,258		10,513		10,619		9,196		11,963		10,787
Operating loss		(8,173)		(8,677)		(11,844)		(9,499)		(8,544)		(3,667)		(5,232)		(4,265)
Other (income) expenses:																
Interest expense, net		1,867		1,486		1,004		1,016		969		953		905		936
Gain from debt extinguishment		-		(12,312)		-		-		-		-		-		-
Investment loss		-		-		-		500		-		-		-		-
Equity in net loss (income) of																
GELcore		(267)		51		(341)		(232)		(372)		297		778		(591)
Total other expenses (income)		1,600		(10,775)		663		1,284		597		1,250		1,683		345
(Loss) income from continuing operations		(9,773)		2,098		(12,507)		(10,783)		(9,141)		(4,917)		(6,915)		(4,610)
Discontinued operations:																
Loss from discontinued operations. Gain on disposal of discontinued		(1,697)		(348)		-		-		-		-		-		-
operations		19,584		-		-		_		-		12,476		-		-
Income (loss) from discontinued operations		17,887		(348)								12,476				
Net income (loss)	\$		\$		\$	(12,507) \$	3	(10,783)	\$	(9,141)	\$		\$	(6,915)	\$	(4,610)
1 1 1 1 1 1 1 1 1 1 1 1 1 1 1 1 1 1 1 1	_	-,	~	-,700	<b>-</b>	(-=,507)	_	(10,700)	-	(,,,,,,,,,,,,,,,,,,,,,,,,,,,,,,,,,,,,,,	*	.,000	Ě	(5,710)	_	( ., 510)

	Dec. 31, 2003	Mar. 30, 2004	June 30, 2004	Sept. 30, 2004	Dec. 31, 2004	Mar. 30, 2005	June 30, 2005	Sept. 30, 2005
Revenue	100.0%	100.0%	100.0%	100.0%	100.0%	100.0%	100.0%	100.0%
Cost of revenue	86.2	88.4	98.0	96.0	92.3	81.8	79.7	82.4
Gross profit	13.8	11.6	2.0	4.0	7.7	18.2	20.3	17.6
Operating expenses:								
Selling, general & administrative.	23.0	24.3	27.0	20.6	20.6	16.8	23.8	17.7
Research and development	26.1	24.7	30.8	20.6	18.8	13.4	12.2	11.5
Total operating expenses								
	49.1	49.0	57.8	41.2	39.4	30.2	36.0	29.2
Operating loss	(35.3)	(37.4)	(55.8)	(37.2)	(31.7)	(12.0)	(15.7)	(11.6)
Other (income) expenses:								
Interest expense, net	8.1	6.5	4.7	3.9	3.6	3.2	2.7	2.5
Gain from debt extinguishment	-	(53.1)	-	-	-	-	-	-
Investment loss	-	-	-	2.0	-	-	-	-
Equity in net loss (income) of								
GELcore	(1.1)	0.2	(1.6)	(0.9)	(1.4)	1.0	2.4	(1.6)
Total other expenses (income)	7.0	(46.4)	3.1	5.0	2.2	4.2	5.1	0.9
(Loss) income from								
continuing operations	(42.3)	9.0	(58.9)	(42.2)	(33.9)	(16.2)	(20.8)	(12.5)
Discontinued operations:								
Loss from discontinued operations	(7.3)	(1.5)	_	_	_	_	_	_
Gain on disposal of discontinued	(,,,,	(=10)						
operations	84.7	-	_	-	_	41.0	-	_
Income (loss) from								
discontinued operations	77.4	(1.5)	-	-	-	41.0	-	
Net income (loss)	35.1%	7.5%	(58.9)%	(42.2)%	(33.9)%	24.8%	(20.8)%	(12.5)%
•								

## **Liquidity and Capital Resources**

## Working Capital

As of September 30, 2005 EMCORE had working capital of approximately \$39.1 million compared to \$58.5 as of September 30, 2004. Cash, cash equivalents, and marketable securities at September 30, 2005 totaled \$40.2 million, which reflects a net decrease of \$11.4 million for fiscal 2005.

#### Cash Flow

## Net Cash Used For Operations

Net cash used for operations decreased \$17.0 million or 53% to \$15.3 million in fiscal 2005 from \$32.3 million in fiscal 2004. Following is a summary of the major items accounting for the increase in cash used in operations:

For the fiscal years ended September 30, (in thousands)	FY 2005	FY 2004	Favorable (Unfavorable)
Loss from continuing operations	\$ (25,583)	\$ (30,965)	\$ 5,382
Adjustments (non cash items):			
Depreciation	14,464	15,219	(755)
Gain from debt extinguishment	-	(12,312)	12,312
Other non-cash items	1,579	304	1,275
Cash used in operations, excluding working capital			
changes and cash used for discontinued operations	(9,540)	(27,754)	18,214
Other adjustments:	, ,	, ,	•
Changes in working capital	(5,747)	(366)	(5,381)
Cash used for discontinued operations	-	(4,218)	4,218
Cash used in operations	\$ (15,287)	\$ (32,338)	\$ 17,051

Fiscal 2005 changes in working capital include an increase of accounts receivables of \$1.6 million, an increase in prepaid and other current assets of \$1.1 million, an increase of other assets totaling \$1.0 million and a decrease in accounts payable and accrued expenses of \$1.6 million Fiscal 2004 changes in working capital include an increase of accounts receivables of \$6.2 million, an increase in prepaid and other current assets of \$0.6 million, an increase of other assets totaling \$0.5 million and an increase in accounts payable, accrued expenses and other liabilities of \$7.5 million.

Despite a significant increase in annual revenues, days sales outstanding decreased from 69 days at September 30, 2004 to 62 days at September 30, 2005, due to improved collections. Inventory turnover increased slightly from 6.0 turns at September 30, 2004 to 6.4 turns at September 30, 2005.

The \$4.2 million of discontinued operations in fiscal 2004 represents costs incurred on the TurboDisc capital equipment business sold to Veeco in November 2003. EMCORE owned this product line for approximately 35 days in fiscal 2004. As a result, expenses exceeded revenues and a loss was incurred for the period during which EMCORE still owned the TurboDisc business.

### Net Cash Provided by Investing Activities

Net cash provided by investing activities decreased by \$8.3 million to \$14.0 million in fiscal 2005 from \$22.3 million in fiscal 2004. Changes in cash flow consisted of:

Divestiture - In November 2003, EMCORE sold its TurboDisc capital equipment business in an asset sale to Veeco in a transaction that is valued at up to \$80.0 million. The selling price was \$60.0 million in cash at closing, with an additional aggregate maximum payout of \$20.0 million over the next two years. In March 2005, EMCORE received \$13.2 million of earn-out payment from Veeco in connection with its first year of net sales of TurboDisc products. After offsetting this receipt against expenses related to the discontinued operation, EMCORE recorded a net gain from the disposal of discontinued operations of \$12.5 million. EMCORE's maximum second year earn-out payment from Veeco is \$6.8 million. Based upon currently available information, EMCORE cannot predict whether it will receive a second year earn-out payment from Veeco because calendar year 2005 revenues from the TurboDisc capital equipment business may not exceed the minimum revenue earn-out threshold.

Capital expenditures - Capital expenditures increased to \$5.4 million in fiscal 2005 from \$4.2 million in fiscal 2004. This increase was due in part to our purchase of an uninterruptible power supply system, a power supply that includes a battery to maintain power in the event of a power outage. This unit was installed at our Albuquerque manufacturing facility. As part of our ongoing effort to manage cash, management carefully scrutinizes all significant capital purchases. Management has approved an increase in capital expenditures for fiscal 2006 in order to support the expected increase in annual revenues.

GELcore Investment - An investment in GELcore of approximately \$1.5 million was made during fiscal 2005 to support the transfer of operations from Canada to Mexico. No investments were made to GELcore during fiscal 2004.

Other Investments - In October 2004, EMCORE invested \$1.0 million in K2 Optronics, Inc., a California-based company specializing in the design and manufacture of external cavity lasers, to strengthen its partnership in designing next-generation long wavelength components for the CATV and FTTP markets. Also, as part of the acquisition of JDSU's analog CATV and RF over fiber specialty businesses, EMCORE also paid \$0.5 million to purchase JDSU's equity interest in K2 Optronics, Inc.

Acquisitions - In October 2003, EMCORE acquired Molex's 10G Ethernet transceiver business for an initial \$1.0 million in cash, \$1.5 million in cash earn out based upon initial LX4 unit shipments, and future cash earn out payments calculated as a percentage of revenue, ranging from 3.7% to 0.25%, on LX4 product sold through December 2007. In June 2004, EMCORE purchased Corona for \$1.2 million in a cash-for-stock merger. As mentioned above, in May 2005, EMCORE acquired the CATV and RF over fiber specialty businesses from JDSU for \$1.5 million in cash plus a deferred payment, payable in quarterly installments, associated with EMCORE's quarterly usage of the acquired JDSU inventory valued between \$2.5 million and \$3.5 million.

Marketable securities - In fiscal 2005, EMCORE's net investment in marketable securities decreased by \$11.5 million. In fiscal 2004, EMCORE's net investment in marketable securities increased by \$32.2 million (as compared to fiscal 2003) in order to take advantage of higher interest-bearing instruments.

#### Net Cash Provided By Financing Activities

Net cash provided by financing activities increased \$0.4 million to \$1.4 million in fiscal 2005 from \$1.0 million in fiscal 2004. In fiscal 2004, EMCORE incurred approximately \$2.5 million in debt issuance costs associated with the convertible debt exchange. In fiscal 2005, proceeds from the exercise of stock options decreased \$1.7 million from the prior year.

#### Financing Transactions

In May 2001, EMCORE sold \$175.0 million of 5% Convertible Subordinated Notes due May 15, 2006 (2006 Notes) in a private placement for resale to qualified institutional buyers. In December 2002, EMCORE purchased \$13.2 million principal amount of the notes at prevailing market prices for an aggregate of approximately \$6.3 million. In February 2004, EMCORE exchanged approximately \$146.0 million, or 90.2%, of these remaining 2006 Notes for approximately \$80.3 million aggregate principal amount of new 5% Convertible Senior Subordinated Notes due May 15, 2011 (2011 Notes) and approximately 7.7 million shares of EMCORE common stock. The new notes are convertible into EMCORE common stock at a conversion price of \$8.06 per share, subject to adjustment under customary anti-dilutive provisions. They also are redeemable should EMCORE's common stock price reach \$12.09 per share. As a result of this transaction, EMCORE recorded a gain from early debt extinguishment of approximately \$12.3 million, decreased annual interest expense by approximately \$3.3 million, and reduced debt by approximately \$65.7 million.

In November 2005, EMCORE exchanged \$14,425,000 aggregate principal amount of EMCORE's 2006 Notes for \$16,580,460 aggregate principal amount of newly issued Convertible Senior Subordinated Notes due May 15, 2011 (New 2011 Notes) pursuant to an Exchange Agreement (Agreement) with Alexandra Global Master Fund Ltd. (Alexandra). The terms of the New 2011 Notes are identical in all material respects to EMCORE's 2011 Notes. The New 2011 Notes are ranked pari passu with the existing 2011 Notes. The New 2011 Notes will be convertible at any time prior to maturity, unless previously redeemed or repurchased by EMCORE, into the shares of EMCORE common stock, no par value, at the conversion rate of 124.0695 shares of common stock per \$1,000 principal amount. The effective conversion rate is \$8.06 per share of common stock, subject to adjustment under customary anti-dilutive provisions. They also are redeemable should EMCORE's common stock price reach \$12.09 per share. The 2006 Notes exchanged by Alexandra have been reclassified to long-term debt in the accompanying balance sheets. As a result of this transaction, EMCORE will recognize a non-cash loss in the first quarter of fiscal 2006 related to the early extinguishment of debt. Furthermore, the 2006 Notes exchanged by Alexandra represented approximately 91.4% of the \$15,775,000 total amount of existing 2006 Notes outstanding at the time of the transaction. EMCORE intends to redeem for cash the remaining \$1,350,000 of 2006 Notes on or before the May 15, 2006 maturity date.

EMCORE may continue to repurchase 2006 Notes and/or 2011 Notes through various means, including, but not limited to, one or more open market or privately negotiated transactions in future periods. The timing and amount of repurchase, if any, whether *de minimis* or material, will depend on many factors, including, but not limited to, the availability of capital, the prevailing market price of the notes, and overall market conditions.

If our cash flow is inadequate to meet our obligations or we are unable to generate sufficient cash flow or otherwise obtain funds necessary to make required payments on the notes or our other obligations, we would be in default under the terms thereof. Default under any of the note indentures would permit the holders of the notes to accelerate the maturity of the notes and could cause defaults under future indebtedness we may incur. Any such default would have a material adverse effect on our business, prospects, financial condition, results of operations and cash flows. In addition, we cannot assure you that we would be able to repay amounts due in respect of the notes if payment of any of the notes were to be accelerated following the occurrence of an event of default as defined in the respective note indentures.

In September 2005, EMCORE entered into a non-recourse receivables purchase agreement (AR Agreement) with Silicon Valley Bank (SVBank). Under the terms of the AR Agreement, EMCORE from time to time may sell, without recourse, certain accounts receivables to SVBank up to a maximum aggregate outstanding amount of \$20.0 million. The AR Agreement expires on December 31, 2006, unless the term is extended by mutual agreement by all parties. During the quarter ended September 30, 2005, EMCORE sold approximately \$2.2 million of account receivables to SVBank.

#### **Contractual Obligations**

EMCORE's contractual obligations over the next five years are summarized in the table below:

Total				1 - 3 Years (FY 2007 to FY 2009)	(			After 5 Years
\$ 96.0	\$	1.3	\$	_	\$	94.7	\$	_
24.5		4.5		12.0		8.0		-
9.0		1.8		3.0		1.8		2.4
3.4		2.4		1.0		-		-
34.5		34.5		-		-		-
\$ 167.4	\$	44.5	\$	16.0	\$	104.5	\$	2.4
\$	\$ 96.0 24.5 9.0 3.4 34.5	Total \$ 96.0 \$ 24.5 9.0 3.4	\$ 96.0 \$ 1.3 24.5 4.5 9.0 1.8 3.4 2.4 34.5 34.5	Total (FY 2006)  \$ 96.0 \$ 1.3 \$ 24.5 \$ 4.5 9.0 \$ 1.8 3.4 \$ 2.4 34.5 \$ 34.5	Total         < 1 Year (FY 2006)         (FY 2007 to FY 2009)           \$ 96.0         \$ 1.3         \$ -           24.5         4.5         12.0           9.0         1.8         3.0           3.4         2.4         1.0           34.5         34.5         -	Total         < 1 Year (FY 2007) to (FY 2007)         (FY 2007) to (FY 2009)         (FY 2009)           \$ 96.0         \$ 1.3         \$ - \$         \$ \$           24.5         4.5         12.0         \$ \$           9.0         1.8         3.0         \$ \$           3.4         2.4         1.0         \$ \$           34.5         34.5         -         -	Total         < 1 Year (FY 2006)         (FY 2007 to FY 2009)         (FY 2010 to FY 2011)           \$ 96.0         \$ 1.3         \$ -         \$ 94.7           24.5         4.5         12.0         8.0           9.0         1.8         3.0         1.8           3.4         2.4         1.0         -           34.5         34.5         -         -	Total         < 1 Year (FY 2006)         (FY 2007 to FY 2009)         (FY 2010 to FY 2011)           \$ 96.0         \$ 1.3         \$ - \$ 94.7         \$           24.5         4.5         12.0         8.0           9.0         1.8         3.0         1.8           3.4         2.4         1.0         -           34.5         34.5         -         -

Our long-term debt is convertible debt, and therefore may be converted to EMCORE common stock before maturity under certain circumstances. The above-listed JDSU inventory purchase obligation is an estimate. As of September 30, 2005, EMCORE does not have any significant purchase obligations or other long-term liabilities beyond those listed in the table above. EMCORE's off-balance sheet arrangements consist of operating leases, employment contracts and purchase obligations as described above. In addition, EMCORE guarantees 49% of any amounts borrowed under GELcore's revolving credit line. As of September 30, 2005, GELcore's outstanding borrowings were \$2.9 million. The maximum borrowing currently permitted under the credit line is \$6.2 million.

#### Conclusion

We believe that our current liquidity should be sufficient to meet our cash needs for working capital through the next 12 months. If cash generated from operations and cash on hand are not sufficient to satisfy EMCORE's liquidity requirements, EMCORE will seek to obtain additional equity or debt financing. Additional funding may not be available when needed, or on terms acceptable to EMCORE. If EMCORE is required to raise additional financing and if adequate funds are not available or not available on acceptable terms, our ability to continue to fund expansion, develop and enhance products and services, or otherwise respond to competitive pressures may be severely limited. Such a limitation could have a material adverse effect on EMCORE's business, financial condition, results of operations, and cash flow.

#### ITEM 7A. QUANTITATIVE AND QUALITATIVE DISCLOSURES ABOUT MARKET RISK.

We are exposed to financial market risks, including changes in currency exchange rates, interest rates, and non-marketable equity security prices. We do not use derivative financial instruments for speculative purposes.

Currency Exchange Rates. Although EMCORE occasionally enters into transactions denominated in foreign currencies, the total amount of such transactions is not material. Accordingly, fluctuations in foreign currency values would not have a material adverse effect on our future financial condition or results of operations. However, some of our foreign suppliers may adjust their prices (in \$US) from time to time to reflect currency exchange fluctuations, and such price changes could impact our future financial condition or results of operations.

Interest Rates. We maintain an investment portfolio in a variety of high-grade (AAA), short-term debt and money market instruments, which carry a minimal degree of interest rate risk. Due in part to these factors, our future investment income may be slightly less than expected because of changes in interest rates, or we may suffer insignificant losses in principal if forced to sell securities that have experienced a decline in market value because of changes in interest rates.

Non-Marketable Equity Securities. Our strategic investments in non-marketable equity securities would be affected by an adverse movement of equity market prices, although the impact cannot be directly quantified. Such a movement and the related underlying economic conditions would negatively affect the prospects of the companies in which we invest, their ability to raise additional capital, and the likelihood of our being able to realize our investments through liquidity events, such as initial public offerings, mergers, and private sales. These types of investments involve a great deal of risk, and there can be no assurance that any specific company will grow or will become successful. Consequently, we could lose all or part of our investment.

## ITEM 8. FINANCIAL STATEMENTS AND SUPPLEMENTARY DATA.

## **EMCORE CORPORATION**

## Consolidated Statements of Operations for the fiscal years ended September 30, 2005, 2004, and 2003 (in thousands, except per share data)

	FY 2005		FY 2004		FY 2003
Revenue	\$ 127,603	\$	93,069	\$	60,284
Cost of revenue	106,746		85,780		61,959
Gross profit (loss)	20,857		7,289		(1,675)
Operating expenses:					
Selling, general and administrative	25,136		21,927		21,637
Research and development	17,429		23,555		17,002
Total operating expenses	42,565		45,482		38,639
Operating loss	(21,708)		(38,193)		(40,314)
Other (income) expenses:					
Interest income	(1,081)		(783)		(1,009)
Interest expense	4,844		6,156		8,288
Gain from debt extinguishment	-		(12,312)		(6,614)
Investment loss	-		500		-
Equity in net loss (income) of GELcore	112		(789)		1,228
Total other expenses (income)	3,875		(7,228)		1,893
Loss from continuing operations	(25,583)		(30,965)		(42,207)
Discontinued operations:					
(Loss) income from discontinued operations	-		(2,045)		3,682
Gain on disposal of discontinued operations	 12,476		19,584		_
Income from discontinued operations	12,476		17,539		3,682
Net loss	\$ (13,107)	\$	(13,426)	\$	(38,525)
Per share data:					
Basic and diluted per share data:					
Loss from continuing operations	\$ (0.54)	\$	(0.72)	\$	(1.14)
Income from discontinued operations	 0.26		0.41	_	0.10
Net loss	\$ (0.28)	\$	(0.31)	\$	(1.04)
Weighted average number of shares outstanding					
used in basic and diluted per share calculations	 47,387	_	43,303	_	36,999

## **EMCORE CORPORATION**

## Consolidated Balance Sheets as of September 30, 2005 and 2004 (in thousands)

		2005		2004
ASSETS				
Current assets:				
Cash and cash equivalents	\$	19,525	\$	19,422
Restricted cash		547		-
Marketable securities		20,650		32,150
Accounts receivable, net		22,633		20,775
Receivables, related parties		4,197		215
Inventory, net		18,348		14,839
Prepaid expenses and other current assets		3,638		2,496
Total current assets		89,538		89,897
Property, plant and equipment, net		56,957		65,354
Goodwill		34,643		33,584
Intangible assets, net		5,347		5,177
Investments in unconsolidated affiliates		12,698		10,003
Receivables, related parties		169		3,754
Other assets, net		6,935		5,474
Total assets	\$	206,287	\$	213,243
LIABILITIES and SHAREHOLDERS' EQUITY				
Current liabilities:				
Accounts payable	\$	15,587	\$	16,064
Accrued expenses and other current liabilities	*	19,078	*	15,292
Convertible subordinated notes, current portion		1,350		´ -
Total current liabilities		36,015		31,356
		,		,
Convertible subordinated notes		94,701		96,051
Capitalized lease obligation, net of current portion		8		27
Total liabilities		130,724		127,434
Commitments and contingencies				
Shareholders' equity:				
Preferred stock, \$0.0001 par, 5,882 shares authorized, no shares outstanding		-		-
Common stock, no par value, 100,000 shares authorized,				
48,023 shares issued and 48,003 outstanding at September 30, 2005;				
46,951 shares issued and 46,931 outstanding at September 30, 2004		392,466		389,750
Accumulated deficit		(315,971)		(302,864)
Accumulated other comprehensive loss				(111)
Shareholders' notes receivable		-		(34)
Treasury stock, at cost; 20 shares		(932)		(932)
Total shareholders' equity		75,563		85,809
Total liabilities and shareholders' equity	\$	206,287	\$	213,243

## **EMCORE CORPORATION**

## Consolidated Statements of Shareholders' Equity for the fiscal years ended September 30, 2005, 2004, and 2003 (in thousands)

	Shares	Common Stock	Accumulated Deficit	Accumulated Other Comprehensive Income (Loss)	Shareholders Notes Receivable	Treasury Stock	Total Shareholders' Equity
Balance at October 1, 2002	36,752 \$	334,051	\$ (250,913)	(222)	(34) \$	(932) \$	81,950
Net loss Unrealized loss on marketable			(38,525)				(38,525)
Securities  Translation adjustment  Comprehensive loss				(37) 169		_	(37) 169 (38,393)
Stock option exercise  Compensatory stock issuances  Issuance of common stock -	157 309	285 759					285 759
Employee Stock Purchase Plan (ESPP)	89	171					171
Balance at September 30, 2003	37,307	335,266	(289,438)	(90)	(34)	(932)	44,772
Net loss Unrealized loss on marketable			(13,426)				(13,426)
Securities  Translation adjustment  Comprehensive loss				4 (25)		_	(25) (13,447)
Stock option exercise  Compensatory stock issuances  Issuance of common stock – ESPP	1,328 230 411	2,642 812 911					2,642 812 911
Subordinated debt exchange	7,655	50,119					50,119
Balance at September 30, 2004	46,931	389,750	(302,864)	(111)	(34)	(932)	85,809
Net loss  Translation adjustment  Comprehensive loss			(13,107)	111		_	(13,107) 111 (12,996)
Stock option exercise  Compensatory stock issuances  Issuance of common stock – ESPP Forgiveness of shareholder note	483 247 342	936 774 1,006					936 774 1,006
Receivable					34		34
Balance at September 30, 2005	48,003 \$	392,466	\$ (315,971)	<u> -                                   </u>	<u> -</u> <u>\$</u>	(932) \$	75,563

## **EMCORE CORPORATION**

## Consolidated Statements of Cash Flows For the fiscal years ended September 30, 2005, 2004, and 2003 (in thousands)

		FY 2005		FY 2004		FY 2003
Cash flows from operating activities:	¢.	(13,107)	ø	(12.42()	¢	(29.525)
Net loss		(13,107)	Э	(13,426)	Э	(38,525)
Loss (income) from discontinued operations		_		2,045		(3,682)
Recognition of loss on marketable securities		_		(25)		(3,002)
Gain on disposal of discontinued operations.		(12,476)		(19,584)		_
Gain from debt extinguishment		(12,470)		(12,312)		(6,614)
Translation adjustment		-		(25)		169
Depreciation and amortization.		14,464		15,219		19,340
Loss on disposal of property, equipment, and other impairment		439		13,219		19,540
Provision for doubtful accounts		(302)		(215)		443
Equity in net loss (income) of GELcore		` /		` /		
		112 775		(789)		1,228
Compensatory stock issuances				812		759
Reduction of note receivable due for services received		521		521		706
Forgiveness of shareholder notes receivable		34		-		-
Changes in operating assets and liabilities:						
Accounts receivable	••	(1,556)		(6,190)		(1,953)
Related party receivables		(397)		110		193
Inventory		(59)		(752)		6,639
Prepaid and other current assets		(1,142)		(560)		(779)
Other assets		(978)		(509)		(619)
Accounts payable		(477)		6,543		(12)
Accrued expenses and other current liabilities		(1,138)		992		(1,262)
Total change in operating assets and liabilities		(5,747)		(366)		2,207
Net cash (used for) provided by operating activities of continuing operations		(2,180)		(14,694)	_	14,556
Net cash (used for) provided by operating activities of discontinued operations		(2,100)		(4,218)		5,388
Net cash used for operating activities		(15,287)		(32,338)	_	(18,581)
Cash flows from investing activities:		( ) /		( , ,		, , ,
Cash proceeds from disposition of discontinued operations		13,197		62,043		_
Purchase of plant and equipment		(5,357)		(4,173)		(2,599)
Investments in unconsolidated affiliates		(1,495)		(1,175)		(1,960)
Investments in associated company		(1,000)		_		(1,700
Cash purchase of business, net of cash acquired		(2,821)		(3,386)		(26,450
Purchase of marketable securities.		(13,275)		(49,621)		(34,371
Sale of marketable securities		24,775		17,475		75,799
				17,473		13,199
Funding of restricted cash.		(547)		-		-
Proceeds from disposals of property, plant and equipment		15		-		- (1.64)
Net cash used for investing activities of discontinued operations		- 12.102	_		_	(164
Net cash provided by investing activities		13,492		22,338		10,255
Cash flows from financing activities:  Repurchase of convertible subordinated notes		_		(10)		(6,317)
Payments on capital lease obligations		(43)		(60)		(90
Proceeds from exercise of stock options		936		2,642		285
Proceeds from employee stock purchase plan	••	1,005		911		171
Convertible debt/equity issuence costs	••	1,003				1/1
Convertible debt/equity issuance costs		1.000		(2,500)	_	(5.051)
Net cash provided by (used for) financing activities		1,898		983	_	(5,951)
Net increase (decrease) in cash and cash equivalents		103		(9,017)		(14,277)
Cash and cash equivalents, beginning of period		19,422		28,439	_	42,716
Cash and cash equivalents, end of period	\$	19,525	\$	19,422	\$	28,439
SUPPLEMENTAL DISCLOSURE OF CASH FLOW INFORMATION						
Cash paid during the period for interest	\$	4,803	\$	7,383	\$	8,498
Issuance of common stock in conjunction with the subordinated debt exchange	\$	-	\$	51,091	\$	-
NON-CASH INVESTING AND FINANCING ACTIVITIES		_		_		
Acquisition of property and equipment under capital leases	\$	-	\$	37	\$	-
r r - r - o	-		Ĺ	- 7	Ĺ	

# EMCORE Corporation Notes to Consolidated Financial Statements

# As of September 30, 2005 and 2004, and for the fiscal years ended September 30, 2005, 2004, and 2003

#### **NOTE 1. Description of Business.**

EMCORE Corporation (EMCORE), a New Jersey corporation established in 1984, offers a broad portfolio of compound semiconductor-based components and subsystems for the broadband, fiber optic, satellite, solar and wireless communications markets. EMCORE has three operating segments: Fiber Optics, Photovoltaics, and Electronic Materials and Devices. Our integrated solutions philosophy embodies state-of-the-art technology, material science expertise, and a shared vision of our customer's goals and objectives to be leaders in the transport of video, voice and data over copper, hybrid fiber/coax (HFC), fiber, satellite, and wireless networks.

EMCORE's solutions include: optical components and subsystems for fiber-to-the-premise, cable television, and high speed data and telecommunications networks; solar cells, solar panels, and fiber optic ground station links for global satellite communications; and RF transistor materials for high bandwidth wireless communications systems, such as WiMAX and Wi-Fi Internet access and 3G mobile handsets and PDA devices.

Through its joint venture participation in GELcore, LLC, EMCORE plays a vital role in developing and commercializing next-generation High-Brightness LED technology for use in the general and specialty illumination markets.

### NOTE 2. Summary of Significant Accounting Policies.

<u>Principles of Consolidation</u>. The consolidated financial statements include the accounts of EMCORE and all its wholly owned subsidiaries. All material intercompany accounts and transactions have been eliminated in consolidation. Certain amounts in prior period financial statements have been reclassified to conform to the current year presentation.

<u>Use of Estimates</u>. The preparation of financial statements in conformity with accounting principles generally accepted in the United States of America requires management to make estimates and assumptions that affect the reported amounts of assets and liabilities and disclosure of contingent assets and liabilities at the date of the financial statements and the reported amounts of revenues and expenses during the reported period. Management bases estimates on historical experience and on various assumptions about the future that are believed to be reasonable based on available information. EMCORE's reported financial position or results of operations may be materially different under changed conditions or when using different estimates and assumptions, particularly with respect to significant accounting policies, which are discussed below. In the event that estimates or assumptions prove to differ from actual results, adjustments are made in subsequent periods to reflect more current information.

<u>Cash and Cash Equivalents</u>. Cash and cash equivalents consist of highly liquid short-term investments purchased with an original maturity of three months or less.

Marketable Securities. Unrealized gains and losses for these securities are excluded from earnings and reported as a separate component of shareholders' equity. Realized gains and losses on sales of investments, as determined on a specific identification basis, are included in the consolidated statement of operations. Fair values are determined by reference to market prices for securities as quoted based on publicly traded exchanges. The fair value of the debt securities approximate cost. Declines in values that are deemed to be other than temporary are recorded as a component of other (income) expense on the consolidated statement of operations. EMCORE recorded approximately \$0.1 million of net realized gains on sales of available-for-sale debt securities during fiscal 2003. There were no net realized gains on sales of available-for-sale debt securities during fiscal 2005 or 2004.

Concentration of Credit Risk. Financial instruments, which may subject EMCORE to a concentration of credit risk, consist primarily of cash and cash equivalents, marketable securities and accounts receivable. EMCORE's cash and cash equivalents consist primarily of money market funds. EMCORE has established guidelines relative to credit ratings, diversification and maturities that seek to maintain safety and liquidity. EMCORE has maintained cash balances with certain large creditworthy financial institutions in excess of the \$100,000 insured limit of the Federal Deposit Insurance Corporation. On certain occasions, EMCORE performs credit evaluations of its customers' financial condition and generally requires no collateral from its customers. These evaluations require significant judgment and are based on a variety of factors including,

but not limited to, current economic trends, historical payment, bad debt write-off experience, and financial review of the customer.

<u>Fair Value of Financial Instruments</u>. The carrying amounts of cash and cash equivalents, marketable securities, account receivable, accounts payable, and accrued expenses approximate fair value because of the short maturity of these instruments. The carrying amount of long-term receivables approximates fair value, as the effective rates for these instruments are comparable to market rates at year-end. The carrying amount of investments approximates fair market value. Fair value for investments in privately held companies is estimated based upon one or more of the following: assessment of historical and forecasted financial condition; operating results and cash flows, valuation estimates based on recent rounds of financing, and/or quoted market prices of comparable public companies. As of September 30, 2005 and 2004, the fair market value of the convertible subordinated notes, based on the quoted market prices, approximated \$92.8 million and \$88.0 million, respectively.

Accounts Receivable. EMCORE regularly evaluates its accounts receivable and accordingly maintains allowances for doubtful accounts for estimated losses resulting from the inability of our customers to meet their financial obligation to us. The allowance is based on the age of receivables and a specific identification of receivables considered at risk. EMCORE classifies charges associated with the allowance for doubtful accounts as a SG&A expense. If the financial condition of our customers were to deteriorate, additional allowances may be required.

Inventory. Inventory is stated at the lower of cost or market, with cost being determined using the standard cost method. EMCORE reserves against inventory once it has been determined that: (i) conditions exist that may not allow the inventory to be sold for its intended purpose, (ii) the inventory's value is determined to be less than cost, (iii) or the inventory is determined to be obsolete. The charge related to inventory reserves is recorded as a cost of revenue. The majority of the inventory write-downs are related to estimated allowances for inventory whose carrying value is in excess of net realizable value and on excess raw material components resulting from finished product obsolescence. In most cases where EMCORE sells previously written down inventory, it is typically sold as a component part of a finished product. The finished product is sold at market price at the time resulting in higher average gross margin on such revenue. EMCORE does not track the selling price of individual raw material components that have been previously written off, since such raw material components usually are only a portion of the resultant finished products and related sales price. EMCORE evaluates inventory levels at least quarterly against sales forecasts on a significant part-by-part basis, in addition to determining its overall inventory risk. Reserves are adjusted to reflect inventory values in excess of forecasted sales, as well as overall inventory risk assessed by management. We have incurred, and may in the future incur, charges to write-down our inventory. While we believe, based on current information, that the amount recorded for inventory is properly reflected on our balance sheet, if market conditions are less favorable than our forecasts, our future sales mix differs from our forecasted sales mix, or actual demand from our customers is lower than our estimates, we may be required to record additional inventory writedowns.

<u>Property, Plant, and Equipment.</u> Property, plant, and equipment are recorded at cost and depreciated on a straight-line basis over the assets' estimated useful lives, which range from three to forty years. Leasehold improvements are amortized over the lesser of the asset life or the life of the related lease. Expenditures for repairs and maintenance are charged to expense as incurred. The costs for major renewals and improvements are capitalized and depreciated over their estimated useful lives. The cost and related accumulated depreciation of the assets are removed from the accounts upon disposition and any resulting gain or loss is reflected in the consolidated statement of operations.

Valuation of Goodwill and Intangible Assets. Goodwill represents the excess of the purchase price of an acquired business or assets over the fair value of the identifiable assets acquired and liabilities assumed. Intangible assets consist primarily of intellectual property acquired and purchased intangible assets. Purchased intangible assets include existing and core technology, trademarks and trade names, and customer contracts. Intangible assets are amortized using the straight-lined method over estimated useful lives ranging from 1 to 5 years. EMCORE evaluates its goodwill and intangible assets for impairment on an annual basis, or whenever events or changes in circumstances indicate that the carrying value may not be recoverable. EMCORE last evaluated its goodwill and intangible assets during the quarter ended March 31, 2005. Circumstances that could trigger an impairment test include but are not limited to: a significant adverse change in the business climate or legal factors; an adverse action or assessment by a regulator; unanticipated competition; loss of key personnel; the likelihood that a reporting unit or significant portion of a reporting unit will be sold or otherwise disposed; results of testing for recoverability of a significant asset group within a reporting unit; and recognition of a goodwill impairment loss in the financial statements of a subsidiary that is a component of a reporting unit. The determination as to whether a write-down of goodwill or intangible assets is necessary involves significant judgment based on the short-term and long-term projections of the future performance of the reporting unit to which the goodwill or intangible assets are attributed. During fiscal 2005, 2004, and 2003, EMCORE tested for impairment of goodwill on an annual basis and did not record any

impairment charges on any goodwill or intangible assets. As part of our quarterly review of financial results, we did not identify any impairment indicators that the carrying value of our goodwill may not be recoverable. In accordance with Statement of Financial Accounting Standard (SFAS) No. 142, *Goodwill and Other Intangible Assets*, the fair value of the reporting units was determined by using a valuation technique based on each reporting unit's weighted average revenue. Based on that analysis, we determined that the carrying amount of the reporting units did not exceed their fair value.

<u>Valuation of Long-lived Assets</u>. EMCORE reviews long-lived assets on an annual basis or whenever events or circumstances indicate that the assets may be impaired. A long-lived asset is considered impaired when its anticipated undiscounted cash flow is less than its carrying value. In making this determination, EMCORE uses certain assumptions, including, but not limited to: (a) estimates of the fair market value of these assets; and (b) estimates of future cash flows expected to be generated by these assets, which are based on additional assumptions such as asset utilization, length of service that assets will be used in our operations, and estimated salvage values. During fiscal 2005, 2004, and 2003, we recorded no impairment charges on any of EMCORE's long-lived assets.

Investments. EMCORE accounts for its investment in the GELcore joint venture, a 49% owned company over which it has the ability to exercise significant influence, using the equity method of accounting. Due to the limited availability of timely data, EMCORE occasionally records adjustments to this equity basis investment in the subsequent quarter. EMCORE accounts for similar investments which do not permit us to exert significant influence over the entity in which we are investing by using the cost method of accounting. The recorded amounts generally represent our cost of the investment less any adjustments we make when we determine that an investment's carrying value is other-than-temporarily impaired. EMCORE periodically reviews these investments for impairment. In the event the carrying value of an investment exceeds its fair value and the decline in fair value is determined to be other-than-temporary, EMCORE writes down the value of the investment to its fair value.

<u>Post-employment Benefits</u>. Post-employment benefits accrued for workforce reductions related to restructuring activities are accounted for under SFAS No. 112, *Employer's Accounting for Post-employment Benefits*. A liability for post-employment benefits is recorded when payment is probable, the amount is reasonably estimable, and the obligation relates to rights that have vested or accumulated.

Revenue Recognition. Revenue is generally recognized upon shipment provided persuasive evidence of a contract exists, (such as when a purchase order or contract is received from a customer), the price is fixed, the product meets its specifications, title and ownership have transferred to the customer, and there is reasonable assurance of collection of the sales proceeds. In those few instances where a given sale involves post shipment obligations, formal customer acceptance documents, or subjective rights of return, revenue is not recognized until all post-shipment conditions have been satisfied and there is reasonable assurance of collection of the sales proceeds. The majority of our products have shipping terms that are free on board (FOB) or free carrier alongside (FCA) shipping point, which means that EMCORE fulfills its delivery obligation when the goods are handed over to the freight carrier at our shipping dock. This means the buyer bears all costs and risks of loss or damage to the goods from that point. In certain cases, EMCORE ships its products cost insurance and freight (CIF). Under this arrangement, revenue is recognized under FCA shipping point terms, but EMCORE pays (and bills the customer) for the cost of shipping and insurance to the customer's designated location. EMCORE accounts for shipping and related transportation costs by recording the charges that are invoiced to customers as revenue, with the corresponding cost recorded as cost of revenue. In those instances where inventory is maintained at a consigned location, revenue is recognized only when our customer pulls product for its use and title and ownership have transferred to the customer. In rare occurrences, at a customer's request, EMCORE enters into bill and hold transactions whereby title and risk of loss transfers to the customer, but carriage to the customer does not occur until a specified later date. EMCORE recognizes revenue associated with the sale of product from bill and hold arrangements when the product is complete, ready for delivery, and all bill and hold criteria have been met. There were no bill and hold arrangements as of September 30, 2005, 2004 or 2003.

Distributors - EMCORE uses a number of distributors around the world. In accordance with Staff Accounting Bulletin No. 104, Revenue Recognition, EMCORE recognizes revenue upon shipment of product to these distributors. Title and risk of loss pass to the distributors upon delivery, and our distributors are contractually obligated to pay EMCORE on standard commercial terms, just like our other direct customers. EMCORE does not sell to its distributors on consignment and, except in the event of a product discontinuance, does not give distributors a right of return.

Solar Panel Contracts - EMCORE records revenues from certain solar panel contracts using the percentage-of-completion method. Revenue is recognized in proportion to actual costs incurred compared to total anticipated costs expected to be incurred for each contract. If estimates of costs to complete long-term contracts indicate a loss, a provision is made for the total loss anticipated. EMCORE has numerous contracts that are in various stages of

completion. Such contracts require estimates to determine the appropriate cost and revenue recognition. EMCORE uses all available information in determining dependable estimates of the extent of progress towards completion, contract revenues, and contract costs. Estimates are revised as additional information becomes available. At September 30, 2005 and 2004, EMCORE's accrued program losses totaled approximately \$23,000 and \$120,000, respectively.

Government R&D Contracts - R&D contract revenue represents reimbursement by various U.S. government entities, or their contractors, to aid in the development of new technology. The applicable contracts generally provide that EMCORE may elect to retain ownership of inventions made in performing the work, subject to a non-exclusive license retained by the government to practice the inventions for government purposes. The R&D contract funding may be based on a cost-plus, cost reimbursement, cost-share, or a firm fixed price arrangement. The amount of funding under each R&D contract is determined based on cost estimates that include both direct and indirect costs. Cost-plus funding is determined based on actual costs plus a set margin. As we incur costs under cost reimbursement type contracts, we record revenue. Contract costs include material, labor, special tooling and test equipment, subcontracting costs, as well as an allocation of indirect costs. For cost-share contracts, the actual costs of performance are divided between the U.S. government and EMCORE based on the R&D contract terms. An R&D contract is considered complete when all significant costs have been incurred, milestones have been reached, and any reporting obligations to the customer have been met. Revenues from government R&D contracts amounted to approximately \$11.8 million. \$4.6 million and \$5.2 million for the years ended September 30, 2005, 2004, and 2003 respectively.

Product Warranty Reserves. EMCORE provides its customers with limited rights of return for non-conforming shipments and warranty claims for certain products. In accordance with Financial Accounting Standards Board (FASB) Interpretation No. 45, Guarantor's Accounting and Disclosure Requirements for Guarantees, Including Indirect Guarantees of Indebtedness of Others, EMCORE makes estimates using historical experience rates as a percentage of revenue and accrues estimated warranty expense as a cost of revenue. We estimate the costs of our warranty obligations based on our historical experience of known product failure rates, use of materials to repair or replace defective products and service delivery costs incurred in correcting product failures. In addition, from time to time, specific warranty accruals may be made if unforeseen technical problems arise. Should our actual experience relative to these factors differ from our estimates, we may be required to record additional warranty reserves. Alternatively, if we provide more reserves than we need, we may reverse a portion of such provisions in future periods.

Research and Development. Research and development costs are charged to expense as incurred.

<u>Income Taxes</u>. Deferred tax assets and liabilities are recognized for the expected tax consequences of temporary differences between the tax bases of assets and liabilities and their reported amounts. Management provides valuation allowances against the deferred tax asset for amounts which are considered "more likely than not" to be realized.

<u>Comprehensive Income</u>. SFAS No. 130, *Reporting Comprehensive Income*, establishes standards for reporting and display of comprehensive income and its components in financial statements. It requires that all items that are required to be recognized under accounting standards as components of comprehensive income be reported in the financial statement that is displayed with the same prominence as other financial statements. Comprehensive income consists of net earnings, the net unrealized gains or losses on available for sale marketable securities and foreign currency translation adjustments and is presented in the consolidated statements of shareholders' equity.

Earnings Per Share. Basic earnings per share is calculated by dividing net earnings applicable to common stock by the weighted average number of common stock shares outstanding for the period. Diluted earnings per share reflect the potential dilution that could occur if EMCORE's outstanding stock options were exercised. The effect of outstanding common stock purchase options and warrants, the convertible preferred stock and the convertible subordinated notes have been excluded from the diluted earnings per share calculation since the effect of such securities is anti-dilutive.

#### **Recent Accounting Pronouncements.**

## FASB Interpretation No. 47

In March 2005, the FASB issued FASB Interpretation No. 47, Accounting for Conditional Asset Retirement Obligations, an Interpretation of FASB Statement No. 143. FIN 47 clarifies the timing of liability recognition for legal obligations associated with the retirement of tangible long-lived assets when the timing and/or method of settlement of the obligations are conditional on a future event and where an entity would have sufficient information to reasonably estimate the fair value of an asset retirement obligation. FIN 47 is effective for conditional asset

retirement obligations occurring during fiscal years ending after December 15, 2005. EMCORE does not believe the adoption of this pronouncement on October 1, 2006 will have a material impact on its financial statements.

#### **SFAS** No. 151

In November 2004, the FASB issued Statement of Financial Accounting Standards No. 151, *Inventory Costs, an amendment of ARB No. 43, Chapter 4.* FAS 151 clarifies the accounting for abnormal amounts of idle facility expense, freight, handling costs, and wasted material (spoilage). FAS 151 requires that those items be recognized as current-period charges regardless of whether they meet the criterion of "so abnormal". In addition, it requires that allocation of fixed production overheads to the costs of conversion be based on the normal capacity of the production facilities. FAS 151 is effective for inventory costs incurred during fiscal years beginning after June 15, 2005. The Company believes that FAS 151 will not have a significant impact on its financial position or results of operations

## SFAS No. 154

In June 2005, FASB issued SFAS No. 154, Accounting Changes and Error Corrections, a replacement of APB Opinion No. 20, Accounting Changes, and FASB Statement No. 3, Reporting Accounting Changes in Interim Financial Statements. The Statement applies to all voluntary changes in accounting principle, and changes the requirements for accounting for and reporting of a change in accounting principle. SFAS 154 requires retrospective application to prior periods' financial statements of a voluntary change in accounting principle unless it is impracticable. SFAS 154 requires that a change in method of depreciation, amortization, or depletion for long-lived, non-financial assets be accounted for as a change in accounting estimate that is affected by a change in accounting principle. Opinion 20 previously required that such a change be reported as a change in accounting principle. SFAS 154 is effective for accounting changes and corrections of errors made in fiscal years beginning after December 15, 2005. EMCORE does not believe the adoption of this pronouncement on October 1, 2006 will have a material impact on its financial statements.

#### EITF No. 05-6

In June 2005, the Emerging Issues Task Force (EITF) issued No. 05-6, *Determining the Amortization Period for Leasehold Improvements*. The pronouncement requires that leasehold improvements acquired in a business combination or purchased subsequent to the inception of the lease be amortized over the lesser of the useful life of the asset or the lease term that includes reasonably assured lease renewals as determined on the date of the acquisition of the leasehold improvement. This pronouncement should be applied prospectively and EMCORE adopted it during the first quarter of fiscal 2006. EMCORE does not believe this pronouncement will have an impact on its financial statements.

#### SFAS No. 123(R)

Effective October 1, 2005, the first day of fiscal 2006, EMCORE adopted SFAS No. 123(R), *Share-Based Payment (Revised 2004)* on a modified prospective basis. As a result, EMCORE will include stock-based compensation costs in its results of operations for the quarter ended December 31, 2005, as more fully described in Note 3 to EMCORE's consolidated financial statements.

The above listing is not intended to be a comprehensive list of all of our significant accounting policies. In many cases, the accounting treatment of a particular transaction is specifically dictated by generally accepted accounting principles (GAAP). There also are areas in which management's judgment in selecting any available alternative would not produce a materially different result.

#### NOTE 3. Stock Options and Warrants.

#### Stock Options.

In accordance with Accounting Principles Board Opinion (APB) No. 25, Accounting for Stock Issued to Employees, as amended, no compensation expense is recorded for stock options or other stock-based awards that are granted to employees with an exercise price equal to or above the common stock price on the grant date. EMCORE accounts for stock-based compensation in accordance with APB 25, and provides the pro forma disclosures required by SFAS No. 123, Accounting for Stock-Based Compensation, as amended by SFAS No. 148, Accounting for Stock-Based Compensation Transition and Disclosure. EMCORE computes fair value for this purpose using the Black-Scholes option valuation model. The Black-Scholes model was developed for use in estimating the fair value of traded options that have no vesting restrictions and are fully transferable. In addition, option valuation models require the input of highly subjective assumptions, including the expected stock price volatility. EMCORE's options have characteristics significantly different from traded

options, and the input assumptions used in the model can materially affect the fair value estimate. The assumptions used in this model to estimate fair value and resulting values are as follows:

**Stock Option Plans** 

For the fiscal years ended September 30,	FY 2005	FY 2004	FY 2003
Expected dividend yield	0%	0%	0%
Expected stock price volatility	105%	109%	112%
Risk-free interest rate	3.8%	3.4%	2.8%
Weighted average expected life (in years)	5	5	5

The following table illustrates the effect on the net loss and net loss per share if EMCORE had applied the fair value recognition provisions of SFAS No. 123 to stock based compensation:

Loss per share

For the fiscal years ended September 30, (in thousands)	FY 2005	FY 2004	FY 2003
Net loss	\$ (13,107)	\$ (13,426)	\$ (38,525)
expense determined under fair value based methods for all awards, net of related tax effects	(2,927) \$ (16,034)	(3,476) \$ (16,902)	(3,339) \$ (41,864)
Reported net loss per basic and diluted share	\$ (0.28)	\$ (0.31)	\$ (1.04)
Pro forma net loss per basic and diluted share	\$ (0.34)	\$ (0.39)	\$ (1.13)

EMCORE has stock option plans to provide incentives to eligible employees, officers and directors in the form of stock options. Most of the options vest and become exercisable over three to five years and have ten year terms. EMCORE maintains two incentive stock option plans: the 2000 Stock Option Plan (2000 Plan), and the 1995 Incentive and Non Statutory Stock Option Plan (1995 Plan and, together with the 2000 Plan, the Option Plans). The 1995 Plan authorizes the grant of options to purchase up to 2,744,118 shares of EMCORE's common stock. As of September 30, 2005, no options were available for issuance under the 1995 Plan. The 2000 Plan authorizes the grant of options to purchase up to 6,850,000 shares of EMCORE's common stock. As of September 30, 2005, 449,972 options were available for issuance under the 2000 Plan. Certain options under the Option Plans are intended to qualify as incentive stock options pursuant to Section 422A of the Internal Revenue Code.

During fiscal 2005, 1,793,900 options were granted pursuant to the 2000 Plan at exercise prices ranging from \$1.98 to \$5.84 per share. As of September 30, 2005, 2004, and 2003, options with respect to 2,845,544, 2,489,807, and 3,088,389, were exercisable, respectively. The following table summarizes the activity under the Option Plans:

	Charre		eighted Average Exercise Price
	Shares	r	
Outstanding as of October 1, 2002	5,006,588	\$	11.79
Granted	4,181,349		1.87
Exercised	(156,716)		3.14
Cancelled	(3,280,155)		13.28
Outstanding as of September 30, 2003	5,751,066		3.98
Granted	1,920,950		3.03
Exercised	(1,327,819)		1.98
Cancelled	(842,884)		3.47
Outstanding as of September 30, 2004	5,501,313		4.21
Granted	1,793,900		3.23
Exercised	(482,881)		1.94
Cancelled	(646,106)		3.64
Outstanding as of September 30, 2005	6,166,226	\$	4.16

At September 30, 2005, stock options outstanding were as follows:

		Weighted Average Remaining		Weighted Average
<b>Exercise Price</b>	Options Outstanding	Contractual Life (Years)	Exercisable Options	<b>Exercise Price</b>
<\$1	1,920	2.18	1,920	\$ 0.23
\$1< to <\$5	4,770,314	7.99	1,515,522	2.66
\$5< to <\$10	1,167,152	4.15	1,101,262	6.84
>\$10	226,840	4.54	226,840	\$ 22.07
- -	6,166,226		2,845,544	

On September 30, 2002, EMCORE offered to all employees holding options with an exercise price of at least \$4.00 per share, excluding executive officers, the opportunity to exchange those options for new options to be issued on May 1, 2003. On October 30, 2002, EMCORE accepted all options tendered for exchange and canceled them all. On May 1, 2003, EMCORE issued 2,972,149 options in exchange for the tendered options. These options had an exercise price of \$1.82, which was the closing price for EMCORE common stock on May 1, 2003. With the exception of the new exercise price, the new options had the same terms as the tendered options.

#### Warrants.

Set forth below is a summary of EMCORE's outstanding warrants at September 30, 2005:

<b>Underlying Security</b>	<b>Exercise Price</b>	Warrants	<b>Expiration Date</b>
Common Stock (1)	\$2.16	14,796	August 21, 2006
Common Stock (2)	\$15.16 - \$31.18	16.739	March 5, 2006 - September 1, 2006

#### **Notes**

- (1) Issued in connection with EMCORE's December 1997 acquisition of MicroOptical Devices, Inc.
- (2) Issued in connection with EMCORE's IP agreement with Sandia Laboratories.

#### NOTE 4. GELcore Joint Venture.

In January 1999, General Electric Lighting and EMCORE formed GELcore, a joint venture to address the solid-state lighting market with high brightness light emitting diode-based (HB-LED) lighting systems. General Electric Lighting and EMCORE have agreed that this joint venture will be the exclusive vehicle for each party's participation in solid-state lighting. EMCORE has a 49% non-controlling interest in the GELcore venture, and accounts for this investment using the equity method of accounting. Additional investments in GELcore totaled approximately \$1.5 million in fiscal 2005. For the years ended September 30, 2005, 2004, and 2003, EMCORE recognized (loss) income of \$(0.1) million, \$0.8 million, and \$(1.2) million, respectively, related to this joint venture, which was recorded as a component of other income and expenses. As of September 30, 2005 and 2004, EMCORE's net investment in this joint venture amounted to approximately \$11.4 million and \$10.0 million, respectively.

#### NOTE 5. Acquisitions.

Fiscal 2004 - In October 2003, EMCORE acquired Molex Inc.'s 10G Ethernet transceiver business (Molex) for an initial \$1.0 million in cash, \$1.5 million in cash earn out based upon initial LX4 unit volumes, and future cash earnout payments calculated as a percentage of revenue, ranging from 3.7% to 0.25%, on LX4 product sold through December 2007. In June 2004, EMCORE purchased Corona Optical Systems, Inc. (Corona), a parallel optics company, for \$1.2 million in a cash-for-stock merger. These acquired businesses are a part of EMCORE's fiber optic operating segment.

Fiscal 2005 - In May 2005, EMCORE acquired the analog cable TV (CATV) and radio frequency (RF) over fiber specialty businesses from JDS Uniphase Corporation (JDSU) for \$1.5 million in cash plus a deferred payment, payable in quarterly installments, associated with EMCORE's quarterly usage of the acquired JDSU inventory valued between \$2.5 million and \$3.5 million. EMCORE will also pay JDSU a royalty on licensed intellectual property. The acquired business is a part of EMCORE's fiber optic operating segment. The preliminary allocation of the purchase price was based, in part, upon a valuation and estimates, and assumptions are subject to change. The preliminary purchase price was allocated as follows:

#### JDSU CATV Acquisition - Preliminary Allocation

(in thousands)		
Inventory	\$	3,450
Fixed assets		500
Cost investment in K2 Optronics		500
Intangible assets.		1,900
Accrued expenses	_	(4,850)
Total purchase price	\$	1,500

These transactions were accounted for as purchases in accordance with SFAS No. 141, *Business Combinations*; therefore, the tangible assets acquired were recorded at fair value on acquisition date. These acquisitions were not significant on a pro-forma basis, and therefore, pro-forma financial statements are not provided. The operating results of the assets acquired are included in the accompanying consolidated statement of operations from the date of acquisition.

#### **NOTE 6. Divestiture.**

In April 2005, EMCORE divested product technology focused on gallium nitride (GaN)-based power electronic devices for the power device industry. The new company, Velox Semiconductor Corporation (Velox), raised \$6.0 million from various venture capital partnerships. Five EMCORE employees transferred to Velox as full-time personnel and EMCORE contributed intellectual property and equipment receiving a 19.2% stake in Velox. As of September 30, 2005, the recorded value of EMCORE's investment in Velox was approximately \$1.3 million.

#### **NOTE 7. Investments.**

In addition to the GELcore joint venture and Velox investment mentioned above, in February 2002, EMCORE purchased \$1.0 million of preferred stock of Archcom Technology, Inc. (Archcom), a venture-funded, start-up optical networking components company that designs, manufactures, and markets a series of high performance lasers and photodiodes for the datacom and telecom industries. During fiscal 2004, Archcom raised additional capital, but EMCORE did not participate. As a result, we reduced the carrying value of our investment in Archcom by 50%, or \$0.5 million and recorded this expense as an investment loss in the statement of operations.

In October 2004, EMCORE invested \$1.0 million in K2 Optronics, Inc., a California-based company specializing in the design and manufacture of external cavity lasers, to strengthen our partnership in designing next-generation, high-performance, long-wavelength components on an exclusive basis for the CATV and FTTP markets. As part of the acquisition of JDSU's businesses, EMCORE also paid \$0.5 million to purchase JDSU's equity interest in K2 Optronics, Inc.

### **NOTE 8. Discontinued Operations.**

In November 2003, EMCORE sold its TurboDisc capital equipment business in an asset sale in November 2003 to a subsidiary of Veeco Instruments Inc. (Veeco) in a transaction that is valued at up to \$80.0 million. The selling price was \$60.0 million in cash at closing, with an additional aggregate maximum payout of \$20.0 million over the next two years. In March 2005, EMCORE received \$13.2 million of earn-out payment from Veeco in connection with its first year of net sales of TurboDisc products. After offsetting this receipt against expenses related to the discontinued operation, EMCORE recorded a net gain from the disposal of discontinued operations of \$12.5 million. EMCORE's maximum second year earn-out payment from Veeco is \$6.8 million. Based upon currently available information, EMCORE cannot predict whether it will receive a second year earn-out payment from Veeco because calendar year 2005 revenues from the TurboDisc capital equipment business may not exceed the minimum revenue earn-out threshold.

#### **NOTE 9. Severance Expense.**

Severance - SG&A expense included approximately \$0.9 million and \$1.2 million in severance-related charges in fiscal 2005 and 2004, respectively. In fiscal 2005, \$0.3 million of severance-related benefits was associated with the reduction of 51 employees related to the closure of the City of Industry, California (COI) facility. Excluding the COI facility closure, EMCORE further reduced its workforce by 39 employees, of whom 29 employees were engaged in manufacturing, 4 employees in SG&A, and 6 employees in R&D. In fiscal 2004, severance-related benefits were provided to 110 employees that were involuntary affected by a reduction in workforce. Severance expense by operating segment is summarized below:

Severance Expense
For the fiscal years ended Sentember 30

Tot the fiscal years chied september 50,		
(in thousands)	 FY 2005	 FY 2004
Operating Segment:	_	
Fiber Optics	\$ 610	\$ 831
Photovoltaics	230	85
Electronic Materials & Devices	60	240
Total Severance	\$ 900	\$ 1,156

The following table sets forth changes in the severance accrual account, the balance of which is expected to be paid by December 31, 2005.

#### **Severance Accrual**

(in thousands)		
Balance as of October 1, 2003	\$	24
New charges		1,156
Payments		(658)
Balance as of September 30, 2004		522
New charges		900
Payments	_	(1,392)
Balance as of September 30, 2005	\$	30

## NOTE 10. Receivables.

Accounts receivable consisted of the following:

## Accounts Receivable, net As of September 30,

(in thousands)	 2005	 2004
Accounts receivable	\$ 21,721	\$ 19,270
Accounts receivable – unbilled	1,240	2,171
Subtotal	22,961	21,441
Allowance for doubtful accounts	(328)	(666)
Total	\$ 22,633	\$ 20,775

The following table summarizes the changes in the allowance for doubtful accounts for the years ended September 30, 2005, 2004 and 2003:

## Allowance for Doubtful Accounts As of September 30,

(in thousands)	 2005	2004	 2003
Balance at beginning of year	\$ 666	\$ 1,041	\$ 1,185
Account adjustments	(302)	(215)	443
Write-offs (deductions)	(36)	(160)	(587)
Balance at end of year	\$ 328	\$ 666	\$ 1,041

In September 2005, EMCORE entered into a non-recourse receivables purchase agreement (AR Agreement) with Silicon Valley Bank (SVBank). Under the terms of the AR Agreement, EMCORE from time to time may sell, without recourse, certain accounts receivables to SVBank up to a maximum aggregate outstanding amount of \$20.0 million. The AR Agreement expires on December 31, 2006, unless the term is extended by mutual agreement by all parties. During the quarter ended September 30, 2005, EMCORE sold approximately \$2.2 million of account receivables to SVBank.

Receivables from related parties consisted of the following:

## Receivables, Related Parties As of September 30,

(in thousands)	2005	2004
Current assets:		
GELcore joint venture	\$ 185	\$ 215
Velox	249	-
Employee loans	3,000	-
Employee loans - interest portion	763	-
Subtotal	4,197	215
Long-term assets:		
Employee loans	169	3,169
Employee loans - interest portion	-	585
Subtotal	169	3,754
Total	\$ 4,366	\$ 3,969

#### **Employee Loans**

From time to time, prior to July 2002, EMCORE has loaned money to certain of its executive officers and directors. Pursuant to due authorization from EMCORE's Board of Directors, EMCORE loaned \$3.0 million to the Chief Executive Officer in February 2001. The promissory note matures on February 22, 2006 and bears interest (compounded annually) at a rate of (a) 5.18% per annum through May 23, 2002 and (b) 4.99% from May 24, 2002 through maturity. All interest is payable at maturity. The note is partially secured by a pledge of shares of EMCORE's common stock. Accrued interest at September 30, 2005 totaled approximately \$0.8 million.

In addition, pursuant to due authorization of the Company's Board of Directors, EMCORE loaned \$82,000 to the Chief Financial Officer (CFO) of EMCORE in December 1995. The loan does not bear interest and provides for offset of the loan via bonuses payable to the CFO over a period of up to 25 years. The remaining balance relates to \$87,260 of loans from the Company to an officer (who is not a Named Executive Officer) that were made during 1997 through 2000, and are payable on demand.

During the first quarter of fiscal 2005, pursuant to due authorization of the Company's Compensation Committee, EMCORE wrote-off \$34,000 of notes receivable that were issued in 1994 to certain EMCORE employees.

#### NOTE 11. Inventory, net.

Inventory is stated at the lower of cost or market, with cost being determined using the standard cost method that includes material, labor and manufacturing overhead costs. The components of inventory consisted of the following:

## Inventory, net As of September 30,

v- w-p-v v- y		
(in thousands)	 2005	 2004
Raw materials	\$ 15,482	\$ 9,000
Work-in-process	5,101	4,140
Finished goods	5,911	 5,754
Subtotal	26,494	18,894
Less: reserves	(8,146)	(4,055)
Total	\$ 18,348	\$ 14,839

EMCORE recorded write-downs of inventory of \$3.7 million and \$4.0 million for the years ended September 30, 2005 and 2004, respectively.

## NOTE 12. Property, Plant, and Equipment, net.

Property, plant, and equipment, net, consisted of the following:

## Property, Plant, and Equipment, net As of September 30,

(in thousands)	 2005	2004
Land	\$ 1,502	\$ 1,502
Building and improvements.	37,944	37,938
Equipment	71,854	72,094
Furniture and fixtures	5,002	5,002
Leasehold improvements	2,935	2,893
Construction in progress	3,390	1,406
Property and equipment under capital lease	 466	 466
Subtotal	 123,093	121,301
Less: accumulated depreciation and amortization	(66,136)	(55,947)
Total	\$ 56,957	\$ 65,354

At September 30, 2005, minimum future lease payments due under the capital leases are as follows:

#### **Lease Payments**

(in thousands)	
Year ending:	
September 30, 2006	\$ 21
September 30, 2007	8
Total minimum lease payments	29
Less: amount representing interest	2
Net minimum lease payments	27
Less: current portion	19
Long-term portion	\$ 8

Depreciation expense on owned property and equipment amounted to approximately \$14.5 million, \$13.2 million, and \$16.8 million in fiscal 2005, 2004, and 2003, respectively. Accumulated amortization on assets accounted under capital leases amounted to approximately \$0.4 million as of September 30, 2005 and 2004. In fiscal 2005, EMCORE wrote off \$0.4 million of equipment that has been abandoned for disposal.

## NOTE 13. Goodwill and Intangible Assets, net.

The following table sets forth changes in the carrying value of goodwill by reportable segment:

(in thousands)	Fiber Optics		Ph	otovoltaics	 Total
Balance as of September 30, 2004	\$	13,200	\$	20,384	\$ 33,584
Acquisition - earn out payments		1,059		<u>-</u>	 1,059
Balance as of September 30, 2005	\$	14,259	\$	20,384	\$ 34,643

The following table sets forth changes in the carrying value of intangible assets by reportable segment:

As of September 30,

(in thousands)		2005	2004			
	Gross Assets	Accumulated Amortization	Net Assets	Gross Assets	Accumulated Amortization	Net Assets
Fiber Optics:						
Patents	\$ 368	\$ (136)\$	232 \$	360	\$ (61)\$	299
Ortel acquired IP	3,274	(1,746)	1,528	3,274	(1,098)	2,176
JDSU acquired IP	1,650	(110)	1,540	-	_	-
Alvesta acquired IP	193	(107)	86	193	(68)	125
Molex acquired IP	558	(223)	335	558	(112)	446
Corona acquired IP	1,000	(267)	733	1,000	(66)	934
Subtotal	7,043	(2,589)	4,454	5,385	(1,405)	3,980
Photovoltaics:						
Patents	271	(101)	170	265	(49)	216
Tecstar acquired IP	1,900	(1,350)	550	1,900	(970)	930
Subtotal	2,171	(1,451)	720	2,165	(1,019)	1,146
Electronic Materials & Devices:						
Patents	390	(217)	173	235	(184)	51
Total	\$ 9,604	\$ (4,257) \$	5,347 \$	7,785	\$ (2,608) \$	5,177

Based on the carrying amount of the intangible assets as of September 30, 2005, the estimated future amortization expense is as follows:

## Amortization

(in thousands)

Period ending:

w +w	
Year ended September 30, 2006	\$ 1,884
Year ended September 30, 2007	1,485
Year ended September 30, 2008	939
Year ended September 30, 2009	585
Year ended September 30, 2010	272
Thereafter	182
Total future amortization expense.	\$ 5,347

## NOTE 14. Accrued Expenses and Other Current Liabilities.

The components of accrued expenses consisted of the following:

## **Accrued Expenses and Other Current Liabilities**

As of September 30,

(in thousands)	 2005	 2004
Compensation-related	\$ 4,974	\$ 4,875
Interest	1,814	1,814
Warranty	1,268	2,152
Professional fees	1,082	1,223
Royalty	551	1,554
Acquisition-related	5,006	-
Self insurance	646	1,182
Other	3,737	2,492
Total	\$ 19,078	\$ 15,292

The following table sets forth changes in the product warranty accrual account:

#### Warranty Reserve

(in thousands)	
Balance as of October 1, 2003	\$ 2,440
Accruals for warranty expense	1,502
Reversals due to use of liability	(751)
Accrual releases	 (1,039)
Balance as of September 30, 2004	2,152
Accruals for warranty expense	432
Reversals due to use of liability	(685)
Accrual releases	 (631)
Balance as of September 30, 2005	\$ 1,268

#### NOTE 15. Convertible Subordinated Notes.

In May 2001, EMCORE issued \$175.0 million aggregate principal amount of its 5% convertible subordinated notes due in May 2006 (2006 Notes). Interest is payable in arrears semiannually on May 15 and November 15 of each year. The notes are convertible into EMCORE common stock at a conversion price of \$48.76 per share, subject to certain adjustments, at the option of the holder. In December 2002, EMCORE purchased \$13.2 million principal amount of the 2006 Notes at prevailing market prices for an aggregate of approximately \$6.3 million, resulting in a gain of approximately \$6.6 million after netting unamortized debt issuance costs of approximately \$0.3 million.

On February 24, 2004, EMCORE exchanged approximately \$146.0 million, or 90.2%, of its remaining 2006 Notes for approximately \$80.3 million aggregate principal amount of new 5% Convertible Senior Subordinated Notes due May 15, 2011 (2011 Notes) and approximately 7.7 million shares of EMCORE common stock. Interest on the 2011 Notes is payable in arrears semiannually on May 15 and November 15 of each year. The notes are convertible into EMCORE common stock at a conversion price of \$8.06 per share, subject to adjustment under customary anti-dilutive provisions. They also are redeemable should EMCORE's common stock price reach \$12.09 per share. As a result of this transaction, EMCORE reduced debt by approximately \$65.7 million, recorded a gain from early debt extinguishment of approximately \$12.3 million.

For the years ended September 30, 2005, 2004, and 2003, interest expense relating to the notes approximated \$4.8 million, \$6.1 million, and \$8.3 million, respectively.

#### Subsequent Event

Fiscal 2006: In November 2005, EMCORE exchanged \$14,425,000 aggregate principal amount of EMCORE's 2006 Notes for \$16,580,460 aggregate principal amount of newly issued Convertible Senior Subordinated Notes due May 15, 2011 (New 2011 Notes) pursuant to an Exchange Agreement (Agreement) with Alexandra Global Master Fund Ltd. (Alexandra). The terms of the New 2011 Notes are identical in all material respects to EMCORE's 2011 Notes. The New 2011 Notes are ranked pari passu with the existing 2011 Notes. The New 2011 Notes will be convertible at any time prior to maturity, unless previously redeemed or repurchased by EMCORE, into the shares of EMCORE common stock, no par value, at the conversion rate of 124.0695 shares of common stock per \$1,000 principal amount. The effective conversion rate is \$8.06 per share of common stock, subject to adjustment under customary anti-dilutive provisions. They also are redeemable should EMCORE's common stock price reach \$12.09 per share. The 2006 Notes exchanged by Alexandra have been reclassified to long-term debt in the accompanying balance sheets. As a result of this transaction, EMCORE will recognize a non-cash loss in the first quarter of fiscal 2006 related to the early extinguishment of debt. Furthermore, the 2006 Notes exchanged by Alexandra represented approximately 91.4% of the \$15,775,000 total amount of existing 2006 Notes outstanding at the time of the transaction. EMCORE intends to redeem for cash the remaining \$1,350,000 of 2006 Notes on or before the May 15, 2006 maturity date.

#### NOTE 16. Commitments and Contingencies.

EMCORE leases certain land, facilities, and equipment under non-cancelable operating leases. All of the leases provide for rental adjustments for increases in base rent (up to specific limits), property taxes, and general property maintenance that would be recorded as rent expense. EMCORE also has subleased a portion of one of its leased facilities to a third party. Net facility and equipment rent expense under such leases amounted to approximately \$1.9 million, \$2.3 million,

and \$2.1 million for the years ended September 30, 2005, 2004, and 2003, respectively. Future minimum rental payments under EMCORE's non-cancelable operating leases with an initial or remaining term of one year or more as of September 30, 2005 are as follows:

#### **Operating Leases**

(in thousands)	
Period ending:	
September 30, 2006	\$ 1,853
September 30, 2007	1,265
September 30, 2008	858
September 30, 2009	872
September 30, 2010	885
Thereafter	3,276
Total minimum lease payments	\$ 9,009

Future amounts to be received from third parties related to the sublease of certain of EMCORE's facilities are as follows:

#### **Subleases**

(in thousands)

Period ending:

September 30, 2006	\$ 136
Total minimum lease payments	\$ 136

EMCORE is involved in lawsuits and proceedings that arise in the ordinary course of business. There are no matters pending that we expect to be material in relation to our business, consolidated financial condition, results of operations, or cash flows.

#### **NOTE 17. Income Taxes.**

A reconciliation of the income tax provision at the federal statutory rate to the income tax provision at the effective tax rate is as follows:

For the fiscal years ended September 30,	FY 2005	FY 2004	FY 2003	
US statutory income tax rate	(34.0)%	(34.0)%	(34.0)%	
State rate, net of federal benefit	(5.9)	(5.9)	(5.9)	
Valuation allowance	39.9	39.9	39.9	
Effective tax rate	-%	-%	-%	

As a result of its losses, the Company did not incur any income tax expense during the years ended September 30, 2005, 2004 and 2003.

Significant components of the Company's deferred tax assets are as follows:

## For the fiscal years ended September 30,

(in thousands)	FY 2005	FY 2004
Deferred tax assets (liabilities):		
Federal net operating loss carryforwards	\$ 94,634	\$ 88,799
Research credit carryforwards (state and federal)	2,024	4,124
Inventory reserves	2,751	1,360
Accounts receivable reserves	112	233
Accrued warranty reserve	431	852
State net operating loss carryforwards	15,860	15,277
Investment writedown	4,766	4,766
Other	1,586	1,993
Fixed assets and intangibles	2,256	(3,920)
Total deferred tax assets (liabilities)	124,420	113,484
Valuation Allowance	(124,420)	(113,484)
Net deferred tax asset	\$ _	\$ -

Realization of the deferred tax assets is dependent upon future earnings, if any, the timing and amount of which are uncertain. Accordingly, the net deferred tax assets have been fully offset by a valuation allowance.

As of September 30, 2005, the Company had net operating loss carryforwards for federal income tax purposes of approximately \$278.0 million, which expire beginning in the year 2007 through 2025. The Company also has state net operating loss carryforwards of approximately \$176.0 million, which expire beginning in the year 2006. The Company also has federal and state research and development tax credits of approximately \$0.7 million and \$1.3 million. The research credits will begin to expire in the year 2006 through 2025.

Utilization of the Company's net operating loss and tax credit carryforwards may be subject to a substantial annual limitation due to the ownership change limitations set forth in Internal Revenue Code Section 382 and similar state provisions. Such an annual limitation could result in the expiration of the net operating loss and tax credit carryforwards before utilization.

The Company is incorporated in the State of New Jersey, which presently limits the use of net operating loss carryforwards due to state government budget deficits.

## NOTE 18. Shareholders' Equity.

<u>Preferred Stock</u>: EMCORE's certificate of incorporation authorizes the Board of Directors to issue up to 5,882,352 shares of preferred stock of EMCORE upon such terms and conditions having such rights, privileges and preferences as the Board of Directors may determine.

<u>Future Issuances:</u> As of September 30, 2005, EMCORE has reserved a total of 17,024,659 shares of its common stock for future issuances as follows:

	Number of Shares
For exercise of outstanding warrants to purchase common stock	31,535
For exercise of outstanding common stock options	6,166,226
For conversion of subordinated notes	10,283,307
For future common stock option awards	449,972
For future issuances to employees under the Employee Stock Purchase Plan	93,619
Total reserved	17,024,659

## NOTE 19. Segment Data and Related Information.

Effective January 1, 2005, EMCORE reorganized its reporting structure into three segments: Fiber Optics, Photovoltaics, and Electronic Materials and Devices. EMCORE's Fiber Optics revenues are derived primarily from sales of optical components and subsystems for CATV, fiber to the premise, enterprise routers and switches, telecom grooming switches, core routers, high performance servers, supercomputers and satellite communications data links. EMCORE's Photovoltaics revenues are derived primarily from the sales of solar power conversion products, including solar cells, covered interconnect solar cells, and solar panels. EMCORE's Electronic Materials and Devices revenues are derived primarily from sales of wireless components, such as RF materials including Hetero-junction Bipolar Transistors and enhancement-mode pseudomorphic high electron mobility transistors, GaN materials for wireless base stations, and process development technology.

The following table sets forth the revenues and percentage of total revenues attributable to each of EMCORE's operating segments for each of the past three fiscal years.

Product Revenues For the fiscal years ended September 30,	 FY	2005	FY 2	004	FY 2	003
(in thousands)	Revenue	% of Revenue	Revenue	% of Revenue	Revenue	% of Revenue
Fiber Optics	\$ 81,960	64.2%	\$ 56,169	60.4%	\$ 32,658	54.2%
Photovoltaics	33,407	26.2	25,716	27.6	18,196	30.2
Electronic Materials and Devices	 12,236	9.6	11,184	12.0	9,430	15.6
Total revenues	\$ 127,603	100.0%	\$ 93,069	100.0%	\$ 60,284	100.0%

The following table sets forth EMCORE's consolidated revenues by geographic region. Revenue was assigned to geographic regions based on the customers' or contract manufacturers' shipment locations.

Geographic Revenues FY 2003 For the fiscal years ended September 30, FY 2004 % of % of % of Revenue Revenue (in thousands) Revenue Revenue Revenue Revenue United States..... 71.4% 107,956 84.6% \$ 66,485 44,136 73.2% \$ 13,728 15,912 9,018 15.0 Asia and South America ..... 10.8 17.1 5,919  $4.\underline{6}$ 11.5 Europe ..... 10,672 7,130 11.8 100.0% 60,284 127,603 93.069 100.0% 100.0% Total revenues.....

In fiscal 2005, Cisco Systems, Inc. (Cisco) accounted for 19% of our total revenue. In fiscal 2004, Motorola, Inc. (Motorola) and Cisco accounted for 13% and 8% of our total revenue, respectively. In fiscal 2003, Motorola accounted for 14% of total revenue.

The following table set forth operating loss attributable to each EMCORE operating segment.

## **Operating Loss by Segment**

For the fiscal years ended September 30,			
(in thousands)	FY 2005	FY 2004	FY 2003
Operating loss by segment:			
Fiber Optics	\$ (13,681)	\$ (24,889)	\$ (19,790)
Photovoltaics	(4,234)	(8,571)	(14,488)
Electronic Materials and Devices	(3,793)	(4,733)	(6,036)
Total operating loss	(21,708)	(38,193)	(40,314)
Other (income) expenses:			
Interest expense, net	3,763	5,373	7,279
Gain from debt extinguishment	-	(12,312)	(6,614)
Investment loss	-	500	-
Equity in net loss (income) of GELcore	112	(789)	1,228
Total other expenses (income)	3,875	(7,228)	1,893
Loss from continuing operations	\$ (25,583)	\$ (30,965)	\$ (42,207)

Long-lived assets (consisting of property, plant and equipment, goodwill and intangible assets) for each operating segment are as follows:

## Long-Lived Assets As of September 30,

(in thousands)	 2005	 2004
Fiber Optics	\$ 56,261	\$ 59,802
Photovoltaics	37,861	38,577
Electronic Materials and Devices	2,825	5,736
Total	\$ 96,947	\$ 104,115

## NOTE 20. Employee Benefits.

EMCORE has a savings plan (Savings Plan) that qualifies as a deferred salary arrangement under Section 401(k) of the Internal Revenue Code. Under the Savings Plan, participating employees may defer a portion of their pretax earnings, up to the Internal Revenue Service annual contribution limit. All employer contributions are made in EMCORE's common stock. For the years ended September 30, 2005, 2004, and 2003, EMCORE contributed approximately \$734,000, \$739,000, and \$701,000, respectively, in common stock to the Savings Plan.

EMCORE adopted an Employee Stock Purchase Plan (ESPP) in fiscal 2000, which was amended in fiscal 2004. The amendment changed the ESPP plan from a 12-month duration plan to a 6-month duration plan, with new participation periods beginning in January and July of each year. The ESPP provides employees of EMCORE with an opportunity to purchase common stock through payroll deductions. The option price is set at 85% of the market price for EMCORE's common stock on either the first or last day of the participation period, whichever is lower. Contributions are limited to 10% of an employee's compensation. The Board of Directors has reserved 1,000,000 shares of common stock for issuance under the ESPP.

The remaining amount of shares reserved for the ESPP are as follows:

	Number of Shares
Original amount of shares reserved for the ESPP	1,000,000
Number of shares issued in December 2000 for CY2000	(16,534)
Number of shares issued in December 2001 for CY2001	(48,279)
Number of shares issued in December 2002 for CY2002	(89,180)
Number of shares issued in December 2003 for CY2003	(244,166)
Number of shares issued in June 2004 for first half of CY2004	(166,507)
Number of shares issued in December 2004 for second half of CY2004	(, ,,-)
Number of shares issued in June 2005 for first half of CY2005	(174,169)
Remaining shares reserved for the ESPP as of September 30, 2005	93,619

NOTE 21. Quarterly Financial Data (Unaudited).

(in thousands)	]	Dec. 31, 2003	I	Mar. 30, 2004	J	June 30, 2004	S	ept. 30, 2004	]	Dec. 31, 2004	N	1ar. 30, 2005	J	June 30, 2005	S	ept. 30, 2005
Revenue	\$	23,125	\$	23,180	\$	21,225 \$	5	25,539	\$	26,964 \$	3	30,430	\$	33,234	\$	36,975
Cost of revenue	Ψ	19,945	Ψ	20,499	Ψ	20,811	_	24,525	Ψ	24,889		24,901	Ψ	26,503	Ψ	30,453
Gross profit		3,180		2,681		414		1,014		2,075		5,529		6,731		6,522
Operating expenses:																
Selling, general & administrative		5,307		5,644		5,723		5,253		5,560		5,127		7,902		6,547
Research and development		6,046		5,714		6,535		5,260		5,059		4,069		4,061		4,240
Total operating expenses		11,353		11,358		12,258		10,513		10,619		9,196		11,963		10,787
Operating loss		(8,173)		(8,677)		(11,844)		(9,499)		(8,544)		(3,667)		(5,232)		(4,265)
Other (income) expenses:																
Interest expense, net		1,867		1,486		1,004		1,016		969		953		905		936
Gain from debt extinguishment		-		(12,312)		-		-		-		-		-		-
Investment loss		-		-		-		500		-		-		-		-
Equity in net loss (income) of																
GELcore		(267)		51		(341)		(232)		(372)		297		778		(591)
Total other expenses (income)		1,600		(10,775)		663		1,284		597		1,250		1,683		345
(Loss) income from continuing operations		(9,773)		2,098		(12,507)		(10,783)		(9,141)		(4,917)		(6,915)		(4,610)
community operations		(,,,,,,,)		_,,,,		(12,007)		(10,700)		(>,1 .1)		(1,,,,,)		(0,,,10)		(1,010)
Discontinued operations:																
Loss from discontinued operations.		(1,697)		(348)		-		-		-		-		-		-
Gain on disposal of discontinued operations		19,584		_								12,476				
Income (loss) from	_	19,364		<del></del> -				<del></del> -				12,470				
discontinued operations		17,887		(348)		_		_		_		12,476		_		_
Net income (loss)	\$		\$		\$	(12,507) \$	5	(10,783)	\$	(9,141) \$	5		\$	(6,915)	\$	(4,610)

## REPORT OF INDEPENDENT REGISTERED PUBLIC ACCOUNTING FIRM

To the Board of Directors and Shareholders of EMCORE Corporation Somerset, New Jersey

We have audited the accompanying consolidated balance sheets of EMCORE Corporation (the "Company") as of September 30, 2005 and 2004, and the related consolidated statements of operations, shareholders' equity, and cash flows for each of the three years in the period ended September 30, 2005. These financial statements are the responsibility of the Company's management. Our responsibility is to express an opinion on these financial statements based on our audits.

We conducted our audits in accordance with the standards of the Public Company Accounting Oversight Board (United States). Those standards require that we plan and perform the audit to obtain reasonable assurance about whether the financial statements are free of material misstatement. An audit includes examining, on a test basis, evidence supporting the amounts and disclosures in the financial statements. An audit also includes assessing the accounting principles used and significant estimates made by management, as well as evaluating the overall financial statement presentation. We believe that our audits provide a reasonable basis for our opinion.

In our opinion, such consolidated financial statements present fairly, in all material respects, the financial position of EMCORE Corporation as of September 30, 2005 and 2004, and the results of its operations and its cash flows for each of the three years in the period ended September 30, 2005, in conformity with accounting principles generally accepted in the United States of America.

We have also audited, in accordance with the standards of the Public Company Accounting Oversight Board (United States), the effectiveness of the Company's internal control over financial reporting as of September 30, 2005, based on the criteria established in *Internal Control—Integrated Framework* issued by the Committee of Sponsoring Organizations of the Treadway Commission and our report dated December 14, 2005 expressed an unqualified opinion on management's assessment of the effectiveness of the Company's internal control over financial reporting and an unqualified opinion on the effectiveness of the Company's internal control over financial reporting.

DELOITTE & TOUCHE LLP

Parsippany, New Jersey December 14, 2005

## ITEM 9. CHANGES IN AND DISAGREEMENTS WITH ACCOUNTANTS ON ACCOUNTING AND FINANCIAL DISCLOSURE.

None.

### ITEM 9A. CONTROLS AND PROCEDURES.

## (a) Evaluation of Disclosure Controls and Procedures

The term "disclosure controls and procedures" is defined in Rules 13a-15(e) and 15d-15(e) of the Securities Exchange Act of 1934, as amended (Exchange Act). This term refers to the controls and procedures of a company that are designed to ensure that information required to be disclosed by a company in the reports that it files under the Exchange Act is recorded, processed, summarized, and reported within required time periods. Our Chief Executive Officer and our Chief Financial Officer have evaluated the effectiveness of our disclosure controls and procedures as of the end of the period covered by this annual report. They have concluded that, as of that date, our disclosure controls and procedures were effective at ensuring that required information will be disclosed on a timely basis in our reports filed under the Exchange Act.

## (b) Changes in Internal Control over Financial Reporting

No change in our internal control over financial reporting (as defined in Rules 13a-15(f) and 15d-15(f) under the Exchange Act) occurred during the fiscal quarter ended September 30, 2005 that has materially affected, or is reasonably likely to materially affect, our internal control over financial reporting.

## (c) Report of Management on Internal Control Over Financial Reporting

Our management is responsible for establishing and maintaining adequate internal control over financial reporting for the company. Internal control over financial reporting is a process to provide reasonable assurance regarding the reliability of our financial reporting for external purposes in accordance with accounting principles generally accepted in the United States of America. Internal control over financial reporting includes maintaining records that in reasonable detail accurately and fairly reflect our transactions; providing reasonable assurance that transactions are recorded as necessary for preparation of our financial statements; providing reasonable assurance that receipts and expenditures of company assets are made in accordance with management authorization; and providing reasonable assurance that unauthorized acquisition, use or disposition of company assets that could have a material effect on our financial statements would be prevented or detected on a timely basis. Because of its inherent limitations, internal control over financial reporting is not intended to provide absolute assurance that a misstatement of our financial statements would be prevented or detected.

Management conducted an evaluation of the effectiveness of our internal control over financial reporting based on the framework in *Internal Control - Integrated Framework* issued by the Committee of Sponsoring Organizations of the Treadway Commission. Based on this evaluation, management concluded that the company's internal control over financial reporting was effective as of September 30, 2005. Deloitte & Touche LLP has audited this assessment of our internal control over financial reporting; their report is included below.

## REPORT OF INDEPENDENT REGISTERED PUBLIC ACCOUNTING FIRM

To the Board of Directors and Shareholders of EMCORE Corporation Somerset, New Jersey

We have audited management's assessment, included in Item 9A Controls and Procedures - Report of Management on Internal Control Over Financial Reporting, that EMCORE Corporation (the "Company") maintained effective internal control over financial reporting as of September 30, 2005 based on criteria established in *Internal Control—Integrated Framework* issued by the Committee of Sponsoring Organizations of the Treadway Commission. The Company's management is responsible for maintaining effective internal control over financial reporting and for its assessment of the effectiveness of internal control over financial reporting. Our responsibility is to express an opinion on management's assessment and an opinion on the effectiveness of the Company's internal control over financial reporting based on our audit.

We conducted our audit in accordance with the standards of the Public Company Accounting Oversight Board (United States). Those standards require that we plan and perform the audit to obtain reasonable assurance about whether effective internal control over financial reporting was maintained in all material respects. Our audit included obtaining an understanding of internal control over financial reporting, evaluating management's assessment, testing and evaluating the design and operating effectiveness of internal control, and performing such other procedures as we considered necessary in the circumstances. We believe that our audit provides a reasonable basis for our opinions.

A company's internal control over financial reporting is a process designed by, or under the supervision of, the company's principal executive and principal financial officers, or persons performing similar functions, and effected by the company's board of directors, management, and other personnel to provide reasonable assurance regarding the reliability of financial reporting and the preparation of financial statements for external purposes in accordance with generally accepted accounting principles. A company's internal control over financial reporting includes those policies and procedures that (1) pertain to the maintenance of records that, in reasonable detail, accurately and fairly reflect the transactions and dispositions of the assets of the company; (2) provide reasonable assurance that transactions are recorded as necessary to permit preparation of financial statements in accordance with generally accepted accounting principles, and that receipts and expenditures of the company are being made only in accordance with authorizations of management and directors of the company; and (3) provide reasonable assurance regarding prevention or timely detection of unauthorized acquisition, use, or disposition of the company's assets that could have a material effect on the financial statements.

Because of the inherent limitations of internal control over financial reporting, including the possibility of collusion or improper management override of controls, material misstatements due to error or fraud may not be prevented or detected on a timely basis. Also, projections of any evaluation of the effectiveness of the internal control over financial reporting to future periods are subject to the risk that the controls may become inadequate because of changes in conditions, or that the degree of compliance with the policies or procedures may deteriorate.

In our opinion, management's assessment that the Company maintained effective internal control over financial reporting as of September 30, 2005, is fairly stated, in all material respects, based on the criteria established in *Internal Control—Integrated Framework* issued by the Committee of Sponsoring Organizations of the Treadway Commission. Also in our opinion, the Company maintained, in all material respects, effective internal control over financial reporting as of September 30, 2005, based on the criteria established in *Internal Control—Integrated Framework* issued by the Committee of Sponsoring Organizations of the Treadway Commission.

We have also audited, in accordance with the standards of the Public Company Accounting Oversight Board (United States), the consolidated financial statements as of and for the year ended September 30, 2005 of the Company and our report dated December 14, 2005 expressed an unqualified opinion on those financial statements.

DELOITTE & TOUCHE LLP

Parsippany, New Jersey December 14, 2005

## ITEM 9B. OTHER INFORMATION.

None.

### **PART III**

## ITEM 10. DIRECTORS AND EXECUTIVE OFFICERS OF THE REGISTRANT.

Information regarding our executive officers and directors required by this Item is incorporated by reference to EMCORE's Definitive Proxy Statement in connection with the 2005 Annual Meeting of Stockholders (the "Proxy Statement"), which will be filed with the Securities and Exchange Commission within 120 days after the fiscal year ended September 30, 2005. Information required by Item 405 of Regulation S-K is incorporated by reference to the section entitled "Section 16(a) Beneficial Ownership Reporting Compliance" in the Proxy Statement.

We have adopted a code of ethics entitled the "EMCORE Corporation Code of Business Conduct and Ethics," which is applicable to all employees, officers, and directors of EMCORE. The full text of our Code of Business Conduct and Ethics is included with the Corporate Governance information available on our website (www.emcore.com).

### ITEM 11. EXECUTIVE COMPENSATION.

Information required by this Item is incorporated by reference to the section entitled "Executive Compensation" in the Proxy Statement.

## ITEM 12. SECURITY OWNERSHIP OF CERTAIN BENEFICIAL OWNERS AND MANAGEMENT AND RELATED STOCKHOLDER MATTERS.

Information regarding security ownership of certain beneficial owners and management is incorporated by reference to the section entitled "Security Ownership of Certain Beneficial Owners and Management" in the Proxy Statement.

Information regarding EMCORE's equity compensation plans is incorporated by reference to the section entitled "Equity Compensation Plans" in the Proxy Statement.

### ITEM 13. CERTAIN RELATIONSHIPS AND RELATED TRANSACTIONS.

Information required by this Item is incorporated by reference to the sections entitled "Certain Relationships and Related Transactions" and "Compensation Committee Interlocks and Insider Participation" in the Proxy Statement.

## ITEM 14. PRINCIPAL ACCOUNTING FEES AND SERVICES.

Information required by this Item is incorporated by reference to the sections entitled "Independent Auditors" in the Proxy Statement.

## **PART IV**

## ITEM 15. EXHIBITS, FINANCIAL STATEMENT SCHEDULES.

### (a)(1) Financial Statements

Included in Part II, Item 8 of this Annual Report on Form 10-K:

Consolidated Statements of Operations for the fiscal years ended September 30, 2005, 2004, and 2003	49
Consolidated Balance Sheets as of September 30, 2005 and 2004	50
Consolidated Statements of Shareholders' Equity for the fiscal years ended September 30, 2005, 2004, and 2003	51
Consolidated Statements of Cash Flows for the fiscal years ended September 30, 2005, 2004, and 2003	52
Notes to Consolidated Financial Statements	53
Report of Independent Registered Public Accounting Firm	70

## (a)(2) Financial Statement Schedule

The applicable Financial Statement Schedules required under this Item 15(a)(2) are presented in the Company's consolidated financial statements and notes thereto under Item 8 of this Annual Report on Form 10-K.

## (a)(3) Exhibits

Exhibit No. Description 2.1 Asset Purchase Agreement, dated as of November 3, 2003, by and among Veeco St. Paul Inc., Veeco Instruments Inc., and Registrant (incorporated by reference to Exhibit 2.1 to Registrant's Current Report on Form 8-K filed November 18, 2003). 2.2 Purchase Agreement, dated as of May 27, 2005, between JDS Uniphase Corporation and Registrant (incorporated by reference to Exhibit 2.1 to Registrant's Current Report on Form 8-K filed June 3, 2005). 3.1 Restated Certificate of Incorporation, dated December 21, 2000 (incorporated by reference to Exhibit 3.1 to Registrant's Annual Report on Form 10-K for the fiscal year ended September 30, 2000). 3.2 Amended By-Laws, as amended through December 21, 2000 (incorporated by reference to Exhibit 3.2 to Registrant's Annual Report on Form 10-K for the fiscal year ended September 30, 2000). 4.1 Indenture, dated as of May 7, 2001, between Registrant and Wilmington Trust Company, as Trustee (incorporated by reference to Exhibit 4.1 to Registrant's Quarterly Report on Form 10-Q for the fiscal quarter ended March 31, 2001). 4.2 Note, dated as of May 7, 2001, in the amount of \$175,000,000 (incorporated by reference to Exhibit 4.2 to Registrant's Quarterly Report on Form 10-Q for the fiscal quarter ended March 31, 2001). 4.3 Indenture, dated as of February 24, 2004, between Registrant and Deutsche Bank Trust Company Americas, as Trustee (incorporated by reference to Exhibit 4.3 to Registrant's Annual Report on Form 10-

K for the fiscal year ended September 30, 2004).

Exhibit No.	<u>Description</u>
4.4	Note dated as of February 24, 2004, in the amount of \$80,276,000 (incorporated by reference to Exhibit 4.4 to Registrant's Annual Report on Form 10-K for the fiscal year ended September 30, 2004).
4.5	Note, dated as of November 16, 2005, in the amount of 16,580,460.*
4.6	Indenture, dated as of November 16, 2005, between Registrant and Deutsche Bank Trust Company Americas, as Trustee.*
10.1	Specimen certificate for shares of common stock (incorporated by reference to Exhibit 4.1 to Amendment No. 3 to the Registration Statement on Form S-1 (File No. 333-18565) filed with the Commission on February 24, 1997).
10.2	Transaction Agreement dated January 20, 1999 between General Electric Company and Registrant (incorporated by reference to Exhibit 10.1 to Registrant's Amended Quarterly Report on Form 10-Q/A filed on May 17, 1999). Confidential treatment has been requested by EMCORE for portions of this document. Such portions are indicated by "[*]".
10.3†	1995 Incentive and Non-Statutory Stock Option Plan (incorporated by reference to Exhibit 10.1 to the Amendment No. 1 to the Registration Statement on Form S-1 filed on February 6, 1997).
10.4†	1996 Amendment to Option Plan (incorporated by reference to Exhibit 10.2 to Amendment No. 1 to the Registration Statement on Form S-1 filed on February 6, 1997).
10.5†	MicroOptical Devices 1996 Stock Option Plan (incorporated by reference to Exhibit 99.1 to the Registration Statement on Form S-8 filed on February 6, 1998).
10.6†	2000 Stock Option Plan, as amended and restated, effective February 20, 2004 (incorporated by reference to Exhibit 4.1 to the Registration Statement on Form S-8 filed on August 10, 2004).
10.7†	2000 Employee Stock Purchase Plan (incorporated by reference to Exhibit 4.3 to the Registration Statement on Form S-8 filed on May 18, 2000).
10.8†	Directors' Stock Award Plan (incorporated herein by reference to Exhibit 99.1 to Registrant's Original Registration Statement of Form S-8 filed on November 5, 1997), as amended by the Registration Statement on Form S-8 filed on August 10, 2004.
10.9†	Amended and Restated Note, dated as of May 23, 2002 between Registrant and Reuben F. Richards, Jr. (incorporated by reference to Exhibit 10.1 to Registrant's Quarterly Report on Form 10-Q for the fiscal quarter ended June 30, 2002).
10.10†	Amended and Restated Stock Pledge Agreement, dated as of May 23, 2002 between Registrant and Reuben F. Richards, Jr. (incorporated by reference to Exhibit 10.2 to Registrant's Quarterly Report on Form 10-Q for the fiscal quarter ended June 30, 2002).
10.11†	Fiscal 2006 Executive Bonus Plan (incorporated by reference to Registrant's Current Report on Form 8-K filed on October 25, 2005).
10.12†	Terms of Executive Severance Policy (incorporated by reference to Exhibit 10.1 to Registrant's Quarterly Report on Form 10-Q for the fiscal quarter ended December 31, 2004).
10.13†	Outside Directors' Cash Compensation Plan, dated as of October 20, 2005 (incorporated by reference to Exhibit 10.1 to Registrant's Current Report on Form 8-K filed on October 25, 2005).

Exhibit No.	<u>Description</u>
10.14	Non-Recourse Receivables Purchase Agreement, dated as of September 23, 2005, between Registrant and Silicon Valley Bank.*
10.15	Exchange Agreement, dated as of November 10, 2005, by and between Alexandra Global Master Fund Ltd. and Registrant.*
14.1	Code of Ethics for Financial Professionals (incorporated by reference to Exhibit 14.1 to Registrant's Annual Report on Form 10-K for the fiscal year ended September 30, 2003).
21.1	Subsidiaries of the Registrant.*
23.1	Consent of Deloitte & Touche LLP.*
31.1	Certificate of Chief Executive Officer Pursuant to Section 302 of the Sarbanes-Oxley Act of 2002, dated December 14, 2005.*
31.2	Certificate of Chief Financial Officer Pursuant to Section 302 of the Sarbanes-Oxley Act of 2002, dated December 14, 2005.*
32.1	Certificate of Chief Executive Officer Pursuant to Section 906 of the Sarbanes-Oxley Act of 2002, dated December 14, 2005.*
32.2	Certificate of Chief Financial Officer Pursuant to Section 906 of the Sarbanes-Oxley Act of 2002, dated December 14, 2005.*

<sup>\*</sup> Filed herewith

<sup>†</sup> Management contract or compensatory plan

## **SIGNATURES**

Pursuant to the requirements of Section 13 or 15(d) of the Securities and Exchange Act of 1934, the registrant has duly caused this report to be signed on its behalf by the undersigned, thereunto duly authorized.

### **EMCORE CORPORATION**

Date: December 14, 2005 By: /s/ Reuben F. Richards, Jr.

Reuben F. Richards, Jr.

President and Chief Executive Officer (Principal Executive Officer)

### POWER OF ATTORNEY

Each person whose signature appears below constitutes and appoints and hereby authorizes Reuben F. Richards, Jr. and Thomas G. Werthan, severally, such person's true and lawful attorneys-in-fact, with full power of substitution or resubstitution, for such person and in his name, place and stead, in any and all capacities, to sign on such person's behalf, individually and in each capacity stated below, any and all amendments, including post-effective amendments to this Form 10-K, and to file the same, with all exhibits thereto, and other documents in connection therewith, with the Commission granting unto said attorneys-in-fact, full power and authority to do and perform each and every act and thing requisite or necessary to be done in and about the premises, as fully to all intents and purposes as such person might or could do in person, hereby ratifying and confirming all that said attorneys-in-fact, or their substitute or substitutes, may lawfully do or cause to be done by virtue hereof.

Pursuant to the requirements of the Securities Exchange Act of 1934, this report has been signed below by the following persons on behalf of the registrant in the capacities indicated, on December 14, 2005.

<b>Signature</b>	<u>Title</u>
/s/ Thomas J. Russell Thomas J. Russell	Chairman of the Board and Director
/s/ Reuben F. Richards, Jr. Reuben F. Richards, Jr.	President, Chief Executive Officer, and Director (Principal Executive Officer)
/s/ Thomas G. Werthan Thomas G. Werthan	Executive Vice President, Chief Financial Officer, and Director (Principal Accounting and Financial Officer)
/s/ Richard A. Stall Richard A. Stall	Executive Vice President, Chief Technology Officer, and Director
/s/ Robert Louis-Dreyfus Robert Louis-Dreyfus	Director
/s/ Charles T. Scott Charles T. Scott	Director
/s/ Robert Bogomolny Robert Bogomolny	Director
<u>/s/ John Gillen</u> John Gillen	Director

## **EXHIBIT INDEX**

Exhibit No.	<u>Description</u>
2.1	Asset Purchase Agreement, dated as of November 3, 2003, by and among Veeco St. Paul Inc., Veeco Instruments Inc., and Registrant (incorporated by reference to Exhibit 2.1 to Registrant's Current Report on Form 8-K filed November 18, 2003).
2.2	Purchase Agreement, dated as of May 27, 2005, between JDS Uniphase Corporation and Registrant (incorporated by reference to Exhibit 2.1 to Registrant's Current Report on Form 8-K filed June 3, 2005).
3.1	Restated Certificate of Incorporation, dated December 21, 2000 (incorporated by reference to Exhibit 3.1 to Registrant's Annual Report on Form 10-K for the fiscal year ended September 30, 2000).
3.2	Amended By-Laws, as amended through December 21, 2000 (incorporated by reference to Exhibit 3.2 to Registrant's Annual Report on Form 10-K for the fiscal year ended September 30, 2000).
4.1	Indenture, dated as of May 7, 2001, between Registrant and Wilmington Trust Company, as Trustee (incorporated by reference to Exhibit 4.1 to Registrant's Quarterly Report on Form 10-Q for the fiscal quarter ended March 31, 2001).
4.2	Note, dated as of May 7, 2001, in the amount of \$175,000,000 (incorporated by reference to Exhibit 4.2 to Registrant's Quarterly Report on Form 10-Q for the fiscal quarter ended March 31, 2001).
4.3	Indenture, dated as of February 24, 2004, between Registrant and Deutsche Bank Trust Company Americas, as Trustee (incorporated by reference to Exhibit 4.3 to Registrant's Annual Report on Form 10-K for the fiscal year ended September 30, 2004).
4.4	Note dated as of February 24, 2004, in the amount of \$80,276,000 (incorporated by reference to Exhibit 4.4 to Registrant's Annual Report on Form 10-K for the fiscal year ended September 30, 2004).
4.5	Note, dated as of November 16, 2005, in the amount of 16,580,460.*
4.6	Indenture, dated as of November 16, 2005, between Registrant and Deutsche Bank Trust Company Americas, as Trustee.*
10.1	Specimen certificate for shares of common stock (incorporated by reference to Exhibit 4.1 to Amendment No. 3 to the Registration Statement on Form S-1 (File No. 333-18565) filed with the Commission on February 24, 1997).
10.2	Transaction Agreement dated January 20, 1999 between General Electric Company and Registrant (incorporated by reference to Exhibit 10.1 to Registrant's Amended Quarterly Report on Form 10-Q/A filed on May 17, 1999). Confidential treatment has been requested by EMCORE for portions of this document. Such portions are indicated by "[*]".
10.3†	1995 Incentive and Non-Statutory Stock Option Plan (incorporated by reference to Exhibit 10.1 to the Amendment No. 1 to the Registration Statement on Form S-1 filed on February 6, 1997).
10.4†	1996 Amendment to Option Plan (incorporated by reference to Exhibit 10.2 to Amendment No. 1 to the Registration Statement on Form S-1 filed on February 6, 1997).
10.5†	MicroOptical Devices 1996 Stock Option Plan (incorporated by reference to Exhibit 99.1 to the Registration Statement on Form S-8 filed on February 6, 1998).

Exhibit No.	<u>Description</u>
10.6†	2000 Stock Option Plan, as amended and restated, effective February 20, 2004 (incorporated by reference to Exhibit 4.1 to the Registration Statement on Form S-8 filed on August 10, 2004).
10.7†	2000 Employee Stock Purchase Plan (incorporated by reference to Exhibit 4.3 to the Registration Statement on Form S-8 filed on May 18, 2000).
10.8†	Directors' Stock Award Plan (incorporated herein by reference to Exhibit 99.1 to Registrant's Original Registration Statement of Form S-8 filed on November 5, 1997), as amended by the Registration Statement on Form S-8 filed on August 10, 2004.
10.9†	Amended and Restated Note, dated as of May 23, 2002 between Registrant and Reuben F. Richards, Jr. (incorporated by reference to Exhibit 10.1 to Registrant's Quarterly Report on Form 10-Q for the fiscal quarter ended June 30, 2002).
10.10†	Amended and Restated Stock Pledge Agreement, dated as of May 23, 2002 between Registrant and Reuben F. Richards, Jr. (incorporated by reference to Exhibit 10.2 to Registrant's Quarterly Report on Form 10-Q for the fiscal quarter ended June 30, 2002).
10.11†	Fiscal 2006 Executive Bonus Plan (incorporated by reference to Registrant's Current Report on Form 8-K filed on October 25, 2005).
10.12†	Terms of Executive Severance Policy (incorporated by reference to Exhibit 10.1 to Registrant's Quarterly Report on Form 10-Q for the fiscal quarter ended December 31, 2004).
10.13†	Outside Directors' Cash Compensation Plan, dated as of October 20, 2005 (incorporated by reference to Exhibit 10.1 to Registrant's Current Report on Form 8-K filed on October 25, 2005).
10.14	Non-Recourse Receivables Purchase Agreement, dated as of September 23, 2005, between Registrant and Silicon Valley Bank.*
10.15	Exchange Agreement, dated as of November 10, 2005, by and between Alexandra Global Master Fund Ltd. and Registrant.*
14.1	Code of Ethics for Financial Professionals (incorporated by reference to Exhibit 14.1 to Registrant's Annual Report on Form 10-K for the fiscal year ended September 30, 2003).
21.1	Subsidiaries of the Registrant.*
23.1	Consent of Deloitte & Touche LLP.*
31.1	Certificate of Chief Executive Officer Pursuant to Section 302 of the Sarbanes-Oxley Act of 2002, dated December 14, 2005.*
31.2	Certificate of Chief Financial Officer Pursuant to Section 302 of the Sarbanes-Oxley Act of 2002, dated December 14, 2005.*
32.1	Certificate of Chief Executive Officer Pursuant to Section 906 of the Sarbanes-Oxley Act of 2002, dated December 14, 2005.*
32.2	Certificate of Chief Financial Officer Pursuant to Section 906 of the Sarbanes-Oxley Act of 2002, dated December 14, 2005.*

<sup>\*</sup> Filed herewith
† Management contract or compensatory plan

## Exhibit 21.1

## SUBSIDIARIES OF THE REGISTRANT\*

Corona Optical Systems, Inc., a Delaware corporation

EMCORE IRB Company, Inc., a New Mexico corporation

EMCORE Optoelectronics Acquisition Corporation, a Delaware corporation

<sup>\*</sup> *As of December 14, 2005* 

## CONSENT OF INDEPENDENT REGISTERED PUBLIC ACCOUNTING FIRM

We consent to the incorporation by reference in Registration Statement Nos. 333-27507, 333-37306, 333-36445, 333-39547, 333-60816, 333-45827, 333-118074, and 333-118076 of EMCORE Corporation on Form S-8, Registration Statement No. 333-111585 of EMCORE Corporation on Form S-4, and Registration Statement Nos. 333-94911, 333-87753, 333-65526, 333-71791, and 333-42514 of EMCORE Corporation on Form S-3 of our reports, dated December 14, 2005, relating to the consolidated financial statements of EMCORE Corporation and management's report on the effectiveness of internal control over financial reporting appearing in this Annual Report on Form 10-K of EMCORE Corporation for the year ended September 30, 2005.

DELOITTE & TOUCHE LLP

Parsippany, New Jersey December 14, 2005

# EMCORE CORPORATION CERTIFICATION PURSUANT TO SECTION 302 OF THE SARBANES-OXLEY ACT OF 2002

I, Reuben F. Richards, Jr., President & CEO (Principal Executive Officer), certify that:

- 1. I have reviewed this Annual Report on Form 10-K of EMCORE Corporation ("Report");
- 2. Based on my knowledge, this Report does not contain any untrue statement of a material fact or omit to state a material fact necessary to make the statements made, in light of the circumstances under which such statements were made, not misleading with respect to the period covered by this Report;
- 3. Based on my knowledge, the financial statements, and other financial information included in this Report, fairly present in all material respects the financial condition, results of operations and cash flows of the registrant as of, and for, the periods presented in this Report;
- 4. The registrant's other certifying officers and I are responsible for establishing and maintaining disclosure controls and procedures (as defined in Exchange Act Rules 13a-15(e) and 15d-15(e)) and internal control over financial reporting (as defined in Exchange Act Rules 13a-15(f) and 15d-15(f)) for the registrant and have:
  - a) Designed such disclosure controls and procedures, or caused such disclosure controls and procedures to be designed under our supervision, to ensure that material information relating to the registrant, including its consolidated subsidiaries, is made known to us by others within those entities, particularly during the period in which this Report is being prepared;
  - b) Designed such internal control over financial reporting, or caused such internal control over financial reporting to be designed under our supervision, to provide reasonable assurance regarding the reliability of financial reporting and the preparation of financial statements for external purposes in accordance with generally accepted accounting principles;
  - c) Evaluated the effectiveness of the registrant's disclosure controls and procedures and presented in this Report our conclusions about the effectiveness of the disclosure controls and procedures, as of the end of the period covered by this Report based on such evaluation; and
  - d) Disclosed in this Report any change in the registrant's internal control over financial reporting that occurred during the registrant's most recent fiscal quarter (the registrant's fourth fiscal quarter in the case of an annual report) that has materially affected, or is reasonably likely to materially affect, the registrant's internal control over financial reporting; and
- 5. The registrant's other certifying officer(s) and I have disclosed, based on our most recent evaluation of internal control over financial reporting, to the registrant's auditors and the audit committee of the registrant's board of directors (or persons performing the equivalent functions):
  - a) All significant deficiencies and material weaknesses in the design or operation of internal control over financial reporting which are reasonably likely to adversely affect the registrant's ability to record, process, summarize and report financial information; and
  - b) Any fraud, whether or not material, that involves management or other employees who have a significant role in the registrant's internal control over financial reporting.

Date: December 14, 2005 By: /s/ Reuben F. Richards, Jr.

Reuben F. Richards, Jr. President and CEO (Principal Executive Officer)

# EMCORE CORPORATION CERTIFICATION PURSUANT TO SECTION 302 OF THE SARBANES-OXLEY ACT OF 2002

- I, Thomas G. Werthan, Executive Vice President and Chief Financial Officer (Principal Financial and Accounting Officer), certify that:
- 1. I have reviewed this Annual Report on Form 10-K of EMCORE Corporation ("Report");
- 2. Based on my knowledge, this Report does not contain any untrue statement of a material fact or omit to state a material fact necessary to make the statements made, in light of the circumstances under which such statements were made, not misleading with respect to the period covered by this Report;
- 3. Based on my knowledge, the financial statements, and other financial information included in this Report, fairly present in all material respects the financial condition, results of operations and cash flows of the registrant as of, and for, the periods presented in this Report;
- 4. The registrant's other certifying officers and I are responsible for establishing and maintaining disclosure controls and procedures (as defined in Exchange Act Rules 13a-15(e) and 15d-15(e)) and internal control over financial reporting (as defined in Exchange Act Rules 13a-15(f) and 15d-15(f)) for the registrant and have:
  - a) Designed such disclosure controls and procedures, or caused such disclosure controls and procedures to be designed under our supervision, to ensure that material information relating to the registrant, including its consolidated subsidiaries, is made known to us by others within those entities, particularly during the period in which this Report is being prepared;
  - b) Designed such internal control over financial reporting, or caused such internal control over financial reporting to be designed under our supervision, to provide reasonable assurance regarding the reliability of financial reporting and the preparation of financial statements for external purposes in accordance with generally accepted accounting principles;
  - c) Evaluated the effectiveness of the registrant's disclosure controls and procedures and presented in this Report our conclusions about the effectiveness of the disclosure controls and procedures, as of the end of the period covered by this Report based on such evaluation; and
  - d) Disclosed in this Report any change in the registrant's internal control over financial reporting that occurred during the registrant's most recent fiscal quarter (the registrant's fourth fiscal quarter in the case of an annual report) that has materially affected, or is reasonably likely to materially affect, the registrant's internal control over financial reporting; and
- 5. The registrant's other certifying officer(s) and I have disclosed, based on our most recent evaluation of internal control over financial reporting, to the registrant's auditors and the audit committee of the registrant's board of directors (or persons performing the equivalent functions):
  - a) All significant deficiencies and material weaknesses in the design or operation of internal control over financial reporting which are reasonably likely to adversely affect the registrant's ability to record, process, summarize and report financial information; and
  - b) Any fraud, whether or not material, that involves management or other employees who have a significant role in the registrant's internal control over financial reporting.

Date: December 14, 2005 By: /s/ Thomas G. Werthan

Thomas G. Werthan Executive Vice President & Chief Financial Officer (Principal Financial and Accounting Officer)

## STATEMENT REQUIRED BY 18 U.S.C. § 1350, AS ADOPTED PURSUANT TO §906 OF THE SARBANES-OXLEY ACT OF 2002

In connection with the Annual Report on Form 10-K of EMCORE Corporation (the "Company") for the fiscal year ended September 30, 2005, as filed with the Securities and Exchange Commission on the date hereof (the "Report"), I, Reuben F. Richards, Jr., President and Chief Executive Officer (Principal Executive Officer) of the Company, certify, pursuant to 18 U.S.C. § 1350, as adopted pursuant to § 906 of the Sarbanes-Oxley Act of 2002, that:

- 1) The Report fully complies with the requirements of Section 13(a) or 15(d) of the Securities Exchange Act of 1934; and
- 2) The information contained in the Report fairly presents, in all material respects, the financial condition and results of operations of the Company.

Date: December 14, 2005 By:/s/ Reuben F. Richards, Jr.

Reuben F. Richards, Jr. President & CEO (Principal Executive Officer)

A signed original of this written statement required by Section 906 has been provided to EMCORE Corporation and will be retained by EMCORE Corporation and furnished to the Securities and Exchange Commission or its staff upon request. This certification has not been, and shall not be deemed to be, filed with the Securities and Exchange Commission.

## STATEMENT REQUIRED BY 18 U.S.C. §1350, AS ADOPTED PURSUANT TO §906 OF THE SARBANES-OXLEY ACT OF 2002

In connection with the Annual Report on Form 10-K of EMCORE Corporation (the "Company") for the fiscal year ended September 30, 2005, as filed with the Securities and Exchange Commission on the date hereof (the "Report"), I, Thomas G. Werthan, Executive Vice President & Chief Financial Officer (Principal Financial and Accounting Officer) of the Company, certify, pursuant to 18 U.S.C. § 1350, as adopted pursuant to § 906 of the Sarbanes-Oxley Act of 2002, that:

- 1) The Report fully complies with the requirements of Section 13(a) or 15(d) of the Securities Exchange Act of 1934; and
- 2) The information contained in the Report fairly presents, in all material respects, the financial condition and results of operations of the Company.

Date: December 14, 2005 By: /s/ Thomas G. Werthan

Thomas G. Werthan Executive Vice President & Chief Financial Officer (Principal Financial and Accounting Officer)

A signed original of this written statement required by Section 906 has been provided to EMCORE Corporation and will be retained by EMCORE Corporation and furnished to the Securities and Exchange Commission or its staff upon request. This certification has not been, and shall not be deemed to be, filed with the Securities and Exchange Commission.



## EMCORE CORPORATION 145 Belmont Drive Somerset, New Jersey 08873

## NOTICE OF ANNUAL MEETING OF SHAREHOLDERS TO BE HELD ON MONDAY, FEBRUARY 13, 2006

To our Shareholders:

The 2006 Annual Meeting of Shareholders (the "Annual Meeting") of EMCORE Corporation (the "Company") will be held at 10:00 A.M. local time on Monday, February 13, 2006, at the Resort at Longboat Key Club, 301 Gulf of Mexico Drive, Longboat Key, FL, 34228, for the following purposes:

- (1) To elect two (2) members to the Company's Board of Directors;
- (2) To ratify the selection of Deloitte & Touche LLP as the Company's independent registered public accounting firm for the fiscal year ending September 30, 2006;
- (3) To approve an increase in the number of shares reserved for issuance under the Company's 2000 Stock Option Plan;
- (4) To approve an increase in the number of shares reserved for issuance under the Company's 2000 Employee Stock Purchase Plan; and
- (5) To transact such other business as may properly come before the Annual Meeting and any adjournments or postponements thereof.

The Board of Directors has fixed the close of business on December 23, 2005 as the record date for determining those shareholders entitled to notice of, and to vote at, the Annual Meeting and any adjournments or postponements thereof. Whether or not you expect to be present, please sign, date, and return the enclosed proxy card in the enclosed preaddressed envelope as promptly as possible. No postage is required if mailed in the United States.

By Order of the Board of Directors,

HOWARD W. BRODIE

**SECRETARY** 

January 9, 2006 Somerset, New Jersey

THIS IS AN IMPORTANT MEETING AND ALL SHAREHOLDERS ARE INVITED TO ATTEND THE MEETING IN PERSON. ALL SHAREHOLDERS ARE RESPECTFULLY URGED TO EXECUTE AND RETURN THE ENCLOSED PROXY CARD AS PROMPTLY AS POSSIBLE. SHAREHOLDERS WHO EXECUTE A PROXY CARD MAY NEVERTHELESS ATTEND THE MEETING, REVOKE THEIR PROXY, AND VOTE THEIR SHARES IN PERSON.

## EMCORE CORPORATION PROXY STATEMENT

## TABLE OF CONTENTS

		Page
	ual Shareholders Meeting Information	
	nformation Concerning Proxy	1
	urposes of the Meeting	1
O	Outstanding Voting Securities and Voting Rights	2
Proposal 1	I: Election of Directors	2
D	virectors and Executive Officers	4
C	ompensation of Directors	5
N	Tominating Committee	6
	imitation of Officers' and Directors' Liability and Indemnification Matters	6
	ecommendation of the Board of Directors	6
Ownershi	p of Securities	
	ecurity Ownership of Certain Beneficial Owners and Management	7
E	quity Compensation Plan Information	8
	ection 16(a) Beneficial Ownership Reporting Compliance	8
Executive	Compensation & Related Information	
C	Compensation Committee Interlocks and Insider Participation	8
	eport of the Compensation Committee	9
F	iscal 2006 Executive Bonus Plan	11
	xecutive Compensation	12
	Options Grants in Fiscal 2005	13
	ggregated Option Exercises in Fiscal 2005 and Year-End Option Values	13
	Pertain Relationships and Related Transactions	14
Stock Per	formance Graph	15
Proposal 1		16
	iscal 2005 & 2004 Fees and Services	16
	eport of the Audit Committee	16
R	ecommendation of the Board of Directors	17
Proposal 1		18
R	ecommendation of the Board of Directors	23
Proposal 1		24
R	ecommendation of the Board of Directors	28
General N	Natters .	29

## EMCORE CORPORATION 145 Belmont Drive Somerset, New Jersey 08873

## PROXY STATEMENT ANNUAL MEETING OF SHAREHOLDERS MONDAY, FEBRUARY 13, 2006

This Proxy Statement is being furnished to shareholders of record of EMCORE Corporation ("EMCORE", "Company", "we", or "us") as of January 9, 2006, in connection with the solicitation on behalf of the Board of Directors of EMCORE of proxies for use at the Annual Meeting of Shareholders to be held at 10:00 A.M. local time, on Monday, February 13, 2006, at the Resort at Longboat Key Club, 301 Gulf of Mexico Drive, Longboat Key, FL, 34228, or at any adjournments thereof, for the purposes set forth in the accompanying Notice of Annual Meeting of Shareholders. The approximate date that this Proxy Statement and the enclosed proxy are first being sent to shareholders is January 9, 2006. Shareholders should review the information provided herein in conjunction with the Company's 2005 Annual Report to Shareholders, which accompanies this Proxy Statement. The Company's principal executive office is located at 145 Belmont Drive, Somerset, New Jersey 08873. The Company's main telephone number is (732) 271-9090. The Company's principal executive officers may be reached at the foregoing business address and telephone number.

## **INFORMATION CONCERNING PROXY**

The enclosed proxy is solicited on behalf of the Company's Board of Directors. The giving of a proxy does not preclude the right to vote in person should any shareholder giving the proxy so desire. Shareholders have an unconditional right to revoke their proxy at any time prior to the exercise thereof, either in person at the Annual Meeting or by filing with the Company's Secretary at the Company's headquarters a written revocation or duly executed proxy bearing a later date; however, no such revocation will be effective until written notice of the revocation is received by the Company at or prior to the Annual Meeting.

The cost of preparing, assembling, and mailing this Proxy Statement, the Notice of Annual Meeting of Shareholders, and the enclosed proxy is borne by the Company. In addition to the use of mail, employees of the Company may solicit proxies personally and by telephone. The Company's employees will receive no compensation for soliciting proxies other than their regular salaries. The Company may request banks, brokers and other custodians, nominees, and fiduciaries to forward copies of the proxy material to their principals and to request authority for the execution of proxies. The Company may reimburse such persons for their expenses in so doing.

## **PURPOSES OF THE MEETING**

At the Annual Meeting, the Company's shareholders will consider and vote upon the following matters:

- (1) To elect two (2) members to the Company's Board of Directors;
- (2) To ratify the selection of Deloitte & Touche LLP as the Company's independent registered public accounting firm for the fiscal year ending September 30, 2006;
- (3) To approve an increase in the number of shares reserved for issuance under the Company's 2000 Stock Option Plan;
- (4) To approve an increase in the number of shares reserved for issuance under the Company's 2000 Employee Stock Purchase Plan; and
- (5) To transact such other business as may properly come before the Annual Meeting and any adjournments or postponements thereof.

Unless contrary instructions are indicated on the enclosed proxy, all shares represented by valid proxies received pursuant to this solicitation (and that have not been revoked in accordance with the procedures set forth above) will be voted: (1) FOR the election of the nominees for directors named below; (2) FOR ratification of the Company's independent registered public accounting firm named above; (3) FOR the increase in the number of shares reserved for issuance under EMCORE's 2000 Stock Option Plan, as amended; (4) FOR the increase in the number of shares reserved for issuance under EMCORE's 2000 Employee Stock Purchase Plan; and (5) by the proxies in their discretion upon any other proposals as may properly come before the Annual Meeting. In the event a shareholder specifies a different choice by means of the enclosed proxy, such shareholder's shares will be voted in accordance with the specification so made.

## **OUTSTANDING VOTING SECURITIES AND VOTING RIGHTS**

As of the close of business on December 23, 2005 (the "Record Date"), the Company had 48,532,120 shares of no par value common stock ("Common Stock") outstanding. Each share of Common Stock is entitled to one vote on all matters presented at the Annual Meeting. The presence, either in person or by properly executed proxy, of the holders of the majority of the shares of Common Stock entitled to vote at the Annual Meeting is necessary to constitute a quorum at the Annual Meeting. Attendance at the Annual Meeting will be limited to shareholders as of the Record Date, their authorized representatives, and guests of the Company.

If the enclosed proxy is signed and returned, it may nevertheless be revoked at any time prior to the voting thereof at the pleasure of the shareholder signing it, either by a written notice of revocation received by the person or persons named therein or by voting the shares covered thereby in person or by another proxy dated subsequent to the date thereof.

Proxies in the accompanying form will be voted in accordance with the instructions indicated thereon, and, if no such instructions are indicated, will be voted in favor of the nominees for election as directors named below and for the other proposals herein.

The vote required for approval of each of the proposals before the shareholders at the Annual Meeting is specified in the description of such proposal below. For the purpose of determining whether a proposal has received the required vote, abstentions and broker non-votes will be included in the vote total, with the result that an abstention or broker non-vote, as the case may be will have the same effect as if no instructions were indicated.

## **PROPOSAL I: ELECTION OF DIRECTORS**

Pursuant to EMCORE's Restated Certificate of Incorporation, the Board of Directors of EMCORE is divided into three classes as set forth in the following table. The directors in each class hold office for staggered terms of three years. The Class C directors, Messrs. Werthan and Gillen, whose present terms expire in 2006, are being proposed for a new three-year term (expiring in 2009) at this Annual Meeting.

The shares represented by proxies returned executed will be voted, unless otherwise specified, in favor of the nominee for the Board of Directors named below. If, as a result of circumstances not known or unforeseen, any of such nominee shall be unavailable to serve as director, proxies will be voted for the election of such other person or persons as the Board of Directors may select. Each nominee for director will be elected by a plurality of votes cast at the Annual Meeting of Shareholders. Proxies will be voted FOR the election of the nominee unless instructions to "withhold" votes are set forth on the proxy card. Withholding votes will not influence voting results. Abstentions may not be specified as to the election of directors.

The following tables set forth certain information regarding the members of and nominees for the Board of Directors:

Name and Other Information	Age	Class and Year in Which Term Will Expire	Principal Occupation	Served as Director Since
			THE 2006 ANNUAL MEETING	
Thomas G. Werthan	49	Class C 2006	Executive V.P. and Chief Financial Officer, EMCORE Corporation	1992
John Gillen (1)(2)(3)(4)	64	Class C 2006	Partner, Gillen and Johnson, P.A., Certified Public Accountants	2003
	DIRE	CTORS WHOSE	TERMS CONTINUE	
Charles Scott (1)(2)(3)(4)	56	Class B 2007	Chairman of William Hill plc	1998
Richard A. Stall	49	Class B 2007	Executive V.P. and Chief Technology Officer, EMCORE Corporation	1996
Robert Louis-Dreyfus (4)	59	Class B 2007	Chairman of IVS; Chairman of Infront Sports and Media AG	1997
Thomas J. Russell (2)(4)	74	Class A 2008	Chairman of the Board, EMCORE Corporation	1995
Reuben F. Richards, Jr.	50	Class A 2008	President and Chief Executive Officer, EMCORE Corporation	1995
Robert Bogomolny (1)(3)(4)	67	Class A 2008	President, University of Baltimore	2002

<sup>(1)</sup> Member of Audit Committee.

<sup>(2)</sup> Member of Nominating Committee.

<sup>(3)</sup> Member of Compensation Committee.

<sup>(4)</sup> Determined by the Board of Directors to be an independent director.

## DIRECTORS AND EXECUTIVE OFFICERS

Set forth below is certain information with respect to each of the nominees for the office of director and other directors and executive officers of EMCORE.

THOMAS J. RUSSELL, PH.D. has been a director of the Company since May 1995 and was elected Chairman of the Board on December 6, 1996. Dr. Russell founded Bio/Dynamics, Inc. in 1961 and managed the company until its acquisition by IMS International in 1973, following which he served as President of that company's Life Sciences Division. From 1984 until 1988, he served as Director, then as Chairman of IMS International until its acquisition by Dun & Bradstreet in 1988. From 1988 to 1992, he served as Chairman of Applied Biosciences, Inc., and was a Director until 1996. In 1990, Dr. Russell was appointed as a Director of Saatchi & Saatchi plc (now Cordiant plc), and served on that board until 1997. He served as a Director of adidas-Salomon AG from 1994 to 2001. He also served on the board of LD COM Networks until 2004. He holds a Ph.D. in physiology and biochemistry from Rutgers University.

REUBEN F. RICHARDS, JR. joined the Company in October 1995 as its President and Chief Operating Officer, and became Chief Executive Officer in December 1996. Mr. Richards has been a director of the Company since May 1995. From September 1994 to December 1996, Mr. Richards was a Senior Managing Director of Jesup & Lamont Capital Markets Inc. ("Jesup & Lamont" (an affiliate of a registered broker-dealer)). From December 1994 to December 1996, he was a member and President of Jesup & Lamont Merchant Partners, L.L.C. From 1992 through 1994, Mr. Richards was a principal with Hauser, Richards & Co., a firm engaged in corporate restructuring and management turnarounds. From 1986 until 1992, Mr. Richards was a Director at Prudential-Bache Capital Funding in its Investment Banking Division. Mr. Richards also serves on the board of the Company's GELcore LLC joint venture.

THOMAS G. WERTHAN joined the Company in 1992 as its Chief Financial Officer and a director. Mr. Werthan has over 22 years experience in assisting high technology, venture capital financed growth companies. Prior to joining the Company in 1992, he was associated with The Russell Group, a venture capital partnership, as Chief Financial Officer for several portfolio companies. The Russell Group was affiliated with Thomas J. Russell, Chairman of the Board of Directors of the Company. From 1985 to 1989, Mr. Werthan served as Chief Operating Officer and Chief Financial Officer for Audio Visual Labs, Inc., a manufacturer of multimedia and computer graphics equipment.

RICHARD A. STALL, PH.D. became a director of the Company in December 1996. Dr. Stall helped found the Company in 1984 and has been the Chief Technology Officer (previously titled Vice President - Technology) at the Company since October 1984, except for a sabbatical year in 1993 during which Dr. Stall acted as a consultant to the Company and his position was left unfilled. Prior to 1984, Dr. Stall was a member of the technical staff of AT&T Bell Laboratories and was responsible for the development of MBE technologies. He has co-authored more than 75 papers and holds seven patents on MBE and MOCVD technology and the characterization of compound semiconductor materials.

ROBERT LOUIS-DREYFUS has been a director of the Company since March 1997. Mr. Louis-Dreyfus was the Chairman of Louis Dreyfus Communications (now Neuf Cegetel) from May 2000 through October 2004. From 1993 through 2001, he was Chairman of the Board of Directors and Chief Executive Officer of adidas-Salomon AG. From 1989 until 1993, Mr. Louis-Dreyfus was the Chief Executive Officer of Saatchi & Saatchi plc (now Cordiant plc). Since 1992, he has been an investor and a director of several other companies, and is currently serving as an advisory board member of The Parthenon Group since October 1998, Chairman of the Board of IVS since 2002, and Chairman of the Board of Infront Sports and Media AG since 2002. From 1982 until 1988, he served as Chief Operating Officer (1982 to 1983), and then as Chief Executive Officer (from 1984 to 1988), of IMS International until its acquisition by Dun & Bradstreet in 1988.

ROBERT BOGOMOLNY has served as a director of the Company since April 2002. Since August 2002, Mr. Bogomolny has served as President of the University of Baltimore. Prior to that, he served as Corporate Senior Vice President and General Counsel of G.D. Searle & Company, a pharmaceuticals manufacturer, from 1987 to 2001. At G.D. Searle, Mr. Bogomolny was responsible at various times for its legal, regulatory, quality control, and public affairs activities. He also led its government affairs department in Washington, D.C., and served on the Searle Executive Management Committee.

CHARLES SCOTT has served as a director of the Company since February 1998. Since January 1, 2004, he has served as Chairman of the Board of Directors of William Hill plc, a leading provider of bookmaking services in the United Kingdom. Prior to that, Mr. Scott served as Chairman of a number of companies, including Cordiant Communications Group plc, Saatchi & Saatchi Company plc, and Robert Walters plc.

JOHN GILLEN has served as a director of the Company since March 2003. Mr. Gillen has been a partner in the firm of Gillen and Johnson, P.A., Certified Public Accountants since 1974. Prior to that time, Mr. Gillen was employed by the Internal Revenue Service and Peat Marwick Mitchell & Company, Certified Public Accountants.

## Non-Director Executive Officers

HOWARD W. BRODIE, ESQ., 38, joined the Company in August 1999 and serves as Executive Vice President, Chief Legal Officer, and Secretary of the Company. From 1995 to 1999, Mr. Brodie was with the law firm of White & Case LLP, where he practiced securities law and mergers and acquisitions. From 1994 to 1995, Mr. Brodie served as a judicial law clerk to Chief Judge Gilbert S. Merritt on the Sixth Circuit Court of Appeals. Mr. Brodie received his J.D. degree from Yale Law School in 1994.

SCOTT T. MASSIE, 44, joined the Company in September 2002 and serves as Executive Vice President and Chief Operating Officer. From 1997 to 2000, Mr. Massie was Chief Operating Officer of IQE plc, a merchant epi wafer supplier, and its predecessor, QED. In 2000, Mr. Massie became President of IQE, Inc., the U.S. subsidiary of IQE plc, and he held this position until 2002. Mr. Massie holds a B.S. in mathematics, a B.S. in physics, and an M.S. in physics, all from Virginia Tech University. He also is a Commonwealth Fellow of the Commonwealth of Virginia, and a Director of the Greater Albuquerque Chamber of Commerce.

## **COMPENSATION OF DIRECTORS**

The Board of Directors held five regularly scheduled and special telephonic meetings during fiscal 2005, and took other certain actions by unanimous written consent. During fiscal 2005, all directors of the Company, except for Mr. Louis-Dreyfus, attended at least 75% of the aggregate meetings of the Board and committees on which they served, during their tenure on the Board.

Pursuant to its Directors' Stock Award Plan, the Company pays non-employee directors a fee in the amount of \$3,000 per Board meeting attended and \$500 per committee meeting attended (\$600 for the chairman of a committee), as well as reimburses a non-employee director's reasonable out-of-pocket expenses incurred in connection with such Board or committee meeting. From time to time, Board members are invited to attend meetings of Board committees of which they are not members; in such cases, such Board members receive a committee meeting fee of \$500. Payment of fees under the Directors' Stock Award Plan is made in common stock of the Company at the closing price on the NASDAQ National Market for the day prior to the meeting.

In addition, on October 20, 2005, the Board of Directors instituted an Outside Directors Cash Compensation Plan providing for the payment of cash compensation to outside directors for their participation at Board meetings. Director compensation is established by the Board and periodically reviewed. The objectives of the Outside Directors Cash Compensation Plan are to provide the Company with an advantage in attracting and retaining outside directors. Each non-employee director receives a meeting fee for each meeting that he or she attends (including telephonic meetings, but excluding execution of unanimous written consents) of the Board. In addition, each non-employee director receives a committee meeting fee for each meeting that he or she attends (including telephonic meetings, but excluding execution of unanimous written consents) of a Board committee. Until changed by resolution of the Board, the meeting fee is \$5,000 and the committee meeting fee is \$3,000; provided that the meeting fee for special telephonic meetings (i.e., Board meetings that are not regularly scheduled and in which non-employee directors typically participate telephonically) is \$1,000 and the committee meeting fee for such special telephonic meetings is \$600. Any non-employee director who is the chairman of a committee receives an additional \$1,000 for each meeting of the committee that he or she chairs, and an additional \$200 for each special telephonic meeting of such committee. Directors may defer cash compensation otherwise payable under the Outside Directors Cash Compensation Plan.

No director who is an employee of the Company receives compensation for services rendered as a director under either the Outside Directors Cash Compensation Plan or the Directors' Stock Award Plan.

## **NOMINATING COMMITTEE**

The Company's Nominating Committee currently consists of Messrs. Russell, Scott, and Gillen, each of whom is an independent director, as that term is defined by the NASDAQ listing standards. The Nominating Committee recommends new members to the Company's Board of Directors. The Nominating Committee meets once annually. A copy of the Charter of the Nominating Committee is posted on the Company's website, www.emcore.com.

When considering a potential director candidate, the Nominating Committee looks for demonstrated character, judgment, relevant business, functional and industry experience, and a high degree of acumen. There are no differences in the manner in which the Nominating Committee evaluates nominees for director based on whether the nominee is recommended by a shareholder. The Company does not pay any third party to identify or assist in identifying or evaluating potential nominees.

The Nominating Committee will consider suggestions from shareholder regarding possible director candidates for election in 2007. Such suggestions, together with appropriate biographical information, should be submitted to the Company's Secretary. See the section titled "Shareholder Proposals" below under "General Matters" for details regarding the procedures and timing for the submission of such suggestions. Each director nominated in this Proxy was recommended for election by the Board of Directors. The Board of Directors did not receive any notice of a Board of Directors nominee recommendation in connection with this Proxy Statement from any shareholder.

## LIMITATION OF OFFICERS' AND DIRECTORS' LIABILITY AND INDEMNIFICATION MATTERS

The Company's Restated Certificate of Incorporation and By-Laws include provisions (i) to reduce the personal liability of the Company's directors for monetary damage resulting from breaches of their fiduciary duty, and (ii) to permit the Company to indemnify its directors and officers to the fullest extent permitted by New Jersey law. The Company has obtained directors' and officers' liability insurance that insures such persons against the costs of defense, settlement, or payment of a judgment under certain circumstances. There is no pending litigation or proceeding involving any director, officer, employee, or agent of the Company as to which indemnification is being sought. The Company is not aware of any pending or threatened litigation that might result in claims for indemnification by any director or executive officer.

## RECOMMENDATION OF THE BOARD OF DIRECTORS

THE BOARD OF DIRECTORS UNANIMOUSLY RECOMMENDS THAT SHAREHOLDERS VOTE "FOR" THE ELECTION OF EACH OF NOMINEES LISTED ABOVE UNDER PROPOSAL I.

## SECURITY OWNERSHIP OF CERTAIN BENEFICIAL OWNERS AND MANAGEMENT

The following table sets forth as of December 23, 2005 certain information regarding the beneficial ownership of voting Common Stock by (i) each person or "group" (as that term is defined in Section 13(d)(3) of the Securities Exchange Act of 1934, as amended (the "Exchange Act")) known by the Company to be the beneficial owner of more than 5% of the voting Common Stock, (ii) each named executive officer of the Company, (iii) each director and nominee, and (iv) all directors and executive officers as a group (10 persons). Except as otherwise indicated, the Company believes, based on information furnished by such persons, that each person listed below has the sole voting and investment power over the shares of Common Stock shown as beneficially owned, subject to common property laws, where applicable. Shares beneficially owned include shares and underlying warrants and options exercisable within sixty (60) days of December 23, 2005. Unless otherwise indicated, the address of each of the beneficial owners is c/o the Company, 145 Belmont Drive, Somerset, NJ 08873.

Name	Shares Beneficially Owned	Percent of Common Stock
Thomas J. Russell (1)	5,017,368	10.3%
Reuben F. Richards, Jr. (2)	1,243,540	2.5%
Thomas G. Werthan (3)	342,968	*
Richard A. Stall <sup>(4)</sup>	425,000	*
Robert Louis-Dreyfus (5)	3,302,416	6.8%
Robert Bogomolny	81,462	*
John Gillen	23,250	*
Charles Scott <sup>(6)</sup>	36,062	*
Howard W. Brodie, Esq. (7)	138,756	*
Scott T. Massie (8)	65,805	*
All directors and executive officers as a group (10 persons) (9)	10,676,627	21.5%
State of Wisconsin Investment Board (10)	4,842,867	10.0%
Pioneer Global Asset Management S.p.A. (11)	2,494,045	5.1%
Wellington Management Company, LLP (12)	2,434,061	5.0%

<sup>\*</sup> Less than 1.0%

<sup>(1)</sup> Includes 2,280,035 shares are held by The AER Trust.

<sup>(2)</sup> Includes options to purchase 331,250 shares.

<sup>(3)</sup> Includes options to purchase 267,546 shares.

<sup>(4)</sup> Includes options to purchase 316,720 shares.

<sup>(5)</sup> All 3,302,416 shares held by Gallium Enterprises Inc.

<sup>(6)</sup> Includes 24,062 shares owned by Kircal, Ltd.

<sup>(7)</sup> Includes options to purchase 135,000 shares.

<sup>(8)</sup> Includes options to purchase 60,000 shares

<sup>(9)</sup> Includes options to purchase 1,110,516 shares.

<sup>(10)</sup> The address of State of Wisconsin Investment Board is 121 East Wilson Street, 2<sup>nd</sup> Floor, Madison, WI, 53703.

<sup>(11)</sup> The address of Pioneer Global Asset Management S.p.A. is Galleria San Carlo 6, 20122 Milan, Italy.

<sup>(12)</sup> The address of Wellington Management Company, LLP is 75 State Street, 19<sup>th</sup> Floor, Boston, MA, 02109.

## **EQUITY COMPENSATION PLAN INFORMATION**

The following table sets forth, as of September 30, 2005, the number of securities outstanding under each of EMCORE's stock option plans, the weighted average exercise price of such options, and the number of options available for grant under such plans:

Plan Category	Number of securities to be issued upon exercise of outstanding options, warrants and rights	Weighted avera g exercise price		Number of securities remaining available for future issuance under equity compensation plans (excluding securities reflected in column (a))
	(a)		(b)	(c)
Equity compensation plans approved by security holders Equity compensation plans	6,164,306	\$	4.16	449,972
not approved by security holders	1,920		0.23	
Total	6,166,226	\$	4.16	449,972

## **SECTION 16(a) BENEFICIAL OWNERSHIP REPORTING COMPLIANCE**

Based on the Company's review of copies of all disclosure reports filed by directors and executive officers of the Company pursuant to Section 16(a) of the Exchange Act, as amended, and written representations furnished to the Company, the Company believes that there was compliance with all filing requirements of Section 16(a) applicable to directors and executive officers of the Company during the fiscal year, with the exception of March 7, 2005 filings for Messrs. Gillen, Bogomolny, and Scott, and a September 20, 2005 filing for Mr. Richards, which were not timely reported. The Company has since corrected its process.

## COMPENSATION COMMITTEE INTERLOCKS AND INSIDER PARTICIPATION

The Company's Compensation Committee currently consists of Messrs. Gillen, Bogomolny, and Scott. The Compensation Committee reviews and recommends to the Board of Directors the compensation and benefits of all executive officers of the Company, reviews general policy matters relating to compensation and benefits of executive officers and employees of the Company, and administers the issuance of stock options and stock appreciation rights and awards of restricted stock to the Company's officers and key salaried employees. No member of the Compensation Committee is now or ever was an officer or an employee of the Company. No executive officer of the Company serves as a member of the Compensation Committee of the Board of Directors of any entity one or more of whose executive officers serves as a member of the Company's Board of Directors or Compensation Committee. The Compensation Committee meets at least once annually.

## REPORT OF THE COMPENSATION COMMITTEE

The following Report of the Compensation Committee does not constitute soliciting material, and should not be deemed filed or incorporated by reference into any other Company filing under the Securities Act of 1933 or the Securities Exchange Act of 1934, except to the extent the Company specifically incorporates this Report of the Compensation Committee by reference therein.

## The Committee's Responsibilities

The Compensation Committee of the Board of Directors is composed entirely of independent directors. The Compensation Committee is responsible for setting and administering policies which govern EMCORE's executive compensation programs. The purpose of this report is to summarize the compensation philosophy and policies that the Compensation Committee applied in making executive compensation decisions in 2005. The Compensation Committee met three times in fiscal 2005 (October 2004, November 2004, and May 2005). A summary of the compensation policies are attached hereto.

## Compensation Philosophy

The Compensation Committee has approved compensation programs intended to:

- Attract and retain talented executive officers and key employees by providing total compensation competitive with that of other executives employed by companies of similar size, complexity and lines of business;
- Motivate executives and key employees to achieve strong financial and operational performance;
- Emphasize performance-based compensation, which balances rewards for short-term and long-term results;
- Reward individual performance;
- Link the interests of executives with shareholders by providing a significant portion of total pay in the form of stock-based incentives and requiring target levels of stock ownership; and
- Encourage long-term commitment to EMCORE.

## Compensation Methodology

Each year the Compensation Committee reviews data from market surveys, proxy statements, and independent consultants to assess EMCORE's competitive position with respect to the following three components of executive compensation:

- Base salary;
- Annual incentives; and
- Long-term incentives.

The Compensation Committee also considers individual performance, level of responsibility, and skills and experience in making compensation decisions for each executive.

## Components of Compensation

Base salaries for executives are determined based upon job responsibilities, level of experience, individual performance, comparisons to the salaries of executives in similar positions obtained from market surveys, and competitive data obtained from consultants and staff research. The goal for the base pay component is to compensate executives at a level which approximates the median salaries of individuals in comparable positions and markets. The Compensation Committee approves all salary increases for executive officers, as such are recommended to the Committee by the Company's Chief Executive Officer.

Base pay increases were approved, effective October 1, 2004, for Messrs. Stall, Werthan, Brodie, and Massie as follows:

<u>Name</u>	Existing Base	New Base
Stall	\$ 235,000	\$ 240,000
Werthan	\$ 225,000	\$ 236,000
Brodie	\$ 210,000	\$ 215,000
Massie	\$ 215,000	\$ 250,000

*Annual Incentives*. Annual cash incentives are provided to executives to promote the achievement of performance objectives of EMCORE. In May 2005, the Compensation Committee awarded the following cash compensation, based in part upon recommendations from the CEO:

<u>Name</u>	Cash Bonus
Stall	\$ 75,000
Werthan	\$ 75,000
Brodie	\$ 75,000
Massie	\$ 93,750

Long-Term Incentives. In May 2005, the Compensation Committee approved awards of stock options to the following executive officers: Stall, Werthan, Brodie, and Massie. All of the stock options were granted under the 2000 Stock Option Plan. The exercise price for each of these option grants is \$3.42 per share (the closing price of the Company's common stock on the Nasdaq National Market on May 18, 2005). Each option grant vests 25% per year with the first tranche vesting on May 18, 2006, resulting in the grant fully vesting after four years. The options expire ten (10) years from the date such option was granted.

<u>Name</u>	<u>Options</u>
Stall	45,000
Werthan	60,000
Brodie	45,000
Massie	67,500

## Compliance with Section 162(m) of the Internal Revenue Code

Under Section 162(m) of the Internal Revenue Code, EMCORE may not deduct annual compensation in excess of \$1 million paid to certain employees, generally its Chief Executive Officer and its four other most highly compensated executive officers, unless that compensation qualifies as performance-based compensation. While the Compensation Committee intends to structure performance-related awards in a way that will preserve the maximum deductibility of compensation awards, the Compensation Committee may from time to time approve awards that would vest upon the passage of time or other compensation, which would not result in qualification of those awards as performance-based compensation.

## Compensation of the Chief Executive Officer

The Compensation Committee reviews annually the compensation of the Chief Executive Officer and recommends any adjustments to the Board of Directors for approval. The Chief Executive Officer participates in the same programs and receives compensation based upon the same criteria as EMCORE's other executive officers. However, the Chief Executive Officer's compensation reflects the greater policy- and decision-making authority that the Chief Executive Officer holds, and the higher level of responsibility that he has with respect to the strategic direction of EMCORE and its financial and operating results.

The components of Mr. Richard's 2005 compensation were:

*Base Salary*. After considering EMCORE's overall performance and competitive practices, the Compensation Committee recommended, and the Board of Directors approved, a 5% increase in Mr. Richards' base salary, to \$385,000, effective October 1, 2004.

*Annual Incentives*. Annual incentive compensation for Mr. Richards is based upon achievement of targets set by the Board of Directors. Based on 2004 and the first half of fiscal 2005 performance, in May 2005 Mr. Richards received a payment of \$225,000.

Long-Term Incentives. In May 2005, Mr. Richards received a stock option award for 300,000 shares under the 2000 Stock Option Plan. The exercise price for each of these option grants is \$3.42 per share (the closing price of the Company's common stock on the Nasdaq National Market on May 18, 2005). Each option grant vests 25% per year with the first tranche vesting on May 18, 2006, resulting in the grant fully vesting after four years. The options expire ten (10) years from the date such option was granted.

The Compensation Committee conducts its annual review of Chief Executive Officer performance and compensation after the close of the fiscal year, to assure thorough consideration of year-end results.

This report has been provided by the Compensation Committee.

May 2005

## **COMPENSATION COMMITTEE**

John Gillen, Chairman Charlie Scott Robert Bogomolny

## FISCAL 2006 EXECUTIVE BONUS PLAN

On October 20, 2005, the Compensation Committee of the Board of Directors of EMCORE adopted the Fiscal 2006 Executive Bonus Plan. The purpose of the Fiscal 2006 Executive Bonus Plan is to establish and implement a consistent, market-driven, performance-based approach to compensation that is compatible with EMCORE's compensation policy and supports EMCORE's strategic business plan and goals.

Under the Fiscal 2006 Executive Bonus Plan, a bonus target for each executive is created based on corporate performance during fiscal 2006. Half of the target is related to the Company meeting revenue targets as set forth in EMCORE's fiscal 2006 budget (the "Fiscal 2006 Budget") and half of the target is related to the Company meeting EBIT targets set forth in the Fiscal 2006 Budget. For each individual executive, the bonus target is equal to 80% of the Chief Executive Officer's base salary, 60% of the Chief Operating Officer's base salary, and 50% of the other executive officers' respective base salaries. In the event that EMCORE's financial performance exceeds either the revenue or EBIT targets contained in the Fiscal 2006 Budget by 10% or more, each executive's target bonus may be increased up to an additional 20%. The Fiscal 2006 Executive Bonus Plan also contains an individual performance component that acts as a multiplier, which can accelerate or decelerate the target bonus percentage based upon individual performance as determined by the Chief Executive Officer and the Compensation Committee. The multiplier ranges from 0% to 140% of the executive's target bonus. The Chief Executive Officer's individual performance is reviewed by the Compensation Committee. Each individual performance of the Chief Operating Officer and the other executive officers is reviewed by the Chief Executive Officer and approved by the Compensation Committee.

Payment of bonuses (if any) is normally made after the end of the performance period during which the bonuses were earned. Bonuses normally will be paid in cash in a single lump sum, subject to payroll taxes and tax withholdings.

The Compensation Committee and the Chief Executive Officer retain the ability to modify individual executive bonuses based upon individual performance and the successful completion of business projects and other management performance objectives. In addition, the Compensation Committee makes long-term incentive grants to executive officers and employees, which are not covered under the terms of the Fiscal 2006 Executive Bonus Plan.

## **EXECUTIVE COMPENSATION**

The following table sets forth certain information concerning the annual and long-term compensation for services in all capacities to the Company for fiscal years ended September 30, 2005, 2004, and 2003 of those persons who during such fiscal year (i) served as the Company's chief executive officer, and (ii) were the four most highly-compensated officers (other than the chief executive officer) (collectively, the "Named Executive Officers"):

**Annual Compensation** 

			maur compen	5441511		
·					Long-term	
					Compensation	
				Other	Securities	
Name and	Fiscal			Annual	Underlying	All Other
Principal Position	Year	Salary	Bonus (1)	Compensation	Options	Compensation
Reuben F. Richards, Jr.	2005	\$ 399,423	\$ 225,000		300,000	==
President and Chief	2004	\$ 356,923	\$ 325,000		145,000	
Executive Officer	2003	\$ 327,307				
511 11 2 11	• • • •		<b></b>	0.05.04=(2)	45.000	
Richard A. Stall	2005	\$ 280,439	\$ 75,000	\$ 25,317 <sup>(2)</sup>	45,000	
Executive Vice President and	2004	\$ 231,615	\$ 100,000		50,000	
Chief Technology Officer	2003	\$ 203,461				
Thomas G. Werthan	2005	\$ 266,988	\$ 75,000	\$ 20,700 (3)	60,000	
Executive Vice President and	2004	\$ 218,269	\$ 125,000		80,000	
Chief Financial Officer	2003	\$ 190,392	·			
Howard W. Brodie, Esq.	2005	\$ 223,173	\$ 75,000		45,000	
Executive Vice President and	2003	\$ 225,175	\$ 125,000		*	<b></b>
			\$ 123,000	<del></del>	60,000	
Chief Legal Officer	2003	\$ 181,538	<del></del>	<del></del>	<del></del>	<del></del>
Scott T. Massie	2005	\$ 258,942	\$ 93,750		67,500	
<b>Executive Vice President and</b>	2004	\$ 197,482	\$ 80,000		40,000	
Chief Operating Officer	2003	\$ 175,000				

<sup>(1)</sup> In addition to the fiscal 2004 bonus amounts described in the March 2004 Report of the Compensation Committee, the bonuses listed above for Messrs. Richards, Stall, Werthan, and Brodie include an additional \$25,000 bonus awarded in November 2003.

<sup>(2)</sup> In November 2004, the Compensation Committee forgave a loan made in 1994 by the Company to Dr. Stall in the amount of \$16,750 to pay for warrant exercises at that time. In light of Dr. Stall's past and continued service to the Company, the Compensation Committee cancelled the loan through a bonus in the amount of \$25,317, which includes repayment of the loan and additional cash to cover taxes.

<sup>(3)</sup> In November 2004, the Compensation Committee forgave a loan made in 1994 by the Company to Mr. Werthan in the amount of \$13,450 to pay for warrant exercises at that time. In light of Mr. Werthan's past and continued service to the Company, the Compensation Committee cancelled the loan through a bonus in the amount of \$20,700, which includes repayment of the loan and additional cash to cover taxes.

## **OPTION GRANTS IN FISCAL 2005**

The following table sets forth information with respect to option grants to the Named Executive Officers during fiscal 2005:

- The number of shares of EMCORE common stock underlying options granted during fiscal 2005;
- The percentage that such options represent of all options of the same class granted to employees during fiscal 2005;
- The exercise price (equal to the fair market value of the stock on the date of grant);
- The expiration date of the grant; and
- The potential realizable value at assumed annual rates of stock price appreciation (5% and 10%) through the expiration of the option term.

	Number of Options <u>Granted</u>	% of Total Options Granted to Employees <u>In FY'05</u>	Exercise Price (\$/Share)	Expiration <u>Date</u>	Potential Realizable <u>Value @ 5%</u>	Potential Realizable Value @ 10%
Reuben F. Richards, Jr.	300,000	16.7%	\$3.42	5/18/2015	\$ 645,200	\$ 1,635,200
Thomas G. Werthan	60,000	3.3%	\$3.42	5/18/2015	\$ 129,000	\$ 327,000
Richard A. Stall	45,000	2.5%	\$3.42	5/18/2015	\$ 96,800	\$ 245,300
Howard W. Brodie, Esq.	45,000	2.5%	\$3.42	5/18/2015	\$ 96,800	\$ 245,300
Scott T. Massie	67,500	3.8%	\$3.42	5/18/2015	\$ 145,200	\$ 367,900

## AGGREGATED OPTION EXERCISES IN FISCAL 2005 <u>AND YEAR-END OPTION VALUES</u>

The following table sets forth the number of shares acquired by the Named Executive Officers upon options exercised during fiscal 2005 and the value thereof, together with the number of exercisable and unexercisable options held by the Named Executive Officers on September 30, 2005 and the aggregate gains that would have been realized had these options been exercised on September 30, 2005, even though such options had not been exercised by the Named Executive Officers.

	Shares Acquired On Exercise <sup>(1)</sup>	Value Realized	Unexercise	Number of ed Options at er 30, 2005 <sup>(2)</sup>		
Name			Exercisable	Unexercisable	Exercisable	Unexercisable
Reuben F. Richards, Jr.	58,824	\$ 255,002	331,250	408,750	\$ 126,513	\$ 1,189,538
Richard A. Stall	2,648	\$ 4,918	339,620	82,500	\$ 106,987	\$ 252,375
Thomas G. Werthan	37,824	\$ 92,858	267,546	120,000	\$ 120,847	\$ 371,400
Howard W. Brodie, Esq.	15,000	\$ 22,870	135,000	90,000		\$ 278,550
Scott T. Massie			60,000	97,500	\$ 198,400	\$ 286,950

<sup>(1)</sup> A total 114,296 options were exercised by Named Executive Officers in fiscal 2005.

<sup>(2)</sup> This represents the total number of shares subject to stock options held by each Named Executive Officer at September 30, 2005. These options were granted on various dates during the fiscal years 1995 through 2005.

<sup>(3)</sup> These amounts represent the difference between the exercise price of the stock options and the closing price of the Common Stock on September 30, 2005 for all the in-the-money options held by each Named Executive Officer. The in-the-money stock option exercise prices range from \$2.63 to \$5.10. These stock options were granted at the fair market value of the Common Stock on the grant date.

## CERTAIN RELATIONSHIPS AND RELATED TRANSACTIONS

From time to time, prior to July 2002, EMCORE has loaned money to certain of its executive officers and directors. Pursuant to due authorization from EMCORE's Board of Directors, EMCORE loaned \$3.0 million to the Chief Executive Officer in February 2001. The promissory note matures on February 22, 2006 and bears interest (compounded annually) at a rate of (a) 5.18% per annum through May 23, 2002 and (b) 4.99% from May 24, 2002 through maturity. All interest is payable at maturity. The note is partially secured by a pledge of shares of EMCORE's common stock. Accrued interest at September 30, 2005 totaled approximately \$0.8 million.

In addition, pursuant to due authorization of the Company's Board of Directors, EMCORE loaned \$82,000 to the Chief Financial Officer (CFO) of EMCORE in December 1995. The loan does not bear interest and provides for offset of the loan via bonuses payable to the CFO over a period of up to 25 years. The remaining balance relates to \$87,260 of loans from the Company to an officer (who is not a Named Executive Officer) that were made during 1997 through 2000, and are payable on demand.

During the first quarter of fiscal 2005, pursuant to due authorization of the Company's Compensation Committee, EMCORE wrote-off \$34,000 of notes receivable that were issued in 1994 to certain EMCORE employees.

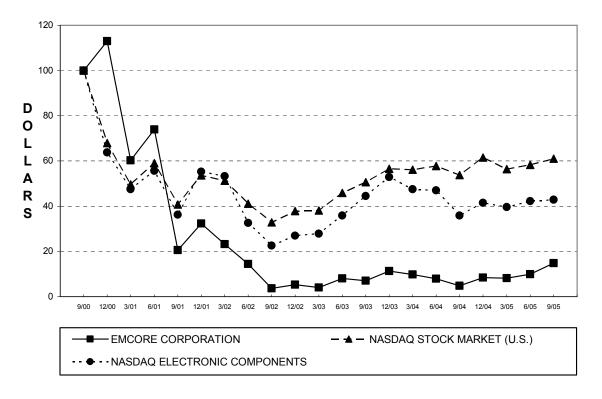
### STOCK PERFORMANCE GRAPH

The following Stock Performance Graph does not constitute soliciting material, and should not be deemed filed or incorporated by reference into any other Company filing under the Securities Act of 1933 or the Securities Exchange Act of 1934, except to the extent the Company specifically incorporates this Stock Performance Graph by reference therein.

The following graph and table compares the cumulative total shareholders' return on the Company's common stock for the five-year period from the September 30, 2000 through September 30, 2005 with the cumulative total return on the NASDAQ Stock Market Index and the NASDAQ Electronic Components Stocks Index (SIC Code 3674). The comparison assumes \$100 was invested on September 30, 2000 in the Company's common stock. The Company did not declare, nor did it pay, any dividends during the comparison period.

## COMPARISON OF 5 YEAR CUMULATIVE TOTAL RETURN\*

AMONG EMCORE CORPORATION, THE NASDAQ STOCK MARKET (U.S.) INDEX AND THE NASDAQ ELECTRONIC COMPONENTS INDEX



<sup>\* \$100</sup> invested on 9/30/00 in stock or index-including reinvestment of dividends. Fiscal year ending September 30.

# PROPOSAL II: APPOINTMENT OF INDEPENDENT REGISTERED PUBLIC ACCOUNTING FIRM

Deloitte & Touche LLP, an independent registered public accounting firm, audited the financial statements of EMCORE Corporation for the fiscal year ending September 30, 2005. The Audit Committee and the Board of Directors have selected Deloitte & Touche LLP as the Company's independent registered public accounting firm for the fiscal year ending September 30, 2006. The ratification of the appointment of Deloitte & Touche LLP will be determined by the vote of the holders of a majority of the shares present in person or represented by proxy at the Annual Meeting. If this appointment of Deloitte & Touche LLP is not ratified by shareholders, the Board of Directors will appoint another independent registered public accounting firm whose appointment for any period subsequent to the 2005 Annual Meeting of Shareholders will be subject to the approval of shareholders at that meeting.

Representatives of Deloitte & Touche LLP are expected to attend the Annual Meeting of Shareholders. They will have the opportunity to make a statement if they desire to do so, and are expected to be available to answer appropriate questions.

# FISCAL 2005 & 2004 FEES AND SERVICES

Deloitte & Touche LLP was the independent registered public accounting firm that audited EMCORE's financial statements for fiscal 2005 and 2004. In addition to performing the audit services for fiscal 2005 and 2004, the Company also retained Deloitte & Touche LLP to perform other non-audit related services during these periods.

The aggregate fees billed by Deloitte & Touche LLP in connection with audit and non-audit services rendered for fiscal 2005 and 2004 are as follows:

	<u>Fiscal 2005</u>	Fiscal 2004
Audit fees (1)	\$ 621,000	\$ 279,000
Audit-related fees (2)	28,000	156,000
Tax fees (3)	· 	59,000
All other fees (4)	17,000	15,000
Total	\$ 666,000	\$ 509,000

# **Notes**

- (1) Represents fees for professional services rendered in connection with the audit of our annual financial statements, reviews of our quarterly financial statements, and advice provided on accounting matters that arose in connection with audit services. \$237,000 of the Fiscal 2005 audit fees were for professional services rendered in connection with the audit of our internal controls over financial reporting (SOX 404 compliance).
- (2) Represents fees for professional services related to the audits of our employee benefit plan and other statutory or regulatory filings.
- (3) Represents fees for tax services provided in connection with general tax matters.
- (4) All other fees represent fees for services provided to EMCORE that are not otherwise included in the categories above.

#### REPORT OF THE AUDIT COMMITTEE

The following Report of the Audit Committee does not constitute soliciting material, and should not be deemed filed or incorporated by reference into any other Company filing under the Securities Act of 1933 or the Securities Exchange Act of 1934, except to the extent the Company specifically incorporates this Report of the Audit Committee by reference therein.

The Company has a separately-designated standing audit committee (the "Audit Committee") established in accordance with Section 3(a)(58)(A) of the Securities Exchange Act. The Audit Committee currently consists of Messrs. Scott, Gillen, and Bogomolny. Each member of the audit committee is currently an independent director within the

meaning of NASD Rule 4200(a)(15). The Board of Directors has determined that Messrs. Scott and Gillen are each audit committee financial experts. The Audit Committee met seven times in fiscal 2005. The Audit Committee performs the functions set forth in the EMCORE Corporation Audit Committee Charter, which has been adopted by the Board of Directors. The Audit Committee Charter is available on our website at www.emcore.com.

The Audit Committee has reviewed and discussed the Company's audited financial statements for fiscal 2005 with management of the Company. The Audit Committee has discussed with the Company's independent registered public accounting firm the matters required to be discussed by SAS 61. Furthermore, the Audit Committee has reviewed management's assessment of the effectiveness of the Company's internal controls over financial reporting, and has reviewed the opinion of the Company's independent registered public accounting firm regarding such assessment and the effectiveness of the Company's internal controls over financial reporting.

The Audit Committee has received the written disclosures and letter from the Company's independent registered public accounting firm required by independence Standards Board Standard No. 1, and has discussed with such accounting firm the independence of such accounting firm. Based on the foregoing review and discussions, the Audit Committee recommended to the Board of Directors that the Company's audited financial statements be included in the Company's Annual Report on Form 10-K for Fiscal 2005, which was filed on December 14, 2005.

The Audit Committee has determined that the provision of non-audit services by Deloitte & Touche LLP is compatible with maintaining the independence of Deloitte & Touche LLP. In accordance with its charter, the Audit Committee approves in advance all audit and non-audit services to be rendered by Deloitte & Touche LLP. In considering whether to approve such services, the Audit Committee will consider the following:

- Whether the services are performed principally for the Audit Committee
- The effect of the service, if any, on audit effectiveness or on the quality and timeliness of the Company's financial reporting process
- Whether the service would be performed by a specialist (e.g. technology specialist) and who also provide audit support and whether that would hinder independence
- Whether the service would be performed by audit personnel and, if so, whether it will enhance the knowledge of the Company's business
- Whether the role of those performing the service would be inconsistent with the auditor's role (e.g., a role where neutrality, impartiality and auditor skepticism are likely to be subverted)
- Whether the audit firm's personnel would be assuming a management role or creating a mutuality of interest with management
- Whether the auditors would be in effect auditing their own numbers
- Whether the project must be started and completed very quickly
- Whether the audit firm has unique expertise in the service, and
- The size of the fee(s) for the non-audit service(s)

During fiscal 2005, all professional services provided Deloitte & Touche LLP were pre-approved by the Audit Committee in accordance with this policy.

# **AUDIT COMMITTEE**

Charles Thomas Scott, Chairman Robert Bogomolny John Gillen

## RECOMMENDATION OF THE BOARD OF DIRECTORS

THE BOARD OF DIRECTORS UNANIMOUSLY RECOMMENDS A VOTE "FOR" THE RATIFICATION OF THE APPOINTMENT OF DELOITTE & TOUCHE LLP AS THE COMPANY'S INDEPENDENT REGISTERED PUBLIC ACCOUNTING FIRM UNDER PROPOSAL II.

# PROPOSAL III: TO APPROVE AN INCREASE IN THE NUMBER OF SHARES AVAILABLE UNDER EMCORE'S 2000 STOCK OPTION PLAN

#### General

On November 8, 1999, the Board of Directors adopted the EMCORE Corporation 2000 Stock Option Plan (the "2000 Plan"). The 2000 Plan became effective upon its approval by the Company's shareholders at the 2000 Annual Meeting. It was amended by a vote of the shareholders at the Company's 2001 Annual Meeting to increase the number of shares of Common Stock on which options could be granted by 3,300,000, to 4,750,000, and amended a second time by a vote of the shareholders at the Company's 2004 Annual Meeting to increase the number of shares of Common Stock on which options could be granted by 2,100,000 (for a maximum total of 6,850,000).

At the 2006 Annual Meeting, the shareholders will be requested to approve an additional increase in the number of shares of Common Stock available for issuance under the 2000 Plan. As of the date of the 2006 Annual Meeting, we expect to have options for only approximately 421,000 shares authorized and available for issuance under the 2000 Plan. Furthermore, no shares are currently available for grant under the EMCORE Corporation 1995 Incentive and Non-Statutory Stock Option Plan (as amended, the "1995 Plan"). The 1995 Plan had allowed the grant of a total of 2,744,118 shares of Common Stock (on a post-split basis) pursuant to stock options and stock appreciation rights.

Our Company's philosophy on employee compensation is to provide employees and management with equity participation linked to long-term stock price performance, while at the same time remaining sensitive to the potential impact on our other shareholders. We believe that offering broad-based equity compensation through stock options is critical to attracting and retaining the highest caliber employees. Employees with a stake in the future success of our business are motivated to achieve long-term growth and thus maximize shareholder value. Options have historically formed a significant portion of our employees' overall compensation, and almost all of our current employees have received options. The purpose of this proposal is to provide sufficient reserves of shares, based on our current business plans, to ensure the Company's ability to continue to provide new hires, employees and management with an equity stake in the Company over the next year.

The Company's three-year average "burn rate" (the average number of stock options granted during fiscal 2003-2005 compared to the total shares outstanding in each fiscal year) is roughly 6.2%. This is lower than the maximum burn rate threshold (one standard deviation above the mean burn rate of a company's peer group) announced by the Institutional Shareholder Services ("ISS") in its 2006 policy updates, which ISS reports is 7.7% for semiconductor-related companies in the Russell 3000. Furthermore, the Company's burn rates in the past two fiscal years (3.7% in fiscal 2005 and 4.0% in fiscal 2004) are significantly lower than the mean burn rate (4.8%) for semiconductor-related companies in the Russell 3000. In fiscal 2006, given continued progress towards key financial objectives and assuming that this proposal is approved by the Company's shareholders, the Board of Directors expects to award stock option grants at all levels of the Company that would total approximately 2.1 million shares, which would result in a fiscal 2006 burn rate (4.4%) that is again below the mean burn rate (4.8%) for semiconductor-related companies in the Russell 3000.

Accordingly, on October 20, 2005, the Board of Directors, acting on the recommendation of the Compensation Committee, unanimously adopted an amendment to the 2000 Plan, subject to approval by the shareholders, to increase the total number of shares of Common Stock on which options may be granted under the 2000 Plan by 2,500,000, to 9,350,000. The Board of Directors recommends approval of this amendment to the 2000 Plan to permit the issuance of this increased number of shares of Common Stock thereunder. The Board of Directors believes that this proposed increase is in the best interests of the Company and the shareholders. In the event this proposal is not approved by our shareholders, and as a consequence we are unable to continue to grant options at competitive levels, the Board of Directors believes that it will negatively affect our ability to meet our need for highly qualified personnel and our ability to manage future growth.

If this proposal is adopted, the third sentence of Section 4(a) of the 2000 Plan would be amended to read, in its entirety, as follows:

"The total number of shares of Stock that may be delivered pursuant to Options granted under the Plan is 9,350,000, plus any shares of Stock subject to a stock option granted under the Predecessor Plan which for any reason expires or is terminated or canceled without having been fully exercised by delivery of shares of Stock; *provided, however,* that the number of shares of Stock that may be delivered pursuant to Incentive Stock Options under the Plan is 9,350,000, without application of paragraph 4(d) of this Section 4."

Other key features of the 2000 Plan and significant historical option grant information are as follows:

- The 2000 Plan and the 1995 Plan were both approved by the Company's shareholders;
- The 2000 Plan is administered solely by the Compensation Committee, which is composed entirely of independent directors;
- It is the Company's policy only to grant options under the 2000 Plan that have an exercise price equal to or greater than the fair market value of our common stock at the date of grant;
- It is the Company's policy to grant options with a five-year vesting schedule for first-time grants;
- The 2000 Plan authorizes only the grant of options; and
- The 2000 Plan does not include any automatic share reserve increase provision (i.e. any "evergreen" provision).

Effective October 1, 2005, the first day of fiscal 2006, EMCORE adopted SFAS No. 123(R), *Share-Based Payment* (Revised 2004), on a modified prospective basis. As a result, EMCORE will now include stock-based compensation costs in its results of operations for the fiscal quarter ended December 31, 2005 and subsequent reporting periods.

This proposal summarizes the essential features of the 2000 Plan, as it would be amended pursuant to this proposal. You should read the amended plan for a full statement of its terms and conditions. A copy of the 2000 Plan may be obtained upon written request to our Investor Relations Department at 145 Belmont Drive, Somerset, NJ 08873.

# Description of Material Features of the 2000 Plan

The purpose of the 2000 Plan is to enable us to grant stock options to eligible officers, employees, non-employee directors and consultants at levels we believe will motivate superior performance and help us attract and retain outstanding personnel. We believe that providing our key personnel with stock option incentives will enhance our long-term performance.

The 2000 Plan became effective at the 2000 Annual Meeting. As previously amended, the 2000 Plan currently provides for the grant of options to purchase a total of up to 6,850,000 shares of Common Stock (subject to adjustment for certain changes in our capital, as described below under "Changes in Capital").

Administration. The Compensation Committee has the exclusive discretionary authority to operate, manage and administer the 2000 Plan in accordance with its terms. The Compensation Committee's decisions and actions concerning the 2000 Plan are final and conclusive. Within the limitations of the 2000 Plan and applicable laws and rules, the Compensation Committee may allocate or delegate its administrative responsibilities and powers under the 2000 Plan, and our Board of Directors is permitted to exercise all of the Compensation Committee's powers under the 2000 Plan.

In addition to its other powers under the 2000 Plan described in this summary, the Compensation Committee has the following authorities and powers under the 2000 Plan in accordance with its terms:

- to determine which eligible employees, officers, directors and/or consultants will receive options under the 2000 Plan and the number of shares of Common Stock covered by each such option;
- to establish, amend, waive and rescind rules, regulations and guidelines for carrying out the 2000 Plan;
- to establish, administer and waive terms, conditions, performance criteria, restrictions, or forfeiture provisions, or additional terms, under the 2000 Plan, or applicable to options granted under the 2000 Plan;
- to accelerate the vesting or exercisability of options granted under the 2000 Plan;
- to offer to buy out outstanding options granted under the 2000 Plan;
- to determine the form and content of the option agreements which represent options granted under the 2000 Plan;
- to interpret the 2000 Plan and option agreements;

- to correct any errors, supply any omissions and reconcile any inconsistencies in the 2000 Plan and/or any option agreements; and
- to take any actions necessary or advisable to operate and administer the 2000 Plan.

Currently, the Compensation Committee consists of Messrs. Gillen, Scott, and Bogomolny, each of whom is a director, but not an employee, of EMCORE.

Shares Subject to the 2000 Plan; Limitations on Grants of Options. If this proposal is approved by the shareholders, a total of 9,350,000 shares of Common Stock would be available for delivery upon exercise of options granted under the 2000 Plan, subject to adjustment for certain changes in our capital (described below under "Changes in Capital"). The shares of Common Stock that may be delivered under the 2000 Plan consist of either authorized and unissued shares (which will not be subject to preemptive rights) or previously issued shares that we have reacquired and hold as treasury shares. In addition, shares of Common Stock covered by options that terminate or are canceled before being exercised under the 2000 Plan or the 1995 Plan would be available for future options grants under the 2000 Plan. If any person exercises an option under the 2000 Plan or the 1995 Plan by paying the exercise price with shares of Common Stock which such person already owns, only the number of shares in excess of the shares so paid by such person will count against the total number of shares that may be delivered under the 2000 Plan. "Incentive Stock Options" (as described below under "Terms of Options—Types of Options") covering no more than a total of 9,350,000 shares of Common Stock may be granted under the 2000 Plan.

No more than 600,000 shares of Common Stock (subject to adjustment for certain changes in our capital (described below under "Changes in Capital")) may be subject to options granted under the 2000 Plan to a single recipient during a 12-month period.

**Participation.** The Compensation Committee may grant options under the 2000 Plan to our officers, employees, directors (including non-employee directors) and consultants, as well as those of our affiliates. Our affiliates, for purposes of the 2000 Plan, are generally entities in which we have, directly or indirectly, greater than 50 percent ownership interest, or which have a more than 50 percent direct or indirect ownership interest in us, or any other entity in which we have a material equity interest that the Compensation Committee designates as an affiliate for purposes of the 2000 Plan. Only employees of EMCORE and its subsidiaries (as defined in the 2000 Plan) are eligible to receive "incentive stock options" under the 2000 Plan, however.

All of our employees (currently approximately 675 in number), including all of our executive officers (5 in number, of whom 3 are also directors), are eligible to receive options under the 2000 Plan. The individuals to whom additional options will be granted under the 2000 Plan, and the amounts of such individual grants, have not been determined, but it is anticipated that, among others, all of our Named Executive Officers, will receive such additional options under the 2000 Plan. Options are granted on a discretionary basis as approved by the Compensation Committee.

# Terms of Options.

Types of Options. Additional options to be granted under the 2000 Plan will be either "incentive stock options," which are intended to receive special tax treatment under the Internal Revenue Code of 1986, as amended (the "Internal Revenue Code"), or options other than incentive stock options (referred to as "non-qualified options"), as determined by the Compensation Committee and stated in the applicable option agreement.

Option Price. The Compensation Committee determines the option exercise price of each option granted under the 2000 Plan at the time of grant. However, the per-share exercise price of an "incentive stock option" granted under the 2000 Plan must be at least equal to 100 percent of the fair market value of Common Stock (as defined in the 2000 Plan) on the date such incentive stock option is granted. On December 23, 2005, the fair market value of a share of Common Stock was \$7.63.

Payment. The option exercise price of any options granted under the 2000 Plan may be paid in any legal manner prescribed by the Compensation Committee. The method of payment includes a "cashless exercise" program if the Compensation Committee elects to establish such a program, or use of shares of Common Stock already owned for at least six months by the person exercising an option, subject in any case to whatever conditions or limitations the Compensation Committee may prescribe. Any cash proceeds that we receive upon the exercise of options granted under the 2000 Plan constitute general funds of EMCORE.

Exercise of Options. The Compensation Committee determines, as set forth in the applicable option agreements, the times or conditions upon which options granted under the 2000 Plan may be exercised, and any events that will cause such options to terminate. Each option granted under the 2000 Plan will expire on or before ten years following the date such option was granted. In general, options granted under the 2000 Plan also terminate when the recipient's service as a director, employee or consultant of EMCORE or its affiliates terminates; however, the Compensation Committee may permit an option that has not otherwise expired to be exercised after such a termination of service as to all or part of the shares covered by such option. A recipient may elect to defer until a later date delivery of shares otherwise deliverable upon exercise of such recipient's option, if permitted by the Compensation Committee.

Transferability of Options. Options granted under the 2000 Plan are, in general, only exercisable during the lifetime of the recipient by him or her. A deceased recipient's options are, however, transferable by will or the laws of descent and distribution or to a designated beneficiary of such recipient. The Compensation Committee may permit the recipient of a non-qualified option under the 2000 Plan to transfer such option during his or her lifetime, subject to such terms and conditions as the Compensation Committee may prescribe.

Changes in Capital. In order to preserve the benefits or potential benefits intended to be made available under the 2000 Plan or outstanding options, or as otherwise necessary, the Compensation Committee may, in its discretion, make appropriate adjustments in (a) the number, class and kind of shares available under the 2000 Plan, (b) the limit on the number of shares of Common Stock that can be subject to options granted to a single recipient during a 12-month period, and (c) the number, class, kind and price of shares under each outstanding option, in the event of changes in our outstanding common stock resulting from certain changes in our corporate structure or capitalization, such as the payment of a stock dividend, a stock split, a recapitalization, reorganization, merger or consolidation (whether or not EMCORE is the surviving corporation), a spin-off, liquidation or other substantial distribution of assets or the issuance of our stock for less than full consideration, or rights or convertible securities with respect to our stock.

In the event of a "change in control" of EMCORE (as defined in the 2000 Plan), all options then outstanding under the 2000 Plan will be accelerated and become immediately exercisable in full. The 2000 Plan gives the Compensation Committee discretion, in the event of such a change in control transaction, to substitute for shares of Common Stock subject to options outstanding under the 2000 Plan shares or other securities of the surviving or successor corporation, or another corporate party to the transaction, with approximately the same value, or to cash out outstanding options based upon the highest value of the consideration received for Common Stock in such transaction, or, if higher, the highest fair market value of Common Stock during the 30 business days immediately prior to the closing or expiration date of such transaction, reduced by the option exercise price of the options cashed out. The Compensation Committee may also provide that any options subject to any such acceleration, adjustment or conversion cannot be exercised after such a change in control transaction. If such a change in control transaction disqualifies an employee's incentive stock options from favorable "incentive stock option" tax treatment under the Internal Revenue Code or results in the imposition of certain additional taxes on such an employee, we may, in the Compensation Committee's discretion, make a cash payment that would leave such an employee in the same after-tax position that he or she would have been in had such disqualification not occurred, or to otherwise equalize such employee for such taxes.

Tax Withholding Obligations. Recipients who exercise their options under the 2000 Plan are required to pay, or make other satisfactory arrangements to pay, tax withholding obligations arising under applicable law with respect to such options. Such taxes must be paid in cash by a recipient, or, if the Compensation Committee permits, a recipient may elect to satisfy all or a part of such tax obligations by requesting that we withhold shares otherwise deliverable upon the exercise of his or her option and/or by tendering shares of Common Stock already owned by such recipient for at least six months. We may also, in accordance with applicable law, deduct any such taxes from amounts that are otherwise due to such a recipient.

Amendment and Termination of the 2000 Plan. Our Board of Directors may amend, alter, suspend or terminate the 2000 Plan. However, the Board of Directors will be required to obtain approval of the shareholders, if such approval is required by any applicable law (including requirements relating to incentive stock options) or rule, of any amendment of the 2000 Plan that would:

- except in the event of certain changes in our capital (as described above under "Changes in Capital"), increase the number of shares of Common Stock that may be delivered under the 2000 Plan, or that may be subject to options granted to a single recipient in a 12-month period;
- decrease the minimum option exercise price required by the 2000 Plan;
- change the class of persons eligible to receive options under the 2000 Plan; or
- extend the duration of the 2000 Plan or the exercise period of any options granted under the 2000 Plan.

Accordingly, a vote of the shareholders is required for the amendment to the 2000 Plan contemplated by this proposal.

The Compensation Committee may amend outstanding options. However, no such amendment or termination of the 2000 Plan or amendment of outstanding options may materially impair the previously accrued rights of any recipient of an option under the 2000 Plan without his or her written consent.

The 2000 Plan will terminate on February 16, 2010, unless the 2000 Plan is terminated earlier by our Board of Directors or due to delivery of all shares of Common Stock available under the 2000 Plan; however, any options outstanding when the 2000 Plan terminates will remain outstanding until such option terminates or expires.

Certain Federal Income Tax Consequences. The following is a brief summary of certain significant United States Federal income tax consequences, under the Internal Revenue Code, as in effect on the date of this summary, applicable to EMCORE and recipients of options under the 2000 Plan (who are referred to in this summary as "optionees") in connection with the grant and exercise of options under the 2000 Plan. This summary is not intended to be exhaustive, and, among other things, does not describe state, local or foreign tax consequences, or the effect of gift, estate or inheritance taxes. References to "EMCORE" and "us" in this summary of tax consequences mean EMCORE Corporation or any affiliate of EMCORE Corporation that employs an optionee, as the case may be.

The grant of stock options under the 2000 Plan will not result in taxable income to optionees or an income tax deduction for us. However, the transfer of Common Stock to optionees upon exercise of their options may or may not give rise to taxable income to the optionees and tax deductions for us, depending upon whether the options are "incentive stock options" or non-qualified options.

The exercise of a non-qualified option generally results in immediate recognition of ordinary income by the optionee and a corresponding tax deduction for us in the amount by which the fair market value of the shares of Common Stock purchased, on the date of such exercise, exceeds the aggregate option price. Any appreciation or depreciation in the fair market value of such shares after the date of such exercise will generally result in a capital gain or loss to the optionee at the time he or she disposes of such shares.

In general, the exercise of an incentive stock option is exempt from income tax (although not from the alternative minimum tax) and does not result in a tax deduction for us at any time unless the optionee disposes of the common stock purchased thereby within two years of the date such incentive stock option was granted or one year of the date of such exercise (known as a "disqualifying disposition"). If these holding period requirements under the Internal Revenue Code are satisfied, and if the optionee has been an employee of us at all times from the date of grant of the incentive stock option to the day three months before such exercise (or twelve months in the case of termination of employment due to disability), then such optionee will recognize any gain or loss upon disposition of such shares as capital gain or loss. However, if the optionee makes a disqualifying disposition of any such shares, he or she will generally be obligated to report as ordinary income for the year in which such disposition occurs the excess, with certain adjustments, of the fair market value of the shares disposed of, on the date the incentive stock option was exercised, over the option price paid for such shares. We would be entitled to a tax deduction in the same amount so reported by such optionee. Any additional gain realized by such optionee on such a disqualifying disposition of such shares would be capital gain. If the total amount realized in a disqualifying disposition is less than the exercise price of the incentive stock option, the difference would be a capital loss for the optionee.

Under Section 162(m) of the Internal Revenue Code, we may be limited as to Federal income tax deductions to the extent that total annual compensation in excess of \$1 million is paid to our Chief Executive Officer or any one of our other four highest paid executive officers who are employed by us on the last day of our taxable year. However, certain "performance-based compensation" the material terms of which are disclosed to and approved by our shareholders is not subject to this deduction limitation. We have structured the 2000 Plan with the intention that compensation resulting from options granted under the 2000 Plan will be qualified performance-based compensation and, assuming shareholder approval of the 2000 Plan, deductible without regard to the limitations otherwise imposed by Section 162(m) of the Internal Revenue Code.

Under certain circumstances, accelerated vesting or exercise of options under the 2000 Plan in connection with a "change in control" of EMCORE might be deemed an "excess parachute payment" for purposes of the golden parachute payment provisions of Section 280G of the Internal Revenue Code. To the extent it is so considered, the optionee would be subject to an excise tax equal to 20 percent of the amount of the excess parachute payment, and we would be denied a tax deduction for the excess parachute payment.

# RECOMMENDATION OF THE BOARD OF DIRECTORS

THE BOARD OF DIRECTORS UNANIMOUSLY RECOMMENDS THAT SHAREHOLDERS VOTE "FOR" THE INCREASE IN SHARES AVAILABLE UNDER THE 2000 STOCK OPTION PLAN IN ACCORDANCE WITH PROPOSAL III.

# PROPOSAL IV: TO APPROVE AN INCREASE IN THE NUMBER OF SHARES AVAILABLE UNDER EMCORE'S 2000 EMPLOYEE STOCK PURCHASE PLAN

#### General

On November 8, 1999, the Board of Directors adopted the EMCORE Corporation 2000 Employee Stock Purchase Plan (the "2000 ESPP"), which provides the Company's employees with the opportunity to acquire an ownership interest in EMCORE Corporation through the purchase of shares of the Company's common stock through payroll deductions. The option price is set at 85% of the market price for the Company's common stock on either the first or last day of the participation period, whichever is lower. Contributions are limited to 10% of an employee's compensation. The 2000 ESPP became effective upon its approval by the Company's shareholders at the 2000 Annual Meeting. In fiscal 2004, the 2000 ESPP was amended by the Board of Directors to change from a 12-month duration plan to a 6-month duration plan, with new participation periods beginning in January and July of each year.

The 2000 ESPP currently provides for a total of 1,000,000 shares of the Company's common stock for purchase by employees, subject to adjustment for certain changes in our capital (described under "Changes in Capital" below). The 2000 ESPP qualifies as an "employee stock purchase plan" under section 423 of the Internal Revenue Code of 1986, as amended (the "Internal Revenue Code"), so that our employees may enjoy certain tax advantages (*see* "Certain Federal Income Tax Consequences" below).

At the 2006 Annual Meeting, the shareholders will be requested to approve an increase in the number of shares of Common Stock available for issuance under the 2000 ESPP. As of the date of the 2006 Annual Meeting, we expect to have <u>no</u> shares authorized and available for issuance under the 2000 ESPP, and to have had to cut back Participant purchases on the December 30, 2005 exercise date because of the lack of available shares.

On October 20, 2005, the Board of Directors, acting on the recommendation of the Compensation Committee, unanimously adopted an amendment to the 2000 ESPP, subject to approval by the shareholders, to increase the total number of shares of Common Stock on which options may be granted under the 2000 ESPP by 1,000,000, to 2,000,000. The Board of Directors recommends approval of this amendment to the 2000 ESPP to permit the issuance of this increased number of shares of Common Stock thereunder. The Board of Directors believes that this proposed increase is in the best interests of the Company and the shareholders. In the event this proposal is not approved by our shareholders, and as a consequence we are unable to continue to grant options at competitive levels, the Board of Directors believes that it will negatively affect our ability to meet our need for highly qualified personnel and our ability to manage future growth.

If this proposal is adopted, the first sentence of Section 5.01(a) of the 2000 ESPP would be amended to read, in its entirety, as follows:

"The maximum number of shares of Common Stock that may be issued under the Plan shall be 2,000,000 shares."

Effective October 1, 2005, the first day of fiscal 2006, EMCORE adopted SFAS No. 123(R), *Share-Based Payment* (Revised 2004), on a modified prospective basis. As a result, EMCORE will now include stock-based compensation costs in its results of operations for the fiscal quarter ended December 31, 2005 and subsequent reporting periods.

This proposal summarizes the essential features of the 2000 ESPP, as it would be amended pursuant to this proposal. You should read the amended plan for a full statement of its terms and conditions. A copy of the 2000 ESPP may be obtained upon written request to our Investor Relations Department at 145 Belmont Drive, Somerset, NJ 08873.

# Description of Material Features of the 2000 ESPP

**Administration**. The Board of Directors selects at least three of its members to serve on a Committee that administers the 2000 ESPP. Subject to limitations of applicable laws or rules, the Board of Directors may exercise the powers of the Committee, and, if no such committee exists, the Board of Directors will perform all the functions of the Committee. All decisions and actions of the Committee will be final and conclusive. Subject to limitations of applicable laws or rules, the Committee may delegate its administrative responsibilities and powers under the 2000 ESPP.

In addition to its other powers under the 2000 ESPP described in this summary, and subject to the express provisions of the 2000 ESPP, the Committee will have discretionary authority to:

- interpret the 2000 ESPP and option agreements,
- determine eligibility to participate in the 2000 ESPP,
- adjudicate and determine all disputes arising under or in connection with the 2000 ESPP,
- impose restrictions on ownership and transferability of the shares of our common stock underlying options granted under the 2000 ESPP
- establish procedures for carrying out the 2000 ESPP, and
- make all other determinations deemed necessary or advisable for administering the 2000 ESPP.

The Compensation Committee (which consists of Messrs. Gillen, Scott, and Bogomolny, each of whom is a director, but not an employee, of EMCORE) is presently responsible for managing the 2000 ESPP.

*Eligibility*. All full-time and part-time employees of EMCORE and those of our designated subsidiaries are eligible to participate in the 2000 ESPP, except:

an employee may not be granted an option under the 2000 ESPP if:

- immediately after the grant of such option, the employee would own 5 percent or more of the vote or value of all classes of our stock or the stock of any of our subsidiaries, or
- such option would permit the employee to purchase more than \$25,000 of our stock (using the fair market value of our stock at the time the option is granted) under the 2000 ESPP (and any other employee stock purchase plan of us or our subsidiaries) per calendar year when the option is outstanding;

and the Committee may, in its discretion, exclude from participation in the 2000 ESPP employees who:

- customarily work 20 or fewer hours per week,
- customarily work 5 or fewer months per calendar year, or
- are highly compensated employees (within the meaning of Section 414(q) of the Internal Revenue Code).

Since the effective date of the 2000 ESPP (and until the Committee determines otherwise), employees who customarily work 20 or fewer hours per week, or who customarily work 5 or fewer months per calendar year, have been ineligible to participate in the 2000 ESPP.

Approximately 675 employees are currently eligible to participate in the 2000 ESPP. In December 2004 (for the period from July 1, 2004 to December 31, 2004), employees participating in the 2000 ESPP purchased 167,546 shares of the Company's common stock. In June 2005 (for the period from January 1, 2005 to June 30, 2005), employees participating in the 2000 ESPP purchased 174,169 shares of the Company's common stock.

# Terms of Options.

Options and Offering Periods. An option granted to an eligible employee under the 2000 ESPP allows the employee to use payroll deductions accumulated during successive six-month offering periods to purchase shares of our common stock at the end of each offering period. The option price of the shares is the lesser of 85 percent of our common stock's fair market value on the first day of the offering period or the last day of the offering period. Offering periods begin on the first trading date on or after January 1 and July 1, and end on the last trading date on or before June 30 and December 31 of each calendar year, while the 2000 ESPP is in effect. The Committee may change the commencement and duration of offering periods under the Purchase Plan. Our Board of Directors also may terminate a pending offering period, in which case payroll deductions that have accumulated in participants' accounts (see "Payroll Deductions" below) will be used to exercise outstanding options or returned to the appropriate participants, as determined by the Board of Directors, in its discretion.

*Participation.* Each eligible employee decides for himself or herself whether to participate or not participate in the 2000 ESPP during each offering period. An eligible employee may elect to enroll in the 2000 ESPP by filing an agreement with the Company's payroll office before the first day of the applicable offering period.

Payroll Deductions. A participant's agreement must specify the percentage, from 1 to 10 percent, to be deducted from his or her compensation (as defined in the 2000 ESPP) on each payroll date during the offering period. Payroll deductions will be credited to a bookkeeping account in the participant's name. The Company does not set aside any assets with respect to such participant accounts, and such accounts do not bear interest. A participant may decrease his or her contribution rate no more than once each offering period. The Committee may limit the number of participants who change their contribution rates during any offering period and may, subject to certain limitations in the 2000 ESPP, decrease the contribution rate of any participants. Except in the event of a change in control of EMCORE (as described under "Changes in Capital" below), participants are not permitted to make contributions to their accounts under the 2000 ESPP otherwise than through payroll deductions as described above.

ESPP, his or her option will be automatically exercised on the last day of the offering period to purchase the maximum number of full shares of our common stock that can be purchased at the applicable option price using the accumulated payroll deductions in the participant's account. The 2000 ESPP sets forth certain limitations on the number of shares that a participant may purchase in a single offering period. Any excess payroll deductions remaining in a participant's account after exercise of his or her option will be returned to the participant, without interest, and may not be used to exercise options granted under the 2000 ESPP in any subsequent offering period (except for any excess funds attributable to the inability to purchase a fractional share, which will be retained in the participant's account for a subsequent offering period or may be withdrawn by the participant).

Withdrawal/Termination of Employment. A participant may withdraw from the 2000 ESPP at any time, receiving payment of his or her accumulated payroll deductions and ceasing further payroll deductions, by providing the Company with written notice to withdraw. If a participant so terminates his or her employment, such participant will be considered to have withdrawn from the 2000 ESPP. A leave of absence in excess of 90 days without a guaranteed right to reemployment will be considered a termination of employment for purposes of the 2000 ESPP. When a participant withdraws from the 2000 ESPP, his or her unexercised options will automatically terminate, and we will return to the participant all accumulated payroll deductions in his or her account.

Transferability of Options. No one other than the participant who receives an option under the 2000 ESPP may exercise such option during such participant's lifetime. Participants are not entitled to transfer, assign or otherwise dispose of their payroll deductions or rights to exercise options or receive common stock under the 2000 ESPP, except, in the event of a participant's death, by will, the laws of descent and distribution or to the deceased participant's designated beneficiary.

**Changes in Capital.** In the event of certain changes in our outstanding common stock or capital structure, such as a stock dividend, stock split, recapitalization, reorganization, merger, consolidation, or corporate separation or division, or change in the number of shares of our capital stock effected without receipt of full consideration, the Committee may, in its discretion, make appropriate adjustments or substitutions with respect to the following to reflect equitably the effects of such changes to participants in the 2000 ESPP:

- the number, class and kind of shares available under the 2000 ESPP,
- the number, class and kind of shares covered by outstanding options,
- the maximum number of shares that a participant may purchase during an offering period,
- the option prices of outstanding options, and
- any other necessary characteristics or terms of the 2000 ESPP or the options.

If a "change in control" of EMCORE (as defined in the 2000 ESPP) occurs, the 2000 ESPP gives the Committee discretion to:

- terminate the pending offering period and permit each participant to make a one-time cash contribution equal to the amount that the Committee determines such participant would have contributed under the 2000 ESPP through payroll deductions until the otherwise scheduled end of the pending offering period and use the accumulated payroll deductions to exercise outstanding options; or
- terminate each participant's options in exchange for a cash payment equal to (a) the balance of the participant's account under the 2000 ESPP, plus (b) the highest value of the consideration received for a share of our common stock in the change in control transaction (or, if greater, the highest fair market value of a share of our common stock during the 30 consecutive trading days prior to the closing or expiration date of the change in control transaction), less the option price of the participant's option (determined as if the option were exercised on the closing or expiration date of the change in control transaction), multiplied by the number of full shares of our common stock that the participant could have purchased immediately prior to the change in control with the then outstanding balance of the participant's account under the 2000 ESPP.

Tax Withholding Obligations. If any taxes are required to be withheld when a participant exercises his or her option, or when shares are issued under the 2000 ESPP or disposed of by a participant, we may, as a condition to delivery of stock certificates under the 2000 ESPP, require that the participant remit to us the amount necessary to satisfy such taxes, or we may make other arrangements, including withholding from the participant's compensation or other amounts due to such participant, to satisfy such taxes.

Amendment and Termination of the 2000 ESPP. Our Board of Directors may terminate, discontinue, amend or suspend the 2000 ESPP at any time. However, without approval of the shareholders, the Board of Directors may not:

- increase the maximum number of shares that we may issue under the 2000 ESPP, or that a participant may purchase in any offering period (except as described under "Changes in Capital" above);
- change the class of employees eligible to receive options under the 2000 ESPP (except for the designation of any subsidiaries whose employees will be eligible to participate in the 2000 ESPP); or
- change the formula by which the option price is determined under the 2000 ESPP.

Except for an amendment or termination described under "Changes in Capital" above, or in the last sentence of the portion of this summary under "Terms of Options - Options and Offering Periods," above, no amendment or termination of the 2000 ESPP may materially adversely affect the existing rights of any participant under his or her option without such participant's consent.

Certain Federal Income Tax Consequences. The following is a brief summary of certain significant United States Federal income tax consequences under the Internal Revenue Code, as in effect on the date of this summary, applicable to EMCORE and employees in connection with participation and purchase of shares of our common stock under the 2000 ESPP. This summary is not intended to be exhaustive, and among other things, does not describe state, local or foreign tax consequences, or the effect of gift, estate or inheritance taxes. References to "EMCORE" and "us" in this summary of tax consequences mean EMCORE Corporation or any subsidiary of EMCORE Corporation that employs an employee who participates in the 2000 ESPP, as the case may be.

An employee will not recognize any taxable income upon an election to participate in the 2000 ESPP and receipt of an option to purchase stock under the 2000 ESPP. The amounts deducted from the salary of an employee who participates in the 2000 ESPP will constitute ordinary income taxable to the employee. The 2000 ESPP is intended to qualify for the favorable income tax consequences of Section 423 of the Internal Revenue Code. As such, no income tax consequences will arise for an employee when shares of our common stock are purchased by exercising such employee's option under the 2000 ESPP. The employee receives a tax basis in the shares purchased equal to his or her payroll deductions used to exercise the option.

ESPP until at least eighteen months after the grant date of the employee's option (i.e., the first day of the offering period) and one year after the date of such purchase, and if such employee remains an employee of EMCORE at all times from the grant date of such option to the day three months before such exercise, or if the employee dies while owning such shares, the employee will recognize taxable ordinary income upon disposition of such shares, or death, equal to the lesser of the excess of the fair market value of the shares when the option was granted (i.e., the first day of the offering period) over the purchase price paid for such shares or the excess of the fair market value of such shares at the time of such disposition or death over the purchase price paid for the shares. EMCORE is not entitled to a tax deduction with respect to any such disposition. Any such ordinary income recognized by an employee upon disposition of his or her shares will increase the employee's basis in such shares, for purposes of computing capital gain thereon. Any proceeds received for the shares in excess of such adjusted basis will be taxable as capital gain. If an employee sells such shares for less than the purchase price paid, he or she will recognize no such ordinary income, and such employee will have a capital loss equal to the difference between the sale price and the purchase price previously paid.

If an employee disposes of shares purchased under the 2000 ESPP before meeting the requisite holding periods described in the preceding paragraph, that employee will be required to report taxable ordinary income at the time of such disposition to the extent of the difference between the fair market value of such shares on the date of purchase and the purchase price paid. EMCORE will generally be allowed a tax deduction equal to the amount of such ordinary income so reported by such employee. The basis of an employee in such shares acquired under the 2000 ESPP will be increased by such amount reported as ordinary income by such employee upon disposition of such shares. Any proceeds received for the shares in excess of such employee's adjusted basis will be taxable as capital gain; if such adjusted basis exceeds the amount received for such shares, such excess will be a capital loss.

## RECOMMENDATION OF THE BOARD OF DIRECTORS

THE BOARD OF DIRECTORS UNANIMOUSLY RECOMMENDS THAT SHAREHOLDERS VOTE "FOR" THE INCREASE IN SHARES AVAILABLE UNDER THE 2000 EMPLOYEE STOCK PURCHASE PLAN IN ACCORDANCE WITH PROPOSAL IV.

# **GENERAL MATTERS**

# Annual Report on Form 10-K and Financial Statements

The Company's 2005 Annual Report on Form 10-K is being mailed to the Company's shareholders together with this Proxy Statement. Additional exhibits to the Form 10-K not included in this mailing will be furnished upon written request directed to the Company at 145 Belmont Drive, Somerset, NJ 08873, Attention: Investor Relations. The Company's 2005 Annual Report on Form 10-K (including exhibits thereto) and this Proxy Statement are also available on the Company's website (www.emcore.com).

# Shareholder Proposals

Shareholder proposals intended to be presented at the 2007 Annual Meeting of Shareholders, including nominations for the Company's Board of Directors, must be received by the Company no later than September 29, 2006. Proposals may be mailed to the Company, to the attention of Howard W. Brodie, Secretary, 145 Belmont Drive, Somerset, NJ 08873. Proposals must comply with all applicable SEC rules.

## Shareholder Communications with the Board

Shareholders may communicate with the Company's Board of Directors through its Secretary by writing to the following address: Board of Directors, c/o Howard W. Brodie, Secretary, EMCORE Corporation, 145 Belmont Drive, Somerset, NJ 08873. The Company's Secretary will forward all correspondence to the Board of Directors, except for junk mail, mass mailings, product complaints or inquiries, job inquiries, surveys, business solicitations or advertisements, or patently offensive or otherwise inappropriate material. The Company's Secretary may forward certain correspondence, such as product-related inquiries, elsewhere within the Company for review and possible response.

## Board Attendance at Annual Meetings

The Company strongly encourages members of the Board of Directors to attend the Company's Annual Meeting of Shareholders, and historically a majority have done so. For example, 6 of 8 directors attended the 2004 Annual Meeting, and 7 of 8 directors attended the 2005 Annual Meeting.

# Other Matters

The Board of Directors knows of no other business which will be presented at the meeting. If, however, other matters are properly presented, the persons named in the enclosed proxy will vote the shares represented thereby in accordance with their judgment on such matters.

By Order of the Board of Directors,

 $HOWARD\ W.\ BRODIE$ 

SECRETARY

### CORPORATE PROFILE

EMCORE Corporation offers a broad portfolio of compound semi-conductor-based components and subsystems for the broadband, fiber optic, satellite, and wireless communications markets. EMCORE has three operating segments: Fiber Optics, Photovoltaics, and Electronic Materials and Devices. The company's integrated solutions philosophy embodies state-of-the-art technology, material science expertise, and a shared vision of our customer's goals and objectives to be leaders in the transport of video, voice, and data over copper, hybrid fiber/coax (HFC), fiber, satellite, and wireless networks.

EMCORE's solutions include: optical components and subsystems for fiber-to-the-premise, cable television, and high speed data and telecommunications networks; solar cells, solar panels, and fiber optic ground station links for global satellite communications; and electronic materials for high bandwidth wireless communications systems, such as WiMAX and Wi-Fi Internet access and 3G mobile handsets and PDA devices.

Through its joint venture participation in GELcore, LLC, EMCORE plays a vital role in providing next-generation High-Brightness LED products and solutions to the general and specialty illumination markets.

For further information about EMCORE, visit http://www.emcore.com.



### **BOARD OF DIRECTORS**

Thomas J. Russell, Ph.D Chairman of the Board

Reuben F. Richards, Jr.
President, Chief Executive Officer, and Director
(Principal Executive Officer)

Thomas G. Werthan
Executive Vice President, Chief Financial
Officer, and Director
(Principal Accounting and Financial Officer)

Richard A. Stall, Ph.D Executive Vice President, Chief Technology Officer, and Director

Robert Louis-Dreyfus Director

Robert Bogomolny Director

Charles T. Scott Director

John Gillen Director

AUDITORS

Deloitte & Touche LLP Two Hilton Court Parsippany, NJ 07054

TRANSFER AGENT

American Stock Transfer & Trust Company 59 Maiden Lane New York, NY 10038

INVESTOR RELATIONS

TTC Group 24 John Street, 4th Floor New York, NY 10038 (212) 227-0997

STOCK LISTING

The Company's common stock is traded on the NASDAQ National Market under the symbol "EMKR"



# **EMCORE LOCATIONS**

# Headquarters

EMCORE Corporation 145 Belmont Drive Somerset, NJ 08873 (732) 271-9090



## **Additional Locations**

EMCORE Fiber Optics 1600 Eubank Boulevard, SE Albuquerque, NM 87123

EMCORE Fiber Optics Illinois Design Center 5224 Katrine Avenue Downers Grove, IL 60515

EMCORE Silicon Valley 3350 Scott Boulevard Bldg. 5, Suite #01 Santa Clara, CA 95054

Ortel, a Division of EMCORE 2015 West Chestnut Street Alhambra, CA 91803 EMCORE PA Design Center Ortel East One Ivybrook Boulevard, Suite 150 Ivyland, PA 18974

EMCORE Photovoltaics 10420 Research Road, SE Albuquerque, NM 87123

EMCORE Photovoltaics 12521 Don Julian Road City of Industry, CA 91745

EMCORE Electronic Materials & Devices 394 Elizabeth Avenue Somerset, NJ 08873